
PUNYASHLOK AHILYADEVI HOLKAR SOLAPUR UNIVERSITY, SOLAPUR



米

米

米

米

※※

米米米

※※

※

米

米




米

*

米

CURRICULUM AND ITS FRAMEWORK FOR

BACHELOR OF EDUCATION



[B.ED.]
PART-II
FROM 2024
CBCS

EDUCATION PSYCHOLOGY
AND EDUCATION EVALUATION BOS

******************* 米

OBJECTIVES

The General Objectives of the two year B. Ed. programme are:

米

- 1. To develop among student-teachers the essential competencies of a teacher in order to develop an attitude towards becoming a committed and performance oriented teacher.
- 2. To equip the student-teachers through strong psycho-social foundation and with essential knowledge, skills and attitude so as to develop them as responsible teachers of the modern world.
- 3. To create awareness about national values enshrined in the Constitution of India, core elements, duties and responsibilities of a teacher and foster human rights, and the dignity of individuals.
- 4. To create awareness among student teachers about the socioeconomic and political scenario of the society in order to understand need of inclusion of all sections of the society and importance of unity in diversity.
- 5. To develop scientific temperament, critical thinking, sense of appreciation and decision making among student teachers.
- 6. To sensitize students about emerging issues gender equality, and technology use, environment, provisions on education, rights and duties enshrined in the constitution of India.

PUNYASHLOK AHILYADEVI HOLKARSOLAPUR UNIVERSITY, SOLAPUR

Page 2

****************** 米 *************************

PUNYASHLOK AHILYADEVI HOLKARSOLAPUR UNIVERSITY, SOLAPUR **Curriculum & Its Framework for the Two Year Degree** of

Bachelor of Education (B. Ed.-PART-II) from **june 2024**

- The regular full time course of Bachelor of Education (B. Ed.) is of two years duration.
- The course has been framed so as to satisfy the essential compliances of NCTE as per Nov.-Dec. 2014 Notification. It also has added features making the course relevant to global demands, and sociocultural needs of the university and affiliated colleges.
- The university has adopted Choice Based Credit System (CBCS) and grading system along with continuous and comprehensive evaluation.
- The B. Ed. curriculum comprises three broader areas:
 - **Perspectives in Education**

米

- Curriculum and Pedagogic studies
- **Engagement** with the field

The third area Engagement with the field comprises of understanding of and task related to the self (the student teacher), the child (that is the school pupil), the school and the community and skill orientation courses. It includes internship and four courses on Enhancing Professional Capacities (EPCs).

The course curriculum is of 2400 marks, 2760 periods of work (assuming period of 50 minute), and 96 credit points divided over four semesters. The semester-wise distribution of marks, credits, internal assessment marks and university assessment marks is briefed in the following table:

业

****************** ******************* ********************

Medium of Instruction: Marathi

Candidates may write the papers in examination and practical work in Marathi and English language. The language pedagogy shall be written in the relevant language. The question papers will be set only in English & Marathi languge except Pedogogical school subject.

Sr. No.	Semester	Total Periods	Credits	Internal Assessment Marks	University Assessment Marks	Total Marks
1.	Year I, Semester I	680	23	415	160	575
2.	Year I, Semester II	610	24	310	290	600
3.	Year II,Semester III	840	25	425	200	625
4.	Year II, Semester IV	630	24	350	250	600
	Total	2760	96	1500	900	2400

Note: The periods for different practical(s) are allocated on the basis of nature of the practical. These periods are inclusive of teaching, learning and preparatory work. The semester-wise detailed framework is as follows:

米

业

****************** ************************ 米

B. Ed. TWO YEAR SEMESTER COURSE STRUCTURE

Programme Name: B.Ed. Faculty: Education Pattern: Two Year Semester pattern 01 Credit = 25 Marks, For Theory, 01 Credit = 15 periods, For EPC, 01 Credit = 30 periods For Practical, 01 Credit = 50 periods

	YEAR –	I, SEN	IEST I	ER – I		
Course	Title of course	Total	Credit	Internal	University	Total
No.		Periods		Assessment	Assessment	Marks
				Marks	Marks	
	Curricular Area	-A: Persp	ectives in	Education		
BED-	Childhood and	60	04	20	80	100
I-01	GrowingUp					
	Curricular Area	-B: Curri	iculum &]	Pedagogic Stud	lies	
BED- I-02	Language across the Curriculum (1/2)	30	02	10	40	50
BED-	Understanding Disciplines	30	02	10	40	50
I-03	and Subjects- (1/2)					
	Curricular Area	ı –C: Enga	gement wi	th the Field		
	Enhancing Prof	essional Ca	pacities (I	EPC)		
EPC 1	Understanding the Self (1/2)	60	02	50	00	50
	Task Assignmen	t and Scho	ol Interns	hip		
A-01	Enriching Teaching Skills	150	06	150	00	150
A-02	School Experience and Internship (One Week i.e. 06 Days)	100	02	50	00	50
A-03	Social Service	50	02	50	00	50
A-04	Visit to Innovative Organization	50	01	25	00	25
A-05	Physical and Health Education	100	02	50	00	50
	Semester I Total	680	23	415	160	575

*

***************** ********************

Course	Title of course	Total	Credit	Internal	University	Total
No.		Periods		Assessment	Assessment	Marks
				Marks	Marks	
	Curricular Are		_			
BED-II- 04	Learning and Teaching	60	04	20	80	100
BED-II- 05	Contemporary India and Education(Page No. 20)	60	04	20	80	100
	Curricular Are	ea –B: Cui	riculum d	& Pedagogic Stu	ıdies	
BED-II- 06	Pedagogy of a School Subject One –Part I (Marathi/ Hindi/ English/ Mathematics, Urdu, Commerce)	30	02	10	40	50
BED-II- 07	Pedagogy of a School Subject Two –Part I (General Science/ History/ Geography, Economics)	30	02	10	40	50
	Curricular Are					
	Enhancing Pro	iessionai (capacities	(EPC)		
EPC- 2	Drama and Art in Education (1/2)	60	02	50	00	50
	Task Assignme	ent and Sc	hool Inter	nship	<u> </u>	
B-01	Practice Teaching and Internship (Three Week i.e. 18 Days)	200	04	100	00	100
B-02	Lesson Planning Workshop	50	01	25	00	25
B-03	Workshop on Teaching Aids	30	01	25	00	25
B-04	Educational Tour	40	01	25	00	25
B-05	Creativity & Personality Development	30	01	25	00	25
B-06	*Viva Voce	20	02	00	50	50
	SemesterII Total	610	24	310	290	600

*

米

米

米

米

米

米

米

※

米

米

米

米

米

米

米

米

米

米

米

米

米

米

米米

	YEAR -	II, SE	MES ₁	TER – II	I	
Course No.	Title of course	Total Periods	Credit	Internal Assessment Marks	University Assessment Marks	Total Marks
	Curricular A	Area –A: Po	erspectives	in Education		
BED- III-08	Knowledge and Curriculum –Part I (1/2)	30	02	10	40	50
	Curricular Area	ı –B: Curri	culum & l	Pedagogic Stud	dies	
BED- III-09	Assessment for Learning	60	04	20	80	100
BED- III-10	Pedagogy of a School Subject One –Part I (Marathi/ Hindi/ English/ Mathematics, Urdu, Commerce)	30	02	10	40	50
BED- III-11	Pedagogy of a School Subject Two –Part I (General Science/ History/ Geography, Economics)	30	02	10	40	50
				with the Field		
		g Professio	nal Capac	ities (EPC)		
EPC - 3	Skill orientation Courses (Any One) (Each student will have to select one of skill orientation Course 1. Stress Management 2. The Art of Public Speaking 3. Psychological Testing and Assessment 4. Technology Embedded Teaching	60	04	100	00	100
C 01		signment an			00	150
C-01	School Internship (Six Week i.e. 36 Days)	330	06	150	00	150
C-02	CCM Workshop	60	01	25	00	25
C-03	Evaluation Workshop	60	01	25	00	25
C-04 C-05	Action Research Workshop Physical and Health	60	01	25 25	00	25 25
	Physical and Health Education					
C-06	Critical Understanding of ICT (1/2)	60	01	25	00	25
	Semester III Total	840	25	425	200	625

BED-IV-12 BED-IV-13	Curricular A Gender, School and Society (1/2) Knowledge and Curriculum			Assessment Marks	Assessment Marks	Tota Mark
IV-12 BED- IV-13	(1/2)	20	erspective	es in Education		
BED- IV-13		30	02	10	40	50
IV-13	Knowledge and Curriculum					
DED	Part II (1/2)	30	02	10	40	50
IV-14	Creating an Inclusive School (1/2)	30	02	10	40	50
	Curricular Area	-B: Curr	iculum &	Pedagogic Stud	dies	
BED- IV-15	Optional Course (Electives- any two of the following)					
15.1	Educational Management.	60	02	10	40	50
15.2	Value Education	60	02	10	40	50
15.3	Guidance and Counseling.	60	02	10	40	50
15.4	Educational Technology	60	02	10 10	40	50 50
15.5	Environmental Education.	60	02		40	30
				t with the Field	<u> </u>	
EPC -	Reading and Reflecting on	Froiessi 60	onai Capa 02	cities (EPC) 50	00	50
4	Texts (1/2)	00	UZ	30	00	30
		gnment a	nd School	Internship		
D-01	School Internship	100	02	50	00	50
D. 02	(One Week)	50	0.1	2.5	0.0	2.5
D-02	Models of Teaching Workshop	50	01	25	00	25
D-03	Workshop on Constructivism	50	01	25	00	25
D-04	Creativity & Personality Development	25	01	25	00	25
D-05	Seminars	25	01	25	00	25
D-06	Lesson Examination Practical Submission	100	04	100	00	100
			02	00	50	50
D-07	Viva Voce	10				
D-07	Viva Voce SemesterIV Total	10 630	24	350	250	600

*

For theory paper of 100 marks in Perspectives in Education & Curriculum and Pedagogic studies:

- 80 marks are for University Assessment means assessment in / of theory papers through university examination.
- 20 marks are for Internal Assessment of theory courses by the College i.e. Assessment in which 10 marks are for Tutorial and 10 marks are for sessional work mentioned in syllabus of respective courses.

For theory paper of 50 marks in Perspectives in Education & Curriculum and Pedagogic studies:

- 40 Marks are for University Assessment means assessment in / of theory papers through university examination.
- 10 Marks are for Internal Assessment of theory courses by the College i.e. Assessment in which 05 Marks are for Tutorial and 05 marks are for sessional work / activity/activities mentioned in syllabus of respective courses.

Eligibility for Admission:

米

米

米

R. Ed. 1: A candidate for the Degree of Bachelor of Education (B.Ed.) must be a graduate or post graduate of this University or of any other recognized University in any Faculty / subject such as Mathematics / Social Science (History, Geography, Economics, Political Science, Psychology, Philosophy, Education, Library Science) or Commerce / Management /Computer Science/ Information Technology/Medical Science/ Engineering or Humanities (all languages and literature) or Engineering or Law or Agriculture with minimum qualifying marks and condition as will be declared by the state government / affiliating body / University. In addition a candidate after graduation should have:-

Eligibility for examination: A student –teacher willing to appear for

B. Ed. Examination is supposed to have completed theory and practical as prescribed in the respective terms. He /she must have completed the following for the awardof B.Ed. degree:

- i. Kept four semesters of lectures on the theory and practice of Education in an institution / College of Education affiliated to this University for the purpose of B.Ed. degree, and
- ii. Completed a course of practical work, extending over four terms / semesters to the satisfaction of the Institution in which a candidate is studying, consisting of –
- a) Attendance at demonstration lessons and discussion on lessons inclusive of Enriching Teaching Skills -lessons, Lessons based on Models of Teaching, CCM, constructivist strategies, lessons on ICT integration etc.
- b) Observation & conduction of:
- i) Enriching Teaching Skills -lessons 10 (2 in each of the 5 skills including teach and re-teach out of the list of skills provided by the university)
- ii) Integration lessons -2

米

*

- iii) Class room lessons / Practice lessons 30
- c) Teaching practice of 10 Enriching Teaching Skills lessons and two integration lessons to be conducted in peer groups. Out of the 30 practice lessons; two lessons are to be based on Models of Teaching, four on CCM, four on constructivist strategies, 04 lessons on ICT integration. Remaining 16 general lessons be equally distributed in two pedagogic subjects. Out of these 16 general lessons, block teaching of 4+4 lessons on two pedagogic school subjects is desirable.
- d) Attendance at Tutorials under examination conditions
- e) Practical work under Engagement with the Field including the EPCs.
- f) Organization and participation in various curricular and co-curricular

****************** 米 **************************

activities spread over four semesters.

- g) Completion of the Internship Programmes spread over four semesters
- h) Appearance at practice teaching examination at the end of semester 4.
- i) Appearance and passing for viva-voce at the end of semester 2 & 4.
- j) Maintaining diary of day to day records of activities and participation along with observation of lesson/ micro lessons/ practice lessons/ demonstration lessons/ lessons conducted by school teachers etc.
- k) Minimum attendance of 80% for theory periods / lectures and 90% for practical work/ internship/ community related activities is essential.

R.Ed.2:

米米

*

The examination for the degree of B.Ed. will be conducted twice in a year & semester wise / at the end of semesters or as will be declared by the university / college / institution.

The examination for the degree of B.Ed. will be of 2400 marks on the three curricular areas.

Area A: Perspectives in Education

Part-I: University Assessment:

University examination of theory Course under Perspectives in Educationis of 400 marks in four semesters

Part-II: Internal Assessment:

Internal Assessment / Sessional work of theory papers - spread of all four semesters including tutorials and course related practical work- 100 marks.

Area B: Curriculum & Pedagogic Studies

Part-I: University Assessment:

University examination of theory Course under Curriculum & PedagogicStudies- of 400 marks in four semesters

Part-II: Internal Assessment:

Internal Assessment / Sessional work of theory papers - spread of all four semesters including tutorials and course related practical work- 100 marks.

Area C: Engagement with the field:

米

米

*

Part I: Enhancing Professional Capacities (EPC)

Internal Assessment of EPC – Spread over all four semesters. Total **250**marks- = 150 marks for 3 –EPC and 100 marks for skill orientation courses

Part II: School Internship

Internal Assessment of Internship - Spread over all four semesters. Total 400 marks.

School Internship (including Practice Teaching) 450 marks distributed over four semesters as follows:

Semester I	School Internship	50 marks
Semester II	School Internship	100 marks
Semester III	School Internship	150 marks
Semester IV	School Internship	50 marks

Total = 350 marks

米

The distribution of marks for different types of practice lessons / lessons and internship activities is given in the following table:

Internship (200marks) + Practice Lesson (150 marks) = 350 marks

Semester	Marks		Marks	Credit
	Internship	Practice Lesson (No. of lessons)		
I	50		50	2
II	60	40 (8)	100	4
Ш	70	80(16)	150	6
IV	20	30(06)	50	2
Total	200	150(30)	350	14

*********** ***

PART III: TASKS AND ASSIGNMENTS:

In task and assignments, there are following components:

SR.NO.	TASKS AND ASSIGNMENTS	MARKS
	SEM-I	
1	Enriching teaching skills	150
2	Social service	50
3	Visit to Innovative Organization	25
4	Physical and Health Education	50
	SEM-II	
5	Lesson Planning workshop	25
6	workshop on Teaching aids	25
7	Educational Tour	25
8	Creativity & Personality Development	25
	SEM- III	
9	Content Cum- Methodology (CCM) Workshop	25
10	Evaluation Workshop	25
11	Action Research workshop	25
12	Physical and Health Education	25
13	Critical Understanding of ICT	25
	SEM IV	
1	Models of Teaching Workshop	25
2	Workshop on Constructivism	25
3	Creativity & Personality Development	25
4	Seminars	25
	TOTAL	600

Part-IV: Viva voce (on curricular Area C):

Viva voce will be conducted at the end of semester II and semester IV. It will be of 50 marks each for semester II and semester IV before or after theory exam as per need. These marks willbe considered in external examination / university marks for award of final letter grade for B. Ed.

Degree.

*

****************** 米 米

Part V: Practice Lesson Examination:

Practice Lesson Examination organized by the university at the end of Semester IV. There will be two practice lessons- one for each pedagogic subject each of 50 marks, total 100 marks. These marks will be considered in internal examination / internal marks and will be converted into grades.

R.Ed. 4: Award of B. Ed. degree

*

A candidate willing to appear for the Examination in Area A, area B, area C must apply to the Register through the Head of the Institution in which he / shehas received training. The examination under various internal assessment work and practicum will be conducted by the Teacher Education Institute (TEI) in respective semesters only and the marks under the three areas will be conveyed to the Solapur University within due / stipulated time for respective semesters. The examination for all theory courses (Area A& B) will be conducted by the university in each semester. The B. Ed. course being of two year duration, two additional chances in the next two semesters (one year) will be given to the candidates who fail at the end of fourth semester.

The total marks under Area A and B for theory and university assessment are out of marks 1000. Along with these 1000 marks, the marks out of 100 in two vivavoces will also be considered for the award of final Letter Grade for B. Ed. degree. Engagement with field totally carries 1400 marks. These are internal marks. The total marks under Area C (Engagement with the field) will be converted to grades separately and will appear in the final mark statement in the form of 'Total Marks under 'Engagement with the field' and the respective grade of it.

The B. Ed. degree will be awarded to those students who pass in all areas, all parts in areas, as well as in all papers separately in the respective semesters.

For passing, in University assessment theory papers 16 marks out of 40 marks and 32 marks out of 80 marks are essential in each theory papers separately and also along with aggregate 50% or more marks are essentialunder each part / area/course separately.

米

米

(I) Award of Grade: CREDIT AND GRADING SYSTEM

- (a) A student he/she shall be assigned a grade based on his/her combined performance in all components of evaluation scheme of a course as per the structure. The grade indicates an assessment of the student's performance and shall be associated with equivalent number called a grade point.
- (b) The academic performance of a student shall be graded on a ten point scale. The letter grades, the guidelines for conversion of Perspectives in Education & Pedagogic Studies marks to letter grades and their equivalent grade points shall be as shown in Table.
- (c) The letter grades, the guidelines for conversion of Engagement with the Field marks of semester I, II, III and IV to letter grades shall be as shown in Table.
- (d) The letter grades, the guidelines for conversion of Internal Assessment marks of semester IV marks to letter grades shall be as shown in Table.
- (e) The letter grades, the guidelines for conversion of Internal Assessment marks of all four semesters' marks to letter grades shall be as shown in Table.
- (f) A student shall pass the course if he/she gets any grade in the range from "O" to "C".
- (g) The student has to secure a minimum 4.0 Grade Points (Grade C) in each core course. A student who secures less than 4.0 points will be declared Failed in that head of passing.

• Calculation of Performance Indices:

*

Semester Grade Point Average (SGPA) represents the performance of a student in a semester for which it shall be computed while Cumulative Grade Point Average (CGPA) represents the performance of a student cumulated over all semesters up to and including the semester for which it is computed. Both performance indices shall be on a scale of 10.

- Conversion of Perspectives in Education & Pedagogic Studies courses (Area A and B) marks into Grades: (100 Marks Courses)
 - 10- Point scale for courses having passing criterion of 50%

Table

Sr. No.	Range of Marks	Grade	Grade Point
1	80-100	O: Outstanding/Excellent	10
2	75-79	A+: Very Good	09
3	70-74	A: Good	08
4	65-69	B+: Above Average	07
5	60-64	B: Average	06
6	55-59	C+: Satisfactory	05
7	50-54	C: Pass	04
8	00-49	F: Fail	00

- ****************** **** *************
 - Conversion of Perspectives in Education & Pedagogic Studies courses (Area A and B) marks into Grades: (50 Marks Courses)
 - 10- Point scale for courses having passing criterion of 50%

Table

Sr. No.	Range of Marks	Grade	Grade Point
1	43-50	O: Outstanding/Excellent	10
2	40-42	A+: Very Good	09
3	37-39	A: Good	08
4	34-36	B+: Above Average	07
5	31-33	B: Average	06
6	28-30	C+: Satisfactory	05
7	25-27	C: Pass	04
8	00-24	F: Fail	00

Conversion of Internal Assessment marks into Grades: (Area C) (375 Marks) (EPC and Engagement with the Field Courses for Semester I) Table-

Sr. No.	Range of Marks	Grade
1	338-375	О
2	319-337	A+
3	300-318	A
4	282-299	B+
5	263-281	В
6	226-262	C+
7	188-225	С
8	00-187	F

F means fail in EPC and Engagement with the Field Courses

*

****************** ************** *******************

Conversion of Internal Assessment marks into Grades: (Area C) (250 Marks) (EPC and Engagement with the Field Courses for Semester II)

Sr. No.	Range of Marks	Grade
1	225-250	О
2	213-224	A+
3	200-212	A
4	188-199	B+
5	175-187	В
6	150-174	C+
7	125-149	С
8	000-124	F

Conversion of Internal Assessment marks into Grades: (Area C) (375 Marks) (EPC and Engagement with the Field Courses for Semester III) Table-

Sr. No.	Range of Marks	Grade
1	338-375	О
2	319-337	A+
3	300-318	A
4	282-299	B+
5	263-281	В
6	226-262	C+
7	188-225	С
8	00-187	F

米

****************** ************************ ***********************

Conversion of Internal Assessment marks into Grades: (Area C) (300 Marks) (EPC and Engagement with the Field Courses for Semester IV)

Sr. No.	Range of Marks	Grade
1	270-300	О
2	255-269	A+
3	240-254	A
4	225-239	B+
5	210-224	В
6	180-209	C+
7	150- 179	С
8	00-149	F

Conversion of Internal Assessment marks into Grades: (1300) (EPC and Engagement with the Field Courses for All Semesters) Table-

Sr. No.	Range of Marks	Grade
1	1170-1300	0
2	1105-1169	A+
3	1040-1104	A
4	975-1039	B+
5	910-974	В
6	780-909	C+
7	650-779	С
8	00-649	F

米

业

****************** 米 *******************

Calculation of Grade Point Average (GPA) for Area A & B

- **Semester Grade Point Average (SGPA):**
 - (a) The performance of a student in a semester shall be indicated by a number called SGPA.
 - (b) SGPA shall be the weighted average of the grade points obtained in all the core courses registered by the student during the semester.
- 1. Grade Point Average at the end of Semester (SGPA):

(\sum Ci means total number of credits offered by the student during a semester)

- 2. Cumulative Grade Point Average (CGPA):
 - (a) An up-to-date assessment of the overall performance of a student for the core courses from the first semester onwards till completion of the program shall be obtained by calculating a number called CGPA.
 - (b) CGPA shall be the weighted average of the grade points obtained in all the courses registered by a student since the beginning of the first semester of the program.

$$CGPA = \frac{(G1 \times C1) + (G2 \times C2) + \dots}{\sum Ci}$$

- (\sum Ci means total number of credits offered by the student for the B.Ed. Course)
- C1 means credits allocated for paper I, C2 means credits allocated for paper II
- G1 means Grade Point scored in paper I, G2 means Grade Point scored in paper II
- Conversion of average grade points into grades:

The student's performance of course will be evaluated by assigning a letter grade onseven points scale as given below:

(P.T.O.)

米

米

米

• Letter Grade of the candidate based on CGPA in 10- Point:

Table-

SGPA/CGPA	Letter Grade
9.5-10	О
8.5-9.4	A+
7.5-8.4	A
6.5-7.4	B+
5.5-6.4	В
4.5-5.4	C+
4.0-4.5	С
00-3.9	F

******************* 米 米 B. Ed. Second Year: Semester III ****************** ******************* **Curricular Area A - Perspectives in Education** Course BED-III-08: Knowledge and curriculum Part-I (1/2) Credits: 02 Periods: 30 Maximum Marks: 50 Internal Assessment Marks: 10 University Assessment Marks: 40 Objectives of the course: Student- Teachers will be able to, 1) Understand the Epistemological concept of knowledge, structure, sources of knowledge 2) Understanding the Scientific methods & its characteristics 3) Understand the Meaning, Concept, emerging knowledge base in education. 4) Understand the different ways of knowing process, Construction of knowledge. 5) Understand the different aspect of knowledge 6) Understand the Concept and need of Curriculum Framework. 7) Understand the Site of Curriculum Engagement. **Unit-I: Epistemological and Social Basis of Education** a) Concept of knowledge, structure of knowledge b) Types of knowledge-Implicit, explicit, Tacit c) Ways of acquiring knowledge d) Scientific method & its characteristics **Unit-II: Evolving Knowledge Base in Education** a) Emergence of knowledge base in education. b) Knowing Process: Different ways of knowing process, Construction of knowledge c) Role of knower in knowledge transmission & Constructions. d) Aspects of Knowledge: Different aspect of knowledge & Relationship such as, Local & Universal, Concrete & Abstract, Theoretical & Practical, contextual & Textual, School & Out of School Unit – III: Curriculum Framework a) Concept and need of Curriculum Framework b) Differentiating Curriculum Framework, Curriculum and syllabus, significance in school educations. c) Aspects of Curriculum as reflected in NEP 2020. d) Silent features and implications of NCF-2005 and NCFTE-2014. **Unit- IV: The Site of Curriculum Engagement** PUNYASHLOK AHILYADEVI HOLKARSOLAPUR UNIVERSITY, SOLAPUR ******************

****************** 米 米 ****************** a) Curriculum Preparation: Factors in the curriculum, Role of nation, State, Teachers ************* and students in preparation the curriculum Curriculum Development: Subject centered,Learner b) Approaches to centered, Community centered ,organising fundamental concept, selection and organisation of learning situations. c) Models of curriculam development: Tyler and Tyler model, Hilda Taba model d) The ways of assessing the curriculum Sessional work: (Total 10 Marks) • The student will have to write 3 tutorials Broad questions in Notebook and assessed by Teacher Educator. Out of these three prepared tutorial questions one should write in Exam situation. (5 Marks) • The students may undertake any one of the following activities and present the report (05 Marks) 1. Write project on sources of knowledge related to any school subject. 2. Compare the curriculum framework NCF2005 and NEP 1986 and write report on 3. Preparation for teaching a topic of any school subject with the help of text book, reference book. 4. Study of Impact of Curriculum Engagement on Education-Interview of the Teacher/Expers in Education Field. References: (The references are suggestive. Teachers are advocated to identify, use such other and online resources.) 1) Alaxander, W. M., & Saylor, J. G. (1966). Curriculum Planning for modern schools. New York: Holt, Rinhart and Winston Inc. 2) Candra, A. (1977). Curriculum Development and Evaluation in education. New Delhi: Sterling Publishers. 3) Darji, D. R., &Lulla, B. P. (1967). Curriculum development in secondary schools of Baroda. Baroda: Sadhana Press. 4) Erickson, H.L.(2007) concept based curriculum and instruction for the thinking classroom California; corwin press 5) Erickson, H.L.(2007) concept based curriculum and instruction for the thinking classroom California; corwin press

[Type text] ******************* ************ B. Ed. Second Year, Semester III **Course BED-III-09: Assessment for Learning** Credits: 04 Periods: 60 Maximum Marks: 100 Internal Assessment Marks: 20 University Assessment Marks: 80 **Objectives:** On completion of this course the student -teachers will be able to: 1. Understand the nature of assessment and evaluation and their role in teachinglearning process. 2. Understand the perspectives of different schools of learning on learning assessment. 3. Realize the need for school based and authentic assessment. 4. Examine the contextual roles of different forms of assessment in schools. 5. Understand the different dimensions of learning and the related assessment procedures, tools and techniques. 6. Develop assessment tasks and tools to assess learners performance 7. Analyze, manage, and interpret assessment data. 8. Analyze the reporting procedures of learners" performance in schools. 9. Develop indicators to assess learner's performance on different types of tasks.

10.Examine the issues and concerns of assessment and evaluation practices in school.

11.Understand the policy perspectives on examinations and evaluation and their

12.Trace the technology based assessment practices and other trends at the

implementation practices.

a. Concept of Measurement

c. Types of Assessment

Unit II - Assessment of Learning

米

UNIT I: Perspective of assessment and evaluation

b. Concept of Assessment and Evaluation.

d. Principles of Assessment and Evaluation.

PUNYASHLOK AHILYADEVI HOLKARSOLAPUR UNIVERSITY, SOLAPUR

Assessment of cognitive learning.

international level.

Page 23

Γype te	
※※	****************
	b) Assessment of affective learning.
	c) Assessment of performance
	d) Use of different tools for assessment – Project, Portfolio assessment.
	Unit III -Planning, Construction, Implementation and Reporting of Assessment
	a) Objectives and need of Assessment
	b) Importance of Grading and Scoreing
	c) Implementation of assessment – Measures of Central Tendency (Mean,
	Median, Mode) and Measures of Variability and Types of Graphs.
	d) Concept and Need of Continuous and Comprehensive Evaluation
	Unit IV - Issues, Concerns and Trends in Assessment and Evaluation
	a) Existing practices - Constructivist approach of evaluation.
	b) Issues and problems of choise based credit system.
	c) Impact of entrance test.
	d) Trends in exam - Online examination, open book examination.
	Sessional work: (Total 20 Marks)
	• The student will have to write 3 tutorials Broad questions in Notebook and assessed by
	Teacher Educator. Out of these three prepared tutorial questions one should write in
	Exam situation. (10 Marks)
	• The students will undertake any two of the following practical and present the repor
	(10 Marks
	1. Data processing and interpretation of an achievement test (School subjects -
	according to method).
	2. Preparation of assessment tool for - Upper primary, secondary or higher
	secondary level according to methods.
	3. School visits followed by evaluation practices (CCE, Open Book examination
	Online) in schools (Interview of class teacher).
	4. Preparation of test paper on examination policy - Upper primary, secondary or
	higher secondary school.
	5. Graphical Presentation of Data of One Class related any Subject.

- b) Assessment of affective learning.
- c) Assessment of performance
- d) Use of different tools for assessment – Project, Portfolio assessment.

Unit III -Planning, Construction, Implementation and Reporting of Assessment

- a) Objectives and need of Assessment
- b) Importance of Grading and Scoreing
- Implementation of assessment Measures of Central Tendency (Mean, c) Median, Mode) and Measures of Variability and Types of Graphs.
- d) Concept and Need of Continuous and Comprehensive Evaluation

Unit IV -**Issues, Concerns and Trends in Assessment and Evaluation**

- Existing practices Constructivist approach of evaluation. a)
- Issues and problems of choise based credit system. b)
- Impact of entrance test. c)
- d) Trends in exam - Online examination, open book examination.

Sessional work: (Total 20 Marks)

- The student will have to write 3 tutorials Broad questions in Notebook and assessed by Teacher Educator. Out of these three prepared tutorial questions one should write in Exam situation. (10 Marks)
 - The students will undertake any two of the following practical and present the report

- 1. Data processing and interpretation of an achievement test (School subjects according to method).
- 2. Preparation of assessment tool for - Upper primary, secondary or higher secondary level according to methods.
- 3. School visits followed by evaluation practices (CCE, Open Book examination, Online) in schools (Interview of class teacher).
- 4. Preparation of test paper on examination policy - Upper primary, secondary or higher secondary school.
- 5. Graphical Presentation of Data of One Class related any Subject.
- 6. Individual and Group Projects on Preparation of Question Paper for Use as Formative and Summative Assesment tool.

****************** 米 米 Developing the Portfolio of Student. ************ **REFERENCES:-**1. Bloom, B., Englehart M D, Furst E J, Hill W Hand Khrathwohl, D R (1956, 1964) Taxonomy of Educational Objective Handbook 1, Cognitive Domain, Handbook 2, Affective Domain, Longman London 2. Bransford, J., Brown, A.L., & Cocking, R.R. (Eds.). (2000). How people learn: Brain, mind, experience, and school. Washington, DC: NationalAcademy Press. 3. Buch, M Band Santharam M R (1972) Communication in Classroom, CASE, Faculty of Ed. & Psy. M 5 Univ. Baroda Burke, K. (2005). How to assess authentic learning (4th Ed.). Thousand Oaks, CA: 4. Corwin. Burke, K., Fogarty, R., &Belgrad, S (2002). The portfolio connection: Student 5. work linked to standards (2nd Ed.) Thousand Oaks, CA: Corwin. Carr, J.F., & Harris, D.E. (2001). Succeeding with standards: Linking curriculum, 6. assessment, and action planning. Alexandria, VA: Association for Supervision and Curriculum Development. 7. Danielson, C. (2002). Enhancing student achievement: A framework for school improvement. Alexandria, VA: Association for Supervision and Curriculum Development. Gentile, J.R. & Lalley, J.P. (2003). Standards and mastery learning: Aligning teaching and assessment so all children can learn. Thousand Oaks, CA: Corwin. मराठी संदर्भ ग्रंथ फाटक, माणिक (१९९९). शिक्षणातील परीक्षण आणि मापन, नृतन प्रकाशन, पुणे. 8. कदम, चा. प. व चौधरी, बा.आ. (१९९२). शैक्षणिक मुल्यमापन, पुणे. ₹. बर्वे, मिनाक्षी व कुंडले, सुरेखा. (२००८). शैक्षणिक मुल्यमापन व संख्याशास्त्र. नित्य नृतन प्रकाशन, पुणे ₹. उपासनी, ना.के.;जोशी, व. द. , वझे, ना.अ. (१९६६). शैक्षणिक मृल्यमापन तंत्र आणि मंत्र. नवमहाराष्ट्र 8. प्रकाशन, पुणे. बापट, भा.गो. (१९९२). मुल्यमापन व संख्याशास्त्र. विनस प्रकाशन, पुणे. 4. ξ. हकीम, प्रभाकर.(२००८). शैक्षणिक मूल्यमापन व संख्याशास्त्र. नित्य नृतन प्रकाशन, पुणे.

***************** 米 ****************** 米 दांडेकर, वा.ना. (१९९९). शैक्षणिक मूल्यमापन व संख्याशास्त्र. श्रीविद्या प्रकाशन, पुणे. 9. 米 बर्वे, मिनाक्षी (२०१०). शैक्षणिक मूल्यमापन व मूल्यनिर्धारण. नित्य नूतन प्रकाशन, पुणे. ८. ***************** बाम, राजश्री व कोल्हटकर, शीला.(२०१३). संपादक मैत्री ज्ञानसंरचनावादाशी. निराली प्रकाशन, पुणे. भंगाळे, शैलजा व धांडे,पिंगळा. मूल्यनिर्धारण आणि मूल्यमापन. प्रशांत पब्लिकेशन. धामणे, विजय. शैक्षणिक मूल्यमापन.ईन्साईट पब्लिकेशन, नाशिक. ११. PUNYASHLOK AHILYADEVI HOLKARSOLAPUR UNIVERSITY, SOLAPUR Page 26 ******************

****************** 米 米 米 米 B. Ed. Second Year: Semester III 米 米 CURRICULAR AREA B: PEDAGOGY COURSES 米 米 *************** ****** Course BED-III-10: Pedagogy of Marathi (Part-II) Credits: 02 Periods: 30 **Maximum Marks: 50 Internal Assessment Marks: 10 University Assessment Marks: 40** उद्दिष्टे १. प्रशिक्षणार्थीमध्ये मातृभाषा अध्यापनाच्या नियोजनाची क्षमता विकसित करणे. २. मातृभाषेच्या अध्यापनात मूल्यमापन तंत्राचा यथोचित वापर करण्यास मदत करणे. 米 ३. मूल्यमापन पध्दती व प्रकार समजण्यास मदत करणे. 米 ४. मातृभाषा अभ्यासक्रम, पाठयक्रम, पाठयपुस्तक व आशय यांचा परस्पर संबंध समजण्यास मदत करणे. 米 ५. मराठी भाषा पाठयपुस्तकाचे विविध प्रकारे आशय विश्लेषण करण्यास मदतकरणे. ६. मातुभाषा अध्यापनाची यथोचित साधने व अध्ययन अनुभूती समजण्यास मदत करणे. ७. मातृभाषा वाङ्ःमय मंडळाची रचना व कार्य समजण्यास मदत करणे. ********** घटक: १ अध्यापनाचे नियोजन अ. वार्षिक नियोजन व. घटक नियोजन क. दैनंदिन सराव पाठ नियोजन ड ज्ञानरचनावाद: संकल्पना, उद्दिष्टे,पाठ पायऱ्या अणि मराठी अध्यापन 米 米 घटक : २ अध्यापनाचे मूल्यमापन 米 米 अ. मूल्यमापन संकल्पना – साकारिक व आकारिक मूल्यमापन 米 व. परीक्षांचे प्रकार, परीक्षांमधील नवविचार प्रवाह -ऑनलाईन ,ओपन/ खुले बुक चाचणी *** क. चाचण्यांचे प्रकार संपादणूक चाचणी, घटकचाचणी, कृतीपत्रिका PUNYASHLOK AHILYADEVI HOLKARSOLAPUR UNIVERSITY, SOLAPUR Page 27

米

米

米

米

米

米

*

*

米米

米

米

米

米

米

米

米

米

米

米

米

米

米

米

米米

ड. नैदानिक कसोटी, उपचारात्मक अध्यापन, भाषिक कोशल्य श्रवण, भाषण, वाचन, लेखन, क्षमता, त्रुटी

घटक : ३ अभ्यासक्रम, पाठवक्रम, पाठ्यपुस्तक व आशय

- अ. मराठी संरचनाः स्वरूप व फायदे
- ब. अभ्यासक्रमाचा अर्थ स्वरूप व मूलतत्त्वे
- क. अभ्यासक्रम व पाठचक्रम यातील फरक व चांगल्या पाठ्यपुस्तकाचे निकष
- ड. आशय-संकल्पना व स्वरूप, आशय विश्लेषण

घटक : ४ मातृभाषेच्या विविध अंगांचे अध्यापनवअध्ययन अनुभूती

- अ) अध्ययन अनुभव : प्रत्यक्ष, अप्रत्यक्ष ,शाब्दिक ,अशाब्दिक
- ब) अभ्यासनुवती उपक्रम : १. लेखन २. वाचन ३. गायन ४. शब्दाशी खेळूया ५. वक्तृत्र ६. भाषिक खेळ, प्रश्न मंजुषा, शब्दकोडी, भेंड्या ७. बाडू मय मंडळ ९. वर्गवाचनालय १०. संदर्भ ग्रंथाचा उपयोग ११. नियतकालिक १२., बातम्या लेखन १३ . जाहिरात लेखन
- क) व्याकरणः अध्यापन शास्त्रीय तोंडओळख शब्दांच्या जातो, समास,विभक्ती,वृत्ते.
- ड) लेखनः पत्रलेखन, निबंध लेखन, सारांश, कल्पनाविस्तार, वृत्तांतलेखन,कृती संशोधन आराखडा .

सत्रकार्य (गुण: १०)

वर्गनिबंधासाठी दिलेलेतीन प्रश्न शिक्षक प्रशिक्षकाकडून तपासून घ्यावेत, त्यापैकी कोणत्याही एक प्रश्न वर्गनिबंधासाठी परीक्षेच्या वातावरणात लिहून घ्यावा. (५ गुण)

खालीलपैकी कोणत्याही एका प्रात्यक्षिक कार्याचा अहवाल सादर करणे. (५ गुण)

- १. माध्यमिक स्तरावरील एका पाठ्यपुस्तकाचे चिकित्सक परीक्षण करा.
- २. मराठी भाषा अभिरूची संवर्धनासाठी उपक्रमांचे आयोजन करून कृतीत तयार करणे,
- ३. मराठी अध्यापनातील समस्या सोडविण्यासाठी कृती संशोधन आराखडा तयार करणे.
- ४. आय. सी. टी. च्या सहाव्याने एका सराव पाठचे अध्यापन करून त्याचा अहवाल तयार करणे,

米

米

米

米

米

米

米

米

米

米

米

米

米

米

米 米

米

*

米 米

米

米

米

米

米

米

米

米

米

· · · · · · ·

米

米

米

米

米

米

米

米

米

米

米

****************** 米 米

- ५. भाषा प्रयोगशाळेत एक प्रात्यक्षिक राबवून अहवाल तयार करणे.
- ६. ज्ञानरचनावादावर आधारित एक सराव पाठ टाचण तयार करून त्याचा अहवाल तयार करणे,
- ७. कोणत्याही एका इयत्तेसाठी नेदानिक चाचणीचा वापर करून त्यावर आधारित उपचारात्मक कार्यक्रमाचा अव करून अहवाल तयार करणे, ******

संदर्भग्रंथ:

- १. अकोलकर ग. वि., पाटणकर बा. वि. (१९७०) मराठी अध्यापन, व्हीनस प्रकाशन, पुणे.
- २. बामणे विष्णु, बामणे लता, आशययुक्त अध्यापन पध्दती, नित्यनूतन प्रकाशन, पुणे.
- ३. चामणे लता, (२०१४), आशययुक्त अध्यापन पध्दती, फड़के प्रकाशन, कोल्हापूर
- ५. करंदीकर सुरेश व मंगरूळकर मीना, (२०००) मराठी अध्यापन, फडके प्रकाशन, कोल्हापूर
- ६. कुंडले म. वा. (१९८०), मराठी अध्यापन, पुणे
- ७. पाटणकर वा, वि., लिला पाटील, (१९७०), मराठी अध्यापन, व्हॉनस प्रकाशन, पुणे.
- ८. गवस राजन, (१९९५), मराठीचे आशययुक्त अध्यापन, पुणे.
- ९. पाटील लीला, (१९९८), मातृभाषेचे अध्यापन व मुल्यमापन, व्हीनस प्रकाशन, पुणे
- १०. आहेर मोना, (२००८), मातृभाषा मराठीचे आशययुक्त अध्यापन, नित्यनूतन प्रकाशन, पुणे
- ११. मुडेगांवकरगणेश, (२०१३), मूल्यमापनातीलनयविचार प्रवाह, इनसाईट पब्लिकेशन, नाशिक
- १२. बंडगर विलास, (२०१३), आशययुक्त अध्यापनपध्दती, प्रारूप पब्लिकेशन, कोल्हापूर
- १३. बामणे लता, किडगांवकर विठ्ठल, (२०१७), भाषा अध्यापन शास्त्र, सुचिचार प्रकाशन, पुणे

Websites:

- 8. Teacher.net.//lessonplan/subject/language
- 9. www.mymarathi.com
- 10. http://www.teachersvision.com/teaching
- 11. www.csun.edu
- 12. other related webliography of language teaching

米

米

米

米

米

米

******************* 米 米 B. Ed. Second Year: Semester III 米 米 米 **CURRICULAR AREA B: PEDAGOGY COURSES** 米 米 Course BED-III-10: Pedagogy of Hindi (Part-II) 米 米 米 米 Credits: 02 Periods: 30 **Maximum Marks: 50** 米 米 **Internal Assessment Marks: 10 University Assessment Marks: 40** 米 **** **** उद्देश्य: छात्रअध्यापको को / में.... १. भावी शिक्षकों में भाषा सौदर्य के विकास में सहायता करना। 米 米 २. हिंदी अध्यापन का नियोजन तथा मूल्यांकन करने में सक्षम बनाना | 米 **** ३. हिंदी भाषा की संरचना समझ लेने में मदद करना। 米 ४. भावी शिक्षकों को हिंदी अध्यापन में सहायक सामग्री एवं भाषिक प्रवाह समझाने में 米 मदद करना। ***** 米 ५. हिंदी भाषा शिक्षक में विशेष गुणों का विकास करना। 米 ६. हिंदी भाषा शिक्षक को निदानात्मक एवं उपचारात्मक शिक्षा का विकास करना। 米 ***** १] प्रथम इकाई:- हिंदी अध्यापन का नियोजन एवं मूल्यांकन १] भाषा का लहजा , शैली एवं बलाघात का स्वरूप तथा महत्व बोलो और भाषा में 米 अंतर इ. 米 २] हिंदी भाषा अध्यापन का नियोजन (वार्षिक नियोजन, घटक नियोजन, पाठ नियोजन) 米 米 米 ३] मुल्यांकन प्रणाली का स्वरूप तथा महत्च (प्रश्न प्रकार, घटक कसौटी, निरंतर एवं 米 **** सर्वेकष मूल्यांकन) **※** ४] वर्तमान युग में अनुवाद का महत्व एवं समाज के विभिन्न क्षेत्रों में उपयोगिता। 米 米

****************** 米 米 米 ****** २] व्दितीय इकाई :-भाषा शिक्षा के लिए सहायक सामुग्री 米 米 १] व्याकरण एवं रचना अध्यापन महत्व, उद्देश्य, प्रकार, पद्धतियों । 米 २] हिंदी भाषा मंडल/परिषद स्वरूप महत्व एवं उपयोग, भाषा प्रयोगशाला आदि 米 ३] भाषिक खेल भाषा मंडल, हिंदी दिवस मनाना, भित्तीपत्रक । 米 *** ४] शब्दकोश एवं संदर्भ ग्रंथीका महत्व। ३] तृतीय इकाई :-आशय विश्लेषण ** १]भाषा संरचना प्रकार तथा लाभ २]पाठयचर्या एवं पाठ्यक्रम निर्माण के तत्व तथा विश्लेषण । 米 ३] पाठ्यपुस्तक - शिक्षक का मित्र महत्व, विशेषाताएँ एवं आंतरिक एवं बाहय गुण । * 米 米 ४] भाषा एवं मूल्य शिक्षा, भाषा शिक्षामें जीवन कौशल्य को भूमिका । 米 米 米 *********** ४] चतुर्थ इकाई:- हिंदी भाषा शिक्षक 米 *** १] हिंदी भाषा शिक्षक की योग्यता एवम महत्व| २] राष्ट्रीय शिक्षा नीती २०२०में हिंदी भाषा शिक्षक का योगदान | ३] हिंदो अध्यापको का व्यावसायिक विकास ,डीजीटल युग में हिंदी शिक्षक की भूमिका | 米 ४] हिंदी शिक्षक के गुण, हिंदी भाषा के प्रचार प्रसार में शिक्षक की भूमिका । 米 米 米 * **※** · ** * 米 PUNYASHLOK AHILYADEVI HOLKARSOLAPUR UNIVERSITY, SOLAPUR Page 31 ***********

****************** 米 米 米 米 米 परियोजन (सत्र) कार्यः (किसी एक विषयपर) 米 (५ गुण) 米 米 米 米 १. किसी एक घटक पर अधारित घटक कसोटी तैयार करें। 米 米 २] हिंदी भाषा मंडल के किन्हीं दो उपक्रमों का इतिवृत्त तैयार करें। 米 米 ३] किसी भी एक हिंदी साहित्यकार की दो रचनाओंपर आलोचनात्मक लेख लिखे। 米 米 ४] माध्यमिक वा उच्च माध्यमिक स्तर की किसी एक कक्षाके की पाठ्यपुस्तक का मूल्यों एवं *** **** जीवन कौशल के आधारपर विश्लेषण करें। प्रपाठ के लिए दिए जानेवाले तीन प्रश्नोंमे से एक प्रश्नपरीक्षा वातावरण में लिखना * 米 अनिवार्य है। (५ गुण) 米 米 米 米 संदर्भ ग्रंथ सूचीः 米 米 米 米 米 १.खन्ना ज्योति (२००९), हिंदी शिक्षण, धनपतराय एण्ड कंपनी, दिल्ली 米 米 米 २.शर्मा डी. के. (१९९९), हिंदी शिक्षण विधियों, टण्डन पब्लिकेशन, लुधियाना 米 ***** पब्लिकेशन, लुधियाना 米 米 ३] भाटिया के. के. और नारंग सो. एल. (१९८९) आधुनिक हिंदी विधियों, प्रकाश ब्रदर्स 米 ४] प्रसाद केशव, (१९७६) हिंदी भाषा शिक्षण, धनपतराय एण्ड कंपनी दिल्ली 米 ५] पठाण बी, बी. (२००८) हिंदी भाषा शिक्षण नित्यनूतन प्रकाशन, पूना 米 米 ६] जीत, योगेंद्र भाई (१९७२), हिंदी शिक्षण, विनोद पुस्तक मंदिर, आगरा 米 米 ७] क्षत्रिय के (१९६८), मातृभाषा शिक्षण, विनोद पुस्तक मंदिर, आगरा 米 米 米 *** ८] सुक्ष्म विजय (१९९७), हिंदी शिक्षण विधियाँ टण्डन पब्लिकेशन, लुधियाना 米 ९] दुनाखे अरविंद, दुनाखे अंशुमती, (२००७), व्दितीय भाषा आशययुक्त अध्यापन, नित्यनूतन प्रकाशन, पूना 米 १०] केनी एस. आर., ह. के. कुलकणी (१९९२), हिंदी अध्यापन पध्दती 米 ११] वास्कर आनंद, वास्कर पुष्पा (२००९) हिंदी आशययुक्त अध्यापन पध्दती, मेहता प्रकाशन, पूना 米 米 米 PUNYASHLOK AHILYADEVI HOLKARSOLAPUR UNIVERSITY, SOLAPUR Page 32 **********

****************** 米 ****************** 米 米 १२. वास्कर आनंद, वास्कर पुष्पा (२००२) शिक्षक प्रशिक्षण और हिंदी अध्यापन, मेहता प्रकाशन, पूना 米 १३. वास्कर आनंद, वास्कर पुष्पा (२००९) हिंदी आशययुक्त अध्यापन पध्दती, मेहता प्रकाशन, पूना 米 १४. वास्कर आनंद, वास्कर पुष्पा (२००२) शिक्षक प्रशिक्षण और हिंदी अध्यापन, मेहता प्रकाशन, पूना ************** Website: 1. हिंदी एक समृद्ध भाषा Hindi webdunia.com/hindi/10809120046 2. हिंदी भाषा http://rajdpkz.wordprocess.com/tag/hindi/basha ka maharashtra 3 Teaching Hindi-www.youtube.com/watch?2hxvidfkk 4. Hindi web Search 5. www.Hindi.com.in 6. http://hif wikipedia.org/wiki/hindi (Hindi Bhasha) 7. http://www.avashy.com/hindi bhasha ******* PUNYASHLOK AHILYADEVI HOLKARSOLAPUR UNIVERSITY, SOLAPUR Page 33 ****************

****************** ************* **B.Ed. Second Year: Semester III** CURRICULAR AREA B: PEDAGOGY COURSES Course BED-III-10: Pedagogy of English (Part – II) Credits: 02 Periods: 30 Maximum Marks: 50 Internal Assessment Marks: 10 University Assessment Marks: 40 Course Objective: This course aims at enabling student teacher to 1. Plan the annual plan, unit plan and different lesson plans. 2. Evaluate the outcome of teaching learning process. 3. Construct the unit test and diagnostic test. 4. Develop the sense of continuous comprehensive evaluation. 5. Be acquainted with the qualities, innovative practices, action research and role of English teacher in and outside of the classroom programmes. 6. Develop adequate skills in teaching of English 7. Understand conceptual knowledge of owels, consonants, diphthongs and clusters. 8. Use proper pronunciation, stress and information fluently. Unit -1 Planning for learning and teaching subject of English. a) Annual plan- Need, principles, significance b) Unit Plan- Need, aspects and significance. c) Lesson Plan-Prose Lesson Plan, Poetry Lesson Plan, d) Lesson Plan- Composition Lesson and Grammar Lesson Plan. Unit -2 Assessment of learning in the subject English a) Concept of Evaluation b) Construction of Unit test and diagnostic test c) Concept of content cum methodology. Analysis of text book. d) Continuous and Comprehensive Evaluation (CCE) in English.

refessional development of English Teacher. seential qualities of English Teacher eps of action research of English ole of English teacher in the class room and outside of the classroom ogrammes. nglish Teacher organization oncept knowledge in the subject of English. owels, Consonants inthongs and Clusters. ress and intonation. gures of speech. Work: (Total 10 Marks) dent will have to write 3 tutorials Broad questions in Notebook and assessed by the Educator. Out of these three prepared tutorial questions one should write in situation. (5 Marks) tutudents may undertake any One of the following activities and present the
eps of action research of English ble of English teacher in the class room and outside of the classroom ogrammes. nglish Teacher organization concept knowledge in the subject of English. owels, Consonants ipthongs and Clusters. ress and intonation. gures of speech. Work: (Total 10 Marks) dent will have to write 3 tutorials Broad questions in Notebook and assessed by her Educator. Out of these three prepared tutorial questions one should write in situation. (5 Marks)
oble of English teacher in the class room and outside of the classroom ogrammes. Inglish Teacher organization Independent of English (Independent of English) Inglish Teacher organization Independent of English (Independent of English) Independent of English (Independent of Eng
ogrammes. Inglish Teacher organization Inglish Teacher organizat
Inglish Teacher organization Indocept knowledge in the subject of English. Indocept knowledge in the subject of Engli
concept knowledge in the subject of English. owels, Consonants in thousand Clusters. ress and intonation. gures of speech. Work: (Total 10 Marks) dent will have to write 3 tutorials Broad questions in Notebook and assessed by the Educator. Out of these three prepared tutorial questions one should write in situation. (5 Marks)
owels, Consonants ipthongs and Clusters. ress and intonation. gures of speech. Work: (Total 10 Marks) dent will have to write 3 tutorials Broad questions in Notebook and assessed by the Educator. Out of these three prepared tutorial questions one should write in situation. (5 Marks)
ipthongs and Clusters. ress and intonation. gures of speech. Work: (Total 10 Marks) dent will have to write 3 tutorials Broad questions in Notebook and assessed by the Educator. Out of these three prepared tutorial questions one should write in situation. (5 Marks)
ipthongs and Clusters. ress and intonation. gures of speech. Work: (Total 10 Marks) dent will have to write 3 tutorials Broad questions in Notebook and assessed by the Educator. Out of these three prepared tutorial questions one should write in situation. (5 Marks)
ress and intonation. gures of speech. Work: (Total 10 Marks) dent will have to write 3 tutorials Broad questions in Notebook and assessed by the Educator. Out of these three prepared tutorial questions one should write in situation. (5 Marks)
gures of speech. Work: (Total 10 Marks) dent will have to write 3 tutorials Broad questions in Notebook and assessed by the Educator. Out of these three prepared tutorial questions one should write in situation. (5 Marks)
Work: (Total 10 Marks) dent will have to write 3 tutorials Broad questions in Notebook and assessed by the Educator. Out of these three prepared tutorial questions one should write in situation. (5 Marks)
dent will have to write 3 tutorials Broad questions in Notebook and assessed by the Educator. Out of these three prepared tutorial questions one should write in situation. (5 Marks)
ther Educator. Out of these three prepared tutorial questions one should write in situation. (5 Marks)
situation. (5 Marks)
. (5 Marks)
repare one unit test or diagnostic test and conduct that test in the classroom and
alysis the result of student 's score.
repare te report of first semester examination of any standard in school.
onduct action research related to English subject and find out weak points of
udent"s learning in the classroom.
onduct the classroom activity of writing dialogues on given situations.
es Books
isht, Abha Rani , (2005) -Teaching English I India , Vinod Pustak Mandir,
gra
hatia, K.T. (1986) -Teaching of English in India, Prakah publishers, Ludhian.
ruce, J and Marsha Weil (1972) Models of Teaching New Jersey Prentice Hall.
amane Vishnu and Bamane Lata (2014)- Modern Aspects of English
ethodology, Wizcraft Publications and Distribution Pvt. Ltd., Solapur
in R.K. (1982) -Essential of English Teaching, Agra, Vinod Pustak Mandir.
narma T.R. and Bhargava, Rajshree (2005) - Modern teaching aids. Agra T.R.

米

米

米

米

7. Sharma R.A. (2004) - Fundamentals of Teaching English, Meerut, Surya Publication.

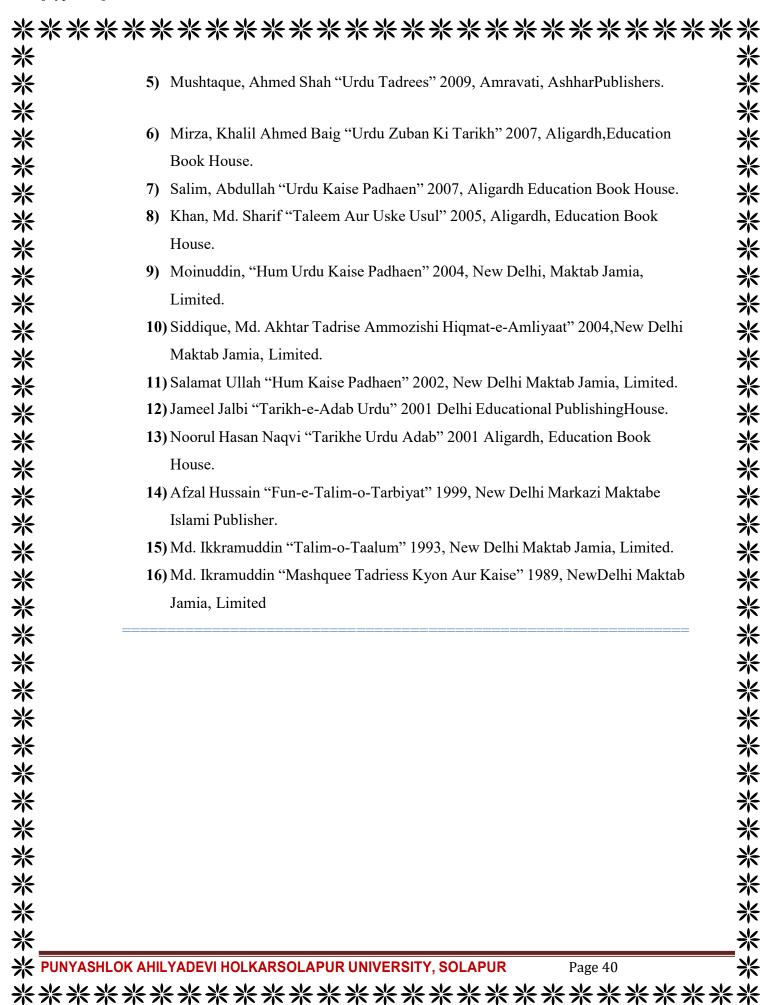
- **8.** Tickoo, M.L. (2003) -Teaching and Learning English A Source Book for teacher and teacher trainers. , Hyderabad, Orient Longman.
- 9. Yadav R.N.S. (2002) Teaching of English Chandigarh Abhishek Publications.
- **10.** Pawar N.G.- Teaching English Language Pune- Nutan Prakashan.
- **11.** Pawar N.G.- Theory and practices of Teaching English language Pune- Nutan Prakashan
- 12. Gurav H.K. Teaching Aspects of English Language Pune Nutan Prakashan.
- **13.** Suryavanshi G.H. Content –cum-Methodology English- Nashik- Suryavanshi.
- **14.** Yardi V.V.- Teaching English in India- Aurangabad Toda/ Parimal Prakashan.
- 15. Takpir, Dattatraya English Language Education- Pune- Nitya Nutan Prakashan
- **16.** Ambekar Shivaji- The Teaching of English Language Pune Nitya Nutan Prakashan.
- 17. Penny Ur. Grammar Practice activities (1995) Cambridge University Press.
- **18.** M. Gnanamurali- English Grammar at a glance (2008) S.Chand and Co. Ltd . Ram Nagar New Delhi
- **19.** Raymond Murphy Essential English Grammar (1999) Cambridge University Press.
- **20.** Randolph Quirk and Sidney Greenbaum- A University Grammar of English (2001) Longman Pte. Ltd. Indian Branch, Delhi-110092
- **21.** Joseph C.J.; E. G. Myall and A Biswas A comprehensive Grammar of current English Inter University Press Ltd. Educational publishers 30/7 Shakti Nagar, Delhi-110007
- **22.** Krishna Mohan and Meera Banerji developing communication skills(1997) Rajiv Beri for Macmillan India Ltd. 2/10 Ansari Road, Daryaganj, New Delhi-110002
- **23.** Mary spratt. English for the teacher a language development course(1996) Cambridge University Press.
- **24.** J. Sethi and P.V. Dhamija A course in Phonetics and Spoken English (2001) Prentice Hall of India, New Delhi- 110001
 - **25.** Grant Taylor English conversation practice (1999) Tata Mcgraw Hill Publishing Company Ltd. New Delhi.

米

******************* 米 米 26.Penny Ur. And Andrew wright Fine-minute activities a resource book for ************* language teachers (1996) Cambridge University Press. 27.Dr.Pratibha Parashar – English teaching methods and techniques (2010) Aastha Prakashan, Jaipur. 28 .Arif Shuja – A course a spoken English (2012) A.P.H. Publishing Corporation, New Delhi-110002 29 Nitya Nand Sharma – Teaching of English (2010) Sahityagar Dhamani Street, Choura Rasta, Jaipur 30 Kamlesh sadanand and Susheela Punith Spoken English a foundation course (2008) Orient Longman Private Ltd. Hyderabad-500029 31 V. Sasikumar and P.V. Dhamija – Spoken English a self learning guide to conversation practice (2008) (Part-I, IV) Tata Mcgraw - Hill Publishing Company Ltd. New Delhi. 32 Diana Hopkins with Pauline Cullen Cambridge Grammar for IELTS with answers(2007) Cambridge University Press. 33 P.C. Wren and H. Martin – High School English Grammar and Composition (1984) S.Chand and Com. Ltd. Bombay. PUNYASHLOK AHILYADEVI HOLKARSOLAPUR UNIVERSITY, SOLAPUR Page 37

****************** 米 **CURRICULAR AREA B: PEDAGOGY COURSES** 米 ******************* **Course BED-III-10: Pedagogy of Urdu (Part – II)** ******************** Credits: 02 Periods: 30 Maximum Marks: 50 Internal Assessment Marks: 10 University Assessment Marks: 40 Objective: To enable the student teacher to 1. Get acquainted with procedures of year, unit and lesson planning. 2. Prepare plans by applying knowledge of planning. 3. To get feedback through using various evaluation tools. 4. Develop the skill of preparing lesson plan by using constrivist technique. 5. Prepare achievement test and diagnostic test administration of the test analysis of result and make suggestion for remedial teaching 6. Develop knowledge about basic principles acquainted construction of curriculum. 7. Critically evaluate the existing school syllabus review the textbook of Urdu. 8. Understand the multi role of teacher in the present context. 9. Acquainted with qualities & professional growth of Urdu teacher & help them in acquiring the same. 10. Acquire the knowledge of composition Unit – I Planning for learning and teaching of subject Urdu a) Year plan. b) Unit plan. c) Planning of unit test. d) Lesson Plan, Types of lesson plan. Unit – II Assessment of learning in the subject Urdu a) Concept of Evaluation and C.C.E. (Continuous competence evaluation) b) C.C.E. tools for assessment of learning in Urdu c) Construction of test item – types of question, essay type, short answer, objective type. d) Construction of unit test, design and blue print, answer key, making scheme and item analysis, diagnostic test and remedial teaching. PUNYASHLOK AHILYADEVI HOLKARSOLAPUR UNIVERSITY, SOLAPUR

IIni4	III – Curriculum Reforms in school
a	
b	
U ₁	level according NEP 2020
c	
٦,	school level.
d	
Unit	- IV Professional development of Urdu teacher and Research in the subject
a)	
	organization in professional development.
b	Importance and activities of Urdu Teacher Association, Urdu Studen
	Association, various Urdu Academics, Institutes, and Urdu University.
c)	Types of in-service programme for Urdu teachers; Journals and other resourc
	materials in Urdu education,
d	Professional growth - participation in conferences/seminars/workshops.
Sessi	onal Work: (Total 10 Marks)
1	. The student will have to write 3 tutorials Broad questions in Notebook an
	assessed by Teacher Educator. Out of these three prepared tutorial questions on
	should write in Exam situation. (5 Marks)
2	. The students may undertake any One of the following activities and present the
	report. (5 Marks)
	i. Collections of newspaper cutting related to Urdu issues and present th
	report.
:::	ii. Critical analysis of any one text book for IX to XII
iii.	Review of research articles from journals on Urdu education related to teaching
	and learning Urdu.
	rence Books:
1	
2	Maulvi, Abul Hag (2001) Chand hamsafar Moinnddin, (1998) Urdu Kaise Padahein.



[Type text] ****************** 米 **CURRICULAR AREA B: PEDAGOGY COURSES** 米 ********************* ************* **Course BED-III-10: Pedagogy of Mathematics (Part – II)** Credits: 02 Periods: 30 Maximum Marks: 50 Internal Assessment Marks: 10 University Assessment Marks: 40 Objectives -To enable student-teacher to... 1. Develop the necessary skill regarding planning of teaching of Mathematics at Macro-level and micro level. 2. Understand evaluation techniques in evaluating student's performance in Mathematics.. 3. Construct appropriate assessment tools for evaluating Mathematics learning. 4. Analyze and evaluate the curriculum, syllabus, text-books and content of Mathematics. 5. Be acquainted with qualities and professional growth of teacher of Mathematics and help them in acquiring the same. 6. Be acquainted with teaching of various concepts in Geometry and Statistics.

- **Unit I Planning for Learning and Teaching Mathematics**
 - Need, importance & various aspects of Year Plan. a)
 - b) Need, importance & various aspects of Unit plan
 - Steps of construction of Unit Test. c)
 - d) Types of lesson plan-Stray, Revision, Review.

Unit II - Assessment for Learning in the subject of Mathematics

- Types of Assesment in Mathematics: CCE, Formative, Summative a)
- Types of examinations in Mathematics Written, oral, practical. b)
- c) Types of tests - Diagnostic, achievement, criterion reference & norm reference test.
- Nature of Mathematics components in competitive examination viz d) scholarship, TET/CTET, TAIT

[Type text] ******************* 米 米 ****************** **Unit III - Curriculum Reforms in School Mathematics.** a) Structure of Mathematics-Meaning, Importance, content analysis b) Curriculum: Meaning, Principles of curriculum design. c) Relation between curriculum and syllabus d) Criteria of good textbook of mathematics, critical study of Mathematics text books of Std. VIII and Std. IX. Unit IV -Mathematics Teacher and Teaching of various concepts in Geometry and Statistics. concept, role, need and significance. b) Professional growth of Maths Teacher

a) Characteristics of Mathematics teacher, Mathematics Teacher Organization-

- c) Teaching of Geometry: Basic concepts in geometry, three stages of teaching geometry, Teaching of mathematical theorem based on Polygons and Circles, Congruency and similarity of triangles, Axioms of Euclidian Geometry, Co-ordinate Geometry, geometrical construction, Trigonometry.
- d) Teaching of Statistics: Tabulation and Graphical representation of Data, Measures of Central Tendency and Variability.

Sessional work: (Total 10 Marks)

- The student will have to write 3 tutorials Broad questions in Notebook and assessed by Teacher Educator. Out of these three prepared tutorial questions one should write in Exam situation. (5 Marks)
- The students may undertake any one of the following activities and present the report (5 Marks)
 - 1. Development of a learning aid on a topic in Mathematics and the procedure for using it.
 - 2. An interview of experienced Mathematics teacher organized by some nodal institutions in the area/region.
 - 3. Writing report of participation in conferences/seminars/workshops in Mathematics.
 - 4. Preparation of set of examples / set of questions/ question bank on a topic of Mathematics.

米

米

米米

米

米

米

米

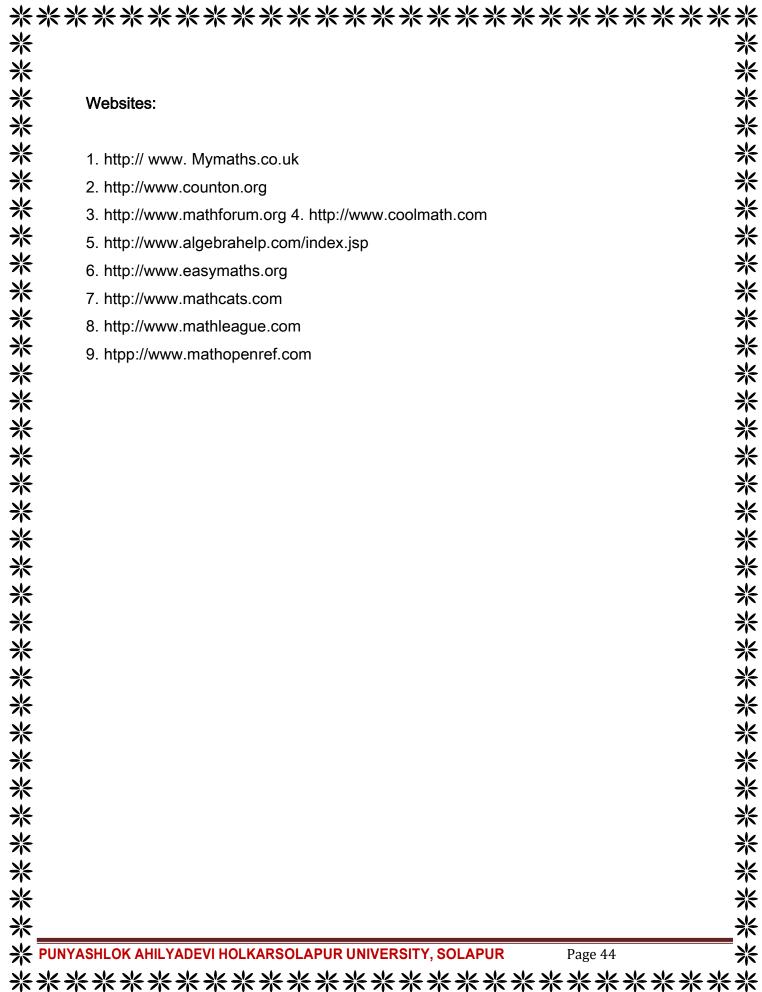
6. Organize one lesson on school with use of ICT and prepare the report.

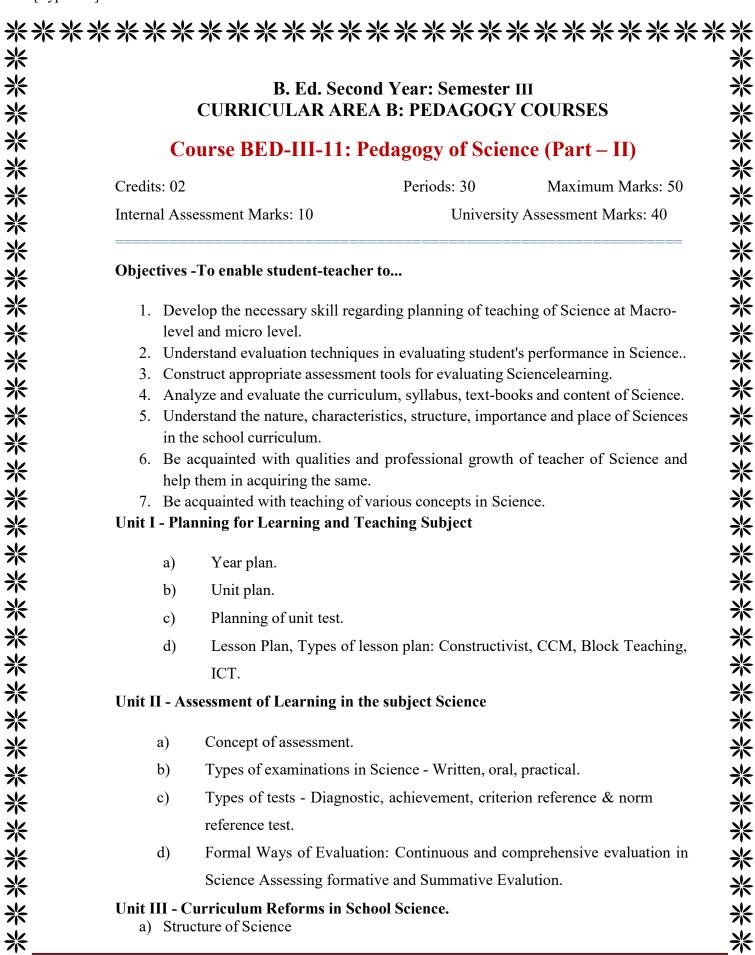
7. Critical analysis of any text book of Mathematics from Std. VIII to X / Vedic Mathematics book.

Recommended Books / References -

- Aggarwal, S.M. (1990), A Course Teaching of Modern Mathematics', New Delhi DhanpatRai and Sons.
- 2. Arora, S.K. (2000). How to Teach Mathematics. New Delhi: Sterling Publishers Pvt. Ltd.
- 3. Bhasin, Sonia (2005). Teaching of Mathematics- A practical Approach. Himalaya Publishing House, Mumbai.
- 4. Bruce, Joyce and Marsh Well (1985), Models of Teaching', New Delhi: Prentice Hall of India Pvt. Ltd.
- 5 Kulshreshtha, AK. (2008). Teaching of Mathematics Meerut: R. Lall Books Depot.
- 6. Mangal, S.K. (1990), 'Teaching of Mathematics', Ludhiyan: Prakash Brothers Educational Publishers
- 7. Siddhu, K.P. (1995), Teaching of Mathematics', New Delhi: Sterling Publishers Pvt. Ltd.
- 8. NCERT, A Text Book of content-cunt-methodology of teaching Mathematics, New Delhi NCERT
- १) ओक अ. वा., सत्यवती राऊळ, (१९९१), गणित स्वरूप, अध्ययन अध्यापन, नूतन प्रकाशन, पुणे.
- २) आपटे मोहन, (१९९३) गणिताच्या पाऊलखुणा, अधमेध प्रकाशन, डोंबिवली.
- ३) बापट, मा. गी. आणि कुलकाणों के. व्ही, (१९८९) गणित अध्ययन आणि अध्यापन, व्हीनस प्रकाशन, पुणे.
- ४) बोंदार्डे अश्विन, बोंदार्डे कैलास, कस्तुरे जीवरान (२०१०), गणित अध्यापन पध्दती, फाड़के प्रकाशन, कोल्हापूर
- ५) गुर्जर ल. मा. (१९९७) 'कथा गणिताची' मनोविकास प्रकाशन, पुणे,
- ६) गोडबोले अच्युत, 'ठाकूरदेसाई माधवी "गणिती', राजहंस प्रकाशन, पुणे.
- (७) जगताप ह. ना, भिंताडे विनायक, आणि बोंदार्डे कैलास (१९९३), आशययुक्त अध्यापन पध्दती, आशय प्रकाशन, सोलापूर
- ८) जगताप ह. ना. (१९९१), 'गणित अध्यापन पध्दती', नूतन प्रकाशन, पुणे.
- ९) जगताप ह. ना. (२०१०) गणित आशययुक्त अध्यापन पध्दती, नित्यनूतन प्रकाशन, पुणे
- १०) देशमुख व, पा, (१९७२) गणिताचे अध्यापन, मोडर्न बुक डेपो, पुणे
- ११) यादव, अजिज (२००१) गणित आशययुक्त अध्यापन पध्दती, सन्मित्र प्रकाशन, कोल्हापूर,
- १२) शिंदे, किसन (२०१०) नवविचार प्रवाहानुसार अध्ययन अध्यापन, लक्ष्मी पक्षिनकेशन, सोलापूर

米





Page 45

PUNYASHLOK AHILYADEVI HOLKARSOLAPUR UNIVERSITY, SOLAPUR

******************* 米 ***********************

b) Curriculum: Meaning, Objectives of curriculum, principles for designing curriculum.

- c) Relation between curriculum and syllabus. construction of syllabi in various disciplines of Science
- d) Criteria of good textbook, critical study of Science books of secondary level. Content analysis: Pedagogical analysis of various topics inScience.

Unit IV - Professional Development of Science Teacher and Teaching of Process in Science:

a]Characteristics of Science teacher, Science Teacher Organization- Concept, Role, need and significance.

- b) Types of in-service programme for Science teachers; Journals and other resource materials in science education, Professional growth.
 - c] Teaching of Various aspects: Magnetism, sound, laws of motion, periodic table, types of chemical reaction,
 - d Teaching of Various aspects: Classification of plants and animal, photosynthesis, human body, health and hygiene, natural cycles.

Sessional work: (Total 10 Marks)

The student will have to write 3 tutorials Broad questions in Notebook and assessed by Teacher Educator. Out of these three prepared tutorial questions one should write in Exam situation. (5 Marks)

The students may undertake any one of the following activities and present the report-5 marks

1) Project on Scientific method and its application in Science.

- 2) Construction of a unit test, a diagnostic test and an achievement test in SciencePlanning and implementation of remedial instructional strategies based on an analysis of students" responses to questions in a test.
- 3) Organize one lesson on school of models of teaching and video recording the experiences.
- 4) An appraisal of in-service programme for Science teachers organized by some nodal institutions in the area/region.

****************** 米 5) Writingreport of participation in conferences/seminars/workshops in Science 6) Organize one lesson on school with use of ICT and prepare the report. ****************** 7) Critical analysis of any text book of Science from Std. VIII to X. 8) Construction of appropriate test items to assess outcomes of learning Science. Suggested Readings and References: 1) Das. R. C. (1985), Science Teaching in School, Sterling Publishers Pvt. Ltd., New Delhi. 2) Gupta S. K. (1983), Teachnology of Science Education Vikas Publishing House Pvt. Ltd .New Delhi. 3) Mangal S. K. (1995), Technology of Physical and life science, AVG Book Depot, Karol Bagh. 4) Radha Mohan. (2004), Innovative Science Teaching For Physical Science -Prentice Hall of India Pvt. Ltd., New Delhi 5) Siddiqui N. N. and Siddiqui M. N. (1994), Teaching of Science today tomarrow, Doaba House, Nai Sarak Delhi 6) Sood J. K. (1987), Teaching of life science, Kohli Publishers Chandigarh. 7) Vaidya N. (1997), The impact of Science teaching oxford & IBH Publication Co. New Delhi 8) Bhatnagar S. S. (2004), Teaching of Science, R. Lal Book, Mirrut 9) Bhaskar Rao D. (2005), scientific attitude, Discovery Publication, Delhi. 10) Shrma R. C. (2002), Models of Science Teaching, Danpatrai Publication Delhi 11) National Council of Educational Research and Training. (1982), Teaching of Science in Secondary School, NCERT New Delhi 12) Krishnammacharylu V. Science Education, Neelkamal PublicationPvt. Ltd, Delhi 13) Rawat Hemant Teaching of Science 🕨 हकीम प्रभाकर- (२००१), विज्ञानाचे आशययुक्त अध्यापन, नूतन प्रकाशन, पुणे 🕨 बोदार्डे अश्विन.(२००५), शास्त्र अध्यापन पध्दती, नृतन प्रकाशन, पणे 🗲 डी. एस. रावत, विज्ञान शिक्षण, विनोद पस्तक मंदिर, आग्रा-२ 🕨 सोहनी जी. पी. (१९८६), शास्त्र कसे शिकवावे, निलकंठ प्रकाशन, पुणे 🕨 दाने हेमंत विज्ञान अध्यापन पध्दती, पिपळापरे ॲन्ड कंपनी, नागपर 🕨 मळावकर संतोष, मळावकर कल्पना, विज्ञान अध्यापन पध्दती, खंड १ ते ७ विद्या प्रकाशन, नागपर

Websit	es:
1)	www.preserveartical.com/2612041630468/what is demonstration
2)	http://www.science project.com
3)	www.scienceprojectideas.com
4)	Science made simple.com
5)	Teaching-techniques for science-teacher (www.csun.edu.)
6)	Teacher. net. // lesson plane/subject/science
7)	http://www.teachersvision.com/teaching
8)	methods /resource
9)	www.academia.edu/387572/mind mapping application with in special

AREA B: PEDAGOGY COURSES

Course BED-III-11: Pedagogy of History (Part – II)

Credits: 02 Periods: 30 Maximum Marks: 50

Internal Assessment Marks: 10 University Assessment Marks: 40

Objectives -To enable student-teacher to...

- 1. Develop the necessary skill regarding planning of teaching of History at Macrolevel and micro level.
- 2. Understand evaluation techniques in evaluating student's performance in History.
- 3. Construct appropriate assessment tools for evaluating History learning.
- 4. Analyze and evaluate the curriculum, syllabus, text-books and content of History.
- 5. Appreciate the importance of History Room in learning History
- 6. Be acquainted with qualities and professional growth of teacher of History and help them in acquiring the same.
- 7. Understand the nature, characteristics, structure, importance and place of History in the school curriculum.
- 8. Be acquainted with teaching of various concepts in History and Civics.

Unit I - Planning for Learning and Teaching of the Subject

- a) Year plan.
- b) Unit plan.
- c) Planning of unit test.
- d) Lesson Plan, Types of lesson plan.

Unit II - Assessment of Learning in the subject of History

- a) Concept of assessment.
- b) Types of examinations in History- Written, oral, practical.

- c) **Types of tests** Achievement, Diagnostic & remedial Teaching, criterion reference & norm reference test.
- d] Activity sheet:concept,steps

******************* *************

Unit III - Curriculum Reforms in History & Civics at school level.

- a) Concept of Content cum Methodology (CCM), Hierarchy & Structure of History & Civics.
- b) Curriculum: Meaning, Objectives of curriculum, principles for designing curriculum, designing curriculum at different stages of schooling.
- c) Relation between curriculum and syllabus, analysis of syllabus of history at secondary level.
- d) Criteria of good textbook, critical study of History books of Std. VIII and Std. IX. Content analysis.

Unit IV - Professional Development of History Teacher and Teaching of various aspects in History and Civics

- a) Qualifications and qualities of History teacher, role of History teacher in developing interest towards history among the students.
- b) History teacher organization: Concept, Role, Need and Significance. Types of inserviceprogramme for History. teachers; Journals and other resource materials in History education, Professional growth- participation in conferences / seminars / workshops
- c) **History**: India: Events after 1960, International Problems, Applied History d|Civics: Preamble of Indian Constitution, Directive Principles of Indian Constitution, Indian Democracy, election process, International Cooperation, Development of Human Rights.

Sessional work: (Total 10 Marks)

• The student will have to write 3 tutorials Broad questions in Notebook and assessed by Teacher Educator. Out of these three prepared tutorial questions one should write in Exam situation. (5 Marks)

PUNYASHLOK AHILYADEVI HOLKARSOLAPUR UNIVERSITY, SOLAPUR

Page 50

******************* • The students may undertake any Oneof the following activities and present the report 米 ******************* 1) Construction of a unit test, a diagnostic test and an achievement test in History Planning and implementation of remedial instructional strategies based on an analysis of students' responses to questions in a test 2) Critical analysis of any text book of History from Std. VIII to X. 3) Construction of appropriate test items to assess outcomes of learning History. 4) Review of research articles from journals on History education related to teaching and learning of History. 5) An appraisal of in-service programme for Historyteachers organized by some Modal institutions in the area/region. References Books -PAPER- VII- HISTORY METHODOLOGY 1. Agrawal J.C., Teaching of History – A Practical Approach, New Delhi: Vikas Publishing House Pvt. Ltd. 2. Arora A.K., Teaching of History. 3. Kochar S.K., Teaching of History, New Delhi: Sterling Publishers. 4. Ghate V. D. (1954) Teaching of History O.U.P Mumbai 5. Ballord, M. (1979), New Movement In Study Teaching History, temple smith, London 6. Koccher S. K., (1966), Teaching of History Sterling Publishers P.v.t. Ltd. 7. NCERT, (1970), Teaching History in secondary school publication, Delhi 8. Singh, D. R. (1959), The Teaching of History Civics, Jullundar University 9. Vajeswari, R.(1973), Hand book of History teacher, Allied Publication, Mumbai 10. NCERT and State text book of History at secondary level ११. करंदीकर सुरेश, २००७, इतिहास अध्यापन पध्दती, फडके प्रकाशपन, पुणे. १२. दुनाखे अरविंद, २०००, इतिहासाचे अध्यापन, नृतन प्रकाशन, पृणे. १३. तिवारी एस. एम. १९९९, इतिहास अध्यापन पध्दती, नृतन प्रकाशन पुणे. १४. ओडेयार, संशिला १९९४, आशययक्त अध्यापन पध्दती, इतिहास, मेहता पब्लिकेशन, पणे. १५. वाजे एस. आर., २००२, इतिहासाचे अध्यापनशास्त्रीय विश्लेषन, आदित्य प्रकाशन, नाशिक. १६. शिवाजी विद्यापीठ, कोल्हापूर १९९५, इतिहास अध्यापन पध्दती, शिवाजी विद्यापीठ, कोल्हापूर . १७. शिंदे ज्ञानदेव आणि टोपकर रेखा, २००९, इतिहासाचे आशययुक्त अध्यापन, नित्यनूतन प्रकाशन पुणे. Periodicals / Journals: इतिहास शिक्षक हस्तपुस्तिका इयत्ता ५वी ते १०वी PUNYASHLOK AHILYADEVI HOLKARSOLAPUR UNIVERSITY, SOLAPUR ******************

******************* ****************** **************** इतिहास शिक्षक इतिहास महामंडळ महाराष्ट्र त्रैमासिक Educational Studies in History International Journal of History Education Journal of History Websites: 1) www.preserveartical.com/2612041630468/what is demonstration 2) http://www.history.project.com www.historyprojectideas.com Teaching-techniques for history-teacher (www.csun.edu.) Teacher. net. // lesson plane/subject/history http://www.teachersvision.com/teaching PUNYASHLOK AHILYADEVI HOLKARSOLAPUR UNIVERSITY, SOLAPUR Page 52 *****************

******************* ************ *********************** B. Ed. Second Year: Semester III **CURRICULAR AREA B: PEDAGOGY COURSES Course BED-III-11: Pedagogy of Geography (Part – II)** Credits: 02 Periods: 30 Maximum Marks: 50 Internal Assessment Marks: 10 University Assessment Marks: 40 Objectives -To enable student-teacher to... 1) Develop & understand the necessary skill, types regarding planning of teaching of Geogrphy at Macro-level and micro level. 2) Understand concept, techniques in evaluating student's performance in Geography. 3) Construct appropriate assessment tools for evaluating Geography learning. 4) Understand the concept of content cum methodology & acquainte the knowledge about preparation of subject structure & text book, unitanalysis. 5) Be acquainted with qualities, professional growth & role of Geography teacher in the present context. 6) Develop adequate skills in teaching Geography. 7) Be acquainted with teaching of various concepts in Geography. Unit I - Planning for Learning and Teaching Subject a] Year plan – need, importance & various aspects. b | Unit plan- need, importance & various aspects. Planning of unit test and importance d] Lesson Plan, Types of lesson plan. Unit II - Assessment of Learning in the subject of Geography Concept of Assessment. a) b) Types of examinations in Geography - Written, oral, practical. Construction of Test item-objective type questions, short and essay type c) questions,

******************* ************* ************* d) Map drawing and reading skill. Unit III - Curriculum Reforms in School Geography a) Concept of Content-Cum Methodology (CCM). b) Structure of Geography and analysis of curriculum, syllabus. Analysis of text book and one unit by CCM. c) Action research – Concept, Steps & Proposal of action research. d) Criteria of good textbook & critical study of Std. VIII and Std. IX Geography text books Unit IV –Professional Development of Geography Teacher and Teaching of various concepts in Geography. a) Essential qualities of Geography teacher, Role of Geography Teacher Organization for the professional growth of Geographyteachers. b) Types of in-service programmes for professional growth of Geography teachers like conferences, seminars, workshops, use of Journals, Internet. c) Teaching of various concepts 1. Factors affecting on rock exfoliation 2. Erosion by wind 3. Use of Contour line d) Field study, map reading. Sessional work: (Total 10 Marks) • The student will have to write 3 tutorials Broad questions in Notebook and assessed by Teacher Educator. Out of these three prepared tutorial questions one should write in Exam situation. (5 Marks) • The students may undertake any one of the following activities and present the report (5 Marks) a) Preparation of a report of different activities of Geography club b) Collection of newspaper cuttings related to Geographical issues and its report. PUNYASHLOK AHILYADEVI HOLKARSOLAPUR UNIVERSITY, SOLAPUR Page 54 *****************

米

米

米

米

米

* * * *

c) Preparation of a report on visit to some place of Geographical interest.

- d) Critical analysis of one text book of 8 th,9th.or 10th.
- e) Interview of a senior Geography Teacher of a school.
- **f)** Teaching of one unit of Geography- felling an out line map by student and write report.

米


List of Recommended Book

- Agarwal, D.D. (2000), Modern Method of Teaching Geography, Sarup & Sons Publisher, New Delhi.
- 2. Singh R. P. (2004), Teaching of Geography, R. Lall Book Depot., Meerut.
- 3. UNESCO (1965), Source Book of Teaching Geography, Thomson Press, New Delhi
- 4.. Guzjat R. D. (2001), A Handbook for Geography Teachers, ABD Publishers, Jaipur.
- 5.. Association of Assistant Masters (1974), The teaching of Geography in school, her majest **
 stationary office London.
- 6 .Britain Department of Education and science (1972), "New thinking in School Geography", her majesty stationary office London.
- 7.Britain Ministry of Education (1960), Geography and Education, her majesty stationary office London.
 - 8. Faizgrive (UL.P.): Geography in School.
 - 9. Lopoll G.R. The teacher of Geography Macmillan Education Ltd., London.
 - Morin John W (1968), Methods of Geographic instruction, Blasdell publisher company,
 Massachusetts.
 - 11. Verma O.P. (1975) Geography Teaching sterling publisher, New Delhi.

- 12.. बापट बी. जी. १९६९, भूगोल अध्ययन अध्यापन, कोनस प्रकाशन, पुणे,
- 13.. पाटणकर ना. वि. १९५४, भूगोलाचे अध्यापन, मॉडर्न बुक डेपो, पुणे,
- 14. पोंक्षे द. बा., भूगोल अध्यापन पध्दती, नूतन प्रकाशन, पुणे.
- 15. साबळे शैलजा, दृष्टीक्षेपात स्पेशल मेथड भूगोल, नूतन प्रकाशन, पुणे,
- 16.. भट्टाचार्य जी. सी., भूगोल अध्यापन, विनोद पुस्तक मंदिर, आग्रा,

米 ****************** 米 17.. सिंह एच. एन., भूगोल शिक्षण, विनोद पुस्तक मंदिर, आग्रा. 米 18. शिंदे डी. बी., पाटील बी. एम. भूगोल आशय अध्यापन, फड़के प्रकाशन, कोल्हापूर, ******************* 19. जाधव एम. आर. भूगोल अध्यापन पध्दतो चेतन्य प्रकाशन, पुणे. 20.. गोरे सुप्रीय श्रीमंत, उलभगत चंद्रकांत, भूगोल आशययुक्त अध्यापन, नूतन प्रकाशन, पुणे, 21.. प्रभुणे पद्मजा, भूगोल अध्ययन अध्यापन पध्दती, नूतन प्रकाशन, पुणे, 22. पोंक्षे ८. बा. भूगोलातील पाठ्यांश पध्दती एकात्मता, नृतन प्रकाशन, पूणे, Websites: 1. http://www.curriculumonline.in 2. http://www.teachingideas.co.uk/geography.contents.com 3. http://www.mapsofindia.com 4. http://www.eduworldmap.com 5. http://www.nationalgeographic.com/geobee 6. http://www.earth.google.com 7. http://www.geography.org.uk 8. http://www.ncert.nic.in 9. http://www.social studies.org 10. http://www.cwrl.utexas.edu. 11. http://www.en.m.wikipedia.org. 米 PUNYASHLOK AHILYADEVI HOLKARSOLAPUR UNIVERSITY, SOLAPUR Page 56

米



PUNYASHLOK AHILLYADEVI HOLKAR SOLAPUR UNIVERSITY, **SOLAPUR**

CURRICULAR AREA C: EPC

SKILL ORIENTED COURSE FOR **B.Ed. PROGRAMME** (SEMESTER - III)

> INTRODUCED FROM THE ACADEMIC YEAR 2024-25

PUNYASHLOK AHILYADEVI HOLKARSOLAPUR UNIVERSITY, SOLAPUR

Page 57

PUNYASHLOK AHILYADEVI HOLKAR SOLAPUR UNIVERSITY SOLAPUR

SKILL ORIENTED COURSE FOR B.Ed. W.E.F. 2024-25

O. Ed.:

- The regular fulltime Skill Oriented Course is of twelve week duration.
- The Skill Oriented course has been framed so as to satisfy the essential compliances of National Education Policy (NEP): 2020 and University Grants Commission (UGC) notification. Also has added features making the course relevant to global demands, and socio-cultural needs.
- The university has adopted Choice Based Credit System (CBCS) and grading system.
- The Skill Oriented course curriculum is of 100 marks, 60 periods of work (assuming period of 60 minute), and 04 credit points.

The General Objectives of Skill Oriented Course are:

- 1. To increase the life coping skills and employment worthiness of the students.
- 2. Increasing the competitiveness of future teachers.
- 3. Closing the gap between skill required by the schools and skills people possess for employmentgeneration.
- 4. To prepare Skillful teachers, administrators and supervisors for staffing of the Primary, Secondaryand Higher Secondary schools.
- 5. To prepare professional personnel required for staffing of the Primary, Secondary and Higher Secondary schools.

O. Ed.: STANDARD OF PASSING

- 1) To pass the Skill Oriented course examination, a candidate must obtain at least 50% marks in MCQ theory paper.
- 2) A candidate must obtain at least 50% marks in Activities or practical"s.
- 3) A candidate must obtain at least 50% marks in Viva-voce. And50% in the aggregate of all the MCQ theory paper, Activities or practicals and Viva-voce. Such a candidate shall be declared to have passed the examination.

******************* *************

- 20MarksforUniversityAssessmentmeans MCQ Theory paper.(Skill Oriented Course)
- 80Marks for Internal Assessment of Skill Oriented course by College Assessment in which 70 Marks are for Activities or practical"s and 10 Marks are for Viva-voce mention in the syllabus.

CREDIT AND GRADING SYSTEM

Award of Grade:

- (a) A student shall pass the course if he/she gets any grade in the range from "O" to "C".
- (b) The student has to secure a minimum 4.0 Grade Points Grade C) in Skill Oriented course. A student who secures less than 4.0 points will be declared Failed in Skill Oriented course.
- Conversion of Skill Oriented Course marks into Grades: 10-Point scale for courses having passing criterion of 50%

Table A

Sr. No.	Range of Marks	Grade	Grade Point
1	80-100	O:Outstanding/Excellent	10
2	75-79	A+:Very Good	09
3	70-74	A:Good	08
4	65-69	B+:Above Average	07
5	60-64	B:Average	06
6	55-59	C+:Satisfactory	05
7	50-54	C:Pass	04
8	00-49	F:Fail	00

Note: The Student shall appear any one course of the following four skill oriented courses.

- 1. Stress Management
- The Art of Public Speaking
- 3. Psychological Testing and Assessment
- 4. Technology Embedded Teaching

SOLAPUR

Skill Oriented Course w. e. f. 2024 - 25

Title of the Course: Stress Management

• Eligibility of the course : **B.Ed. Semester-III**

Total credit of the course
 Total marks of the course
 Weightage to practical work (marks)
 204 Credit
 100 Marks
 80 Marks

Weightage to Theory work (marks)
 Duration of the course
 20 Marks
 12 weeks (60 Hours)

Aim of the course: To develop the skillful and Enrich stress management administrator.

Learning Outcomes: After Successful completion of this course, the students will be able to:

- 1. Understand the nature of stress.
- 2. Comprehend the psychological and physiological effects of stress.
- 3. Assess individual risk factors as related to stress (behavioral, emotional, physical, spiritual)
- 4. Understand and learn how to use various techniques and determine the most appropriate method to aid in managing our reaction to stress.
- 5. Develop the ability to tap personal strengths for preventing stress and achieving meaningful goals.
- 6. Accept the responsibility of taking charge of your own levels of stress.
- 7. Identify and understand the signs and symptoms of stress.
- 8. Develop coping skills that will enable the student to control his/her level of stress.

9. Learn apply stress management techniques in day to day life.

Course Content:

Module 01: Fundamentals of Stress Management

- Stress: Meaning and Concept,
- Nature and Scope
- Differentiate term Pressure, Tension and Stress

Module 02: Understanding the Stress Management Process

- Human and Stress: Types of Stress
- Sources of Stress (Internal & External)
- Stress: Causes, Symptoms and Consequences

PUNYASHLOK AHILYADEVI HOLKARSOLAPUR UNIVERSITY, SOLAPUR

Page 60

*

Module03: Life Skill Education

- Life skill Education: Concept and Need
- Types of Life Skills
- Relation between Life Skill and Stress

Module04: Strategy and Techniques of Stress Management

- Strategy of Managing Stress (Individual and Group)
- Stress reliving technique (Individual and Group)
- Laws of Stress less Life, Mental Exercises
- Stress Reliving Therapy

List of the Activities: Following activities are used by teacher educator for implementation of the Skill- oriented course.

Sr. No.	Activities
01	Project related to Individual Hobby (Performing Stress Release)
02	Practices based on YOGA.
03	Sharing of self-experiences related to stress management and presentation of report in
	the group of three students.
04	Progressive muscle relaxation session and submission of report about its impact on
	individual performance. (Individual report should be submitted)
05	Technique to develop and strengthen your inner salience
06	Group Discussion on SWOT
07	Identify and Understand the personal reasons behind stress
08	Short-Term Stress-Relief Strategies You Can Do Anywhere
09	Talk and Walk Exercise
10	Identify your happy hour and do any activity and compare other hours activity.

^{*} Teacher educator also may be uses different activities as per strategy and techniques of Stress management. This list is just for reference.

Course Lay out

Week	Content		Hours
Week	Stress: Meaning and Concept,	Classroom	05
01	Nature and Scope		03
Week	 Differentiate term Pressure, Tension and Stress 	Classroom	05
02	 Understanding the Stress Management Process 		03
Week	 Human and Stress: Types of Stress 	Classroom	
03	 Sources of Stress (Internal & External) 		05
	 Stress: Causes, Symptoms and Consequences 		

※

米

Week	 Life Skill Education: Concept and Need 	Classroom	
04	 Types of Life Skills 		05
	 Relation between Life Skill and Stress 		
Week	 Strategy of Managing Stress (Individual and Group) 	Indoor	05
05	 Stress are living technique (Individual and Group) 	Stadium	03
Week	 Laws of Stress less life Mental Exercises 	Indoor	
06	 Stress Reliving Therapy 	Stadium / Hall	05
Week	Project related to Individual Hobby (Performing Stress	Indoor	
07	Release)	Stadium /	
0 /	 Practices based on YOGA. 	Hall	05
	Feedback on Discussion / Demonstration		
Week	Sharing of self-experiences related to stress management	Indoor	
08	and presentation of report in the group of three students.	Stadium /	
	 Progressive muscle relaxation session and submission of 	Hall	0.5
	report about its impact on individual performance.		05
	(Individual report should be s submitted)		
	 Feedback on Discussion / Demonstration 		
Week	 Technique to develop and strengthen your inner salience. 	Indoor	
09	 Group Discussion on SWOT 	Stadium /	
	 Identify your happy hour and do any activity and compare 	Seminar	05
	other hours activity.	Hall	
	 Feedback on Discussion / Demonstration 		
Week	 Identify and understand the personal reasons behind 	Indoor	
10	stress.	Stadium	
	 Short-Term Stress-Relief Strategies You Can Do 		05
	Anywhere		0.5
	 Talk and Walk Exercise 		
	 Feedback on Discussion / Demonstration 		
Week	 Practice and revision of assessment of Stress Management 	Indoor	
11	under the supervision of educator.	Stadium /	05
	Evaluation Process includes:	Seminar	0.5
	Practical Activity	Hall	
Week	Evaluation Process includes:	Indoor	
12	 Practical Activity 	Stadium	05
	• Viva Voce		
	Theory Test or exam	Classroom	

米

Evaluation system or process of the course:

Sr. No.	Course Nature	Particular	Marks
01	Theory course	MCQ test at the end of the course	20
02	Practical Activity evaluation	Strategy of Managing Stress (Individual and Group)	60
03	Practical Activity evaluation	Stress reliving technique (Individual and Group)	10
04	Viva Voce	Viva Voce related to Practical Activity	10
		TOTAL MARKS	100

References:

- Anthony D. Parnell. (2009)The Seven Laws of Stress Management, Bhopal: Indra Publishing House
- Asore M.D., Kallave M.G. & Shinde J.S. (2013) Life Skill Education. Nanded: Abhang Publication
- Murphy, J. & McMahan, I. (2000) The Power of Your Subconscious Mind
- National Institute for Occupational and Safety and Health (NIOSH) Publication, No. 2003-114 (DVD"Working with Stress"), 2002
- Secret of Concentration (DVD) Speaker- A.P.J. Abdul Kalam
- Developing Inner Strength: The Vivekananda Way (DVD) Ramkrishna Math, Pune
- Who Am I? (A Documentary Film on Personality Development) Ramkrishna Math, Pune
- गोर्ले शिवराज (२००९) मजेत जागाव कस? प्णे,ग्रंथायन प्रकाशन.
- गोर्ले शिवराज (२००९) मजेत रहावं कस? पुणे,ग्रंथायन प्रकाशन सरश्री [२००७] स्वसंवादाची जादू ,पुणे,तेजज्ञान प्रकाशन सरश्री [२००७] विचार नियम,पुणे,तेजज्ञान प्रकाशन स्वामी स्बोधानंद[२००३] हे जीवन रिल्याक्स प्लीज,बेंगलोर ,स्धिन्द्र प्रकाशन
- http://www.mentalhelp.net
- http://www.mayoclinic.org
- http://www.helpguide.org
- http://www.onlyhealthy.com

******************* 米

Skill Oriented Course Developed by:

Dr. Datta S. Waghmare Associate Professor M.A. Education – Coordinator

M.A. (History)

M.Ed. (Environmental Education)

Ph.D. (Education) NET/SET (Education)

Shri A.P.D.J. Pathashala's Kasturbai College of Education & Research Centre, Solapur - 413006

Mobile: 09960 194 507

Email: dattawaghmare7271@gmail.coi

Office Phone: 0217-2651705 Office Fax: 0217-2391744

Office Mail: kcesolapur@gmail.com

Dr. Mahadeo S. Disale Associate Professor M.A. Education- Coordinator

M.A. (Marathi)

M.A. (Sociology, History, English) M.Ed. (Educational Technology)

Ph.D. (Education) NET &SET (Education)

College of Education, Barshi - 4134 1

Mobile: 09503637817 Email:sdisale4@gmail.com Office Phone: 02184-223 114 Office Fax: 02184- 222569

Office Mail:bedbarshi@yahoo.com

******************* PUNYASHLOKAHILYADEVIHOLKAR SOLAPUR UNIVERSITY, 米

Skill Oriented Course w.e.f. 2021 - 22

SOLAPUR

Title of the Course: The Art of Public Speaking

Eligibility of the course : B. Ed Semester III

Total credit of the course : 04 Credit

Total marks of the course : 100 Marks

Weightage to practical work (marks) : 80 Marks Weightage to Theory work (marks) : 20 Marks

Duration of the course **: 12 weeks (60 Hours)**

Aim of the course: To develop the public speaking skills and be a successful public speaker of any professional fields.

Learning Outcomes: After Successful completion of this course, the students will be able to:

- 1) Provide you with a basic background in the theories and principles of public speaking, as well aspractical experience with the basic types of speeches.
- 2) Develop speech preparation and presentation techniques, audience awareness and self-awareness.
- 3) Gain confidence to speak publicly in a variety of situations.
- 4) Give you the opportunity to develop and strengthen skills in preparing and presenting public oral presentations in a variety of situations.
- 5) Gain confidence as a public speaker.
- 6) Develop an understanding of audience analysis.
- 7) Prepare successful massages and Develop effective delivery.
- 8) Increase understanding and integration off the basic principles practices and techniques of effectivepublic speaking.

- 9) Explore principles of listening and perception in order to enhance speaking abilities.
- 10) Prepare student to deliver different types of speeches effectively.

Course Content:

Module 01: Intro to Public Speaking

- Public Speaking: Meaning, Need and Importance
- Characteristics and principles of Public Speaking
- Factors affection on public speaking (Internal& External)
- Importance of Gestures & Body Posture.

< >< >< >< >< >< >< >< >< >< >< >< >< >	<u> </u>	****	x x x x x x x	
				ベススススス

Module 02: Script Writing and Delivery Aesthetics of Speech

- Script Writing: meaning, Need and Importance
- Script Writing (Types & Techniques)
- Delivery: The Aesthetics of Speech.

Module 03: Voice and Public Speaking Activities

- Voice: Importance of Tone & Speed
- Way and methods for improving voice quality
- Strategy for voice rehearing & controlling
- Activities for endurance
- Activities for Stage courage

Module 04: References, Audience, Supporting Aids and Ethics of Public Speaking

- References: Meaning, Need & Importance
- Selection & Modification of References
- Knowing Your Audience
- Supporting Aids: Selection, Need & Importance
- Ethics of Public Speaking

List of Activities: Following activities should be conducted by teacher educator for implementing of the skills oriented course.

Sr. No.	Activities
01	The Speech of Introduction- Introduce yourself
02	The Speech of Introduction- Introduce another person
03	The Special Occasion Speech
04	Evaluation of a well known speaker
05	Conducting any one programme in a group of three students
06	Oral critiques of speeches in class
07	Field Experience- Speeches outside classroom
08	Qualitative analysis of any political leader speech
09	Professional Speech
10	Participation in Public Speaking Competition

^{*}Teacher educator also may conduct different activities as per availability; this list is just for reference.

米

米米米

米

米

米 米

****************** 米

Course Lay out

Week	Conten	Place	Hours
Week 01	Public Speaking: Meaning , Need and Importance	Classroom	05
	Characteristics and principles of Public Speaking		
Week 02	• Factors affection on public speaking (Internal& External)	Classroom	05
	• Importance of Gestures & Body Posture.		
Week 03	Script Writing: meaning, Need and Importance	Classroom	05
	• Script Writing (Types & Techniques)		
	• Any relevant activity (Planning, Execution, feedback, Report)		
Week 04	Delivery: The Aesthetics of Speech.	Classroom	05
	• Any relevant activity (Planning, Execution, feedback, Report)		
Week 05	Voice: Importance of Tone & Speed	Classroom	05
	 Way and methods for improving voice quality 		
	Strategy for voice rehearsing & controlling		
	• Any relevant activity (Planning, Execution, feedback, Report)		
Week 06	Activities for endurance	Classroo	05
	Activities for Stage courage	m/Field	
	• Any relevant activity (Planning, Execution, feedback, Report)	of study	
Week 07	References: Meaning, Need & Importance	Classroom	05
	• Selection & Modification of References		
	• Any relevant activity (Planning, Execution, feedback, Report)		
Week 08	Knowing Your Audience	Classroom/	05
	• Any relevant activity (Planning, Execution, feedback, Report)	Field of study	
Week 09	Supporting Aids: Selection, Need & Importance	Classroom	05
	• Any relevant activity (Planning, Execution, feedback, Report)		
Week 10	Ethics of Public Speaking	Classroom	05
	• Any relevant activity (Planning, Execution, feedback, Report)		
Week 11	• Practice and revision under the supervision of teacher educator	Classroom/	05
	• Any relevant activity (Planning, Execution, feedback, Report)	Field of study	
Week 12	• Evaluation Process includes:	Classroom	05
	 Submission of reports of concerned activities. 		
	2. Viva Voce	C1	
	• Theory Test or exam	Classroom	

Evaluation system or process of the course:

Sr.	Course Nature	Particular	Marks
No.			
01	Theory course	MCQ test at the end of the course	20
02	Practical Activity Evaluation	Any Six activities	60
03	Practical Activity evaluation	Evaluation of a television personality	10
04	Viva Voce	Viva Voce related to Practical Activity	10
	TOTAL N	MARKS -	100

References:

- Boone, Louis E., David L. Kurtz, and Judy R. Block. Contemporary BusinessCommunication. Prentice-Ha. 1997.
- Carnegie, D. (1977) The Quick and Easy way to Effective Speaking. Pocket Books.
- Ehrlich, Henry. Writing Effective Speeches. Marlowe, L994.
- Carnegie, D. How To Develop Self- Confidence & Influence people by Public speaking. Vayu Education India. New Delhi.
- Carnegie, D., J. Berg Esenwein. The Art of Public Speaking. Maple Press.
- Ramteke, Sourabh. The Art of Effective Public Speaking. Notion Press.
- http://www.presentationhelper.co.uk/
- www.ehow.com/articles 3152public-speaking
- www.en.wikipedia.org/wiki/public-speaking
- www.speaking-tip.com

米

米

******************* 米

Skill Oriented Course Developed by:

Dr. Vishnu Pandurang Shikhare

Professor

IC/Dean, Faculty of Interdisciplinary

Studies

PAH Solapur University, Solapur

NAAC/IQAC Coordinator

M.Sc. (Physics)

M.B.A

M.Ed. (Educational Technology)

Ph.D. (Education) SET (Education) NET (Education)

Shri Shivaji Shikshan Prasarak Mandal's College of Education, Barshi -413411

Mobile: 09527170461

Email: vishnu.shikhare@gmail.com Office Phone: 02184-222569 Office Fax: 02184-223114

Office Mail: bedbarshi@yahoo.com

Dr. Parmeshwar Abhangrao Patil Assistant Professor

M.A. (History) M.A. (English)

M.Ed. (Teacher & Environmental

Education)

Ph.D. (Education) SET (Education)

Shri Shivaji Shikshan Prasarak Mandal's College of Education, Barshi -413411

Mobile: 09890627179

Email: parmeshwarpatil38@gmail.com

Office Phone: 02184- 222569 Office Fax: 02184-223114

Office Mail: bedbarshi@yahoo.com

[Type text] ******************* 米 PUNYASHLOKAHILYADEVIHOLKAR SOLAPUR UNIVERSITY, 米 **SOLAPUR** ************* Skill Oriented Course w.e.f. 2021 - 22 Title of the Course: Psychological Testing and Assessment Eligibility of the course : B.Ed. Semester - III Total credit of the course : 04 Credit Total marks of the course : 100 Marks Weightage to practical work (marks) : 80 Marks Weightage to Theory work (marks) : 20 Marks Duration of the course **: 12 weeks (60 Hours) Aim of the course:** To develop the skillful and Enrich psychological testing administrator. **Learning Outcomes:** After successful completion of this course, the students will be able to: 1. Clarify the concept of Psychological testing. 2. Justify the Difference between Psychological Assessment and Psychological Testing. 3. Elaborate the Purpose and Characteristics of a Good of Psychological Testing. 4. Justify Types or classification of Psychological Tests. 5. Clarify concept of psychology test manuals and Validity, reliability of psychology tests. 6. Elaborate administration and scoring system of psychological testing. ********** 7. Clarify Verbal, non-verbal, performance psychological tests and Explain Role of Administrator in Psychological test application. 8. Administered the different psychological tests. 9. Prepare the psychological test report and Give Feedback & counseling after psychological testing. 10. Create or develop the skills essential for Psychological testing. **Course Content:** Module 01: Fundamentals of Psychological testing Meaning of Psychological Testing Difference between Psychological Assessment and Psychological Testing Purpose of Psychological Testing Characteristics of a Good Psychological Test

Module 02: Understanding the Psychological testing process

- Types or classification of Psychological Tests
- Psychology Test Manuals: concept
- Validity and reliability of psychology tests

PUNYASHLOK AHILYADEVI HOLKARSOLAPUR UNIVERSITY, SOLAPUR

Page 70

米	米	兴	***********************
米	•	•	Administration and scoring of Psychological testing

- Administration and scoring of Psychological testing
- Interpretation and conclusion of Psychological tests

Module 03: Assessment of Psychological tests

- Different Verbal Psychology tests
- Different Non-Verbal Psychology tests
- Different Performance Psychology tests
- Cognitive, Emotional, Behavioral and Executive functioning ability Testing
- Role of Administrator in Psychological test application

Module 04: Report writing of Psychological tests

- Ethics in Psychological testing
- Preparation of report of psychological tests
- Use of Technology in Psychological testing
- Feedback and counseling after psychological testing

List of the Psychology Tests: Following test are used by teacher educator for implementation of the skill oriented course.

Sr. No.	Verbal / Non verbal Tests	Performance Tests
01	Interest Inventory: Palsane	Alexander Pass along Test:
		Intelligence
02	Study habit Inventory: Palsane	Whipple"s Cards: Imagination
03	Adjustment Inventory: Palsane	Kamat"s Cards
04	Scientific Aptitude test: k.k.Aggarwal	Bhatia"s Block Design Test
05	Teacher Value Inventory: S.P. Ahluwalia	Koh"s Block Design Test
06	Creativity Test: Paasi	Minsota Block Packing Test
07	Non verbal group Intelligence test: A.O. Impisungha	Kamat"s Cards
08	Mental Health Check list: P. Kumar	
09	Self Confidence Inventory: Gupta	
10	Reasoning ability test: I.N. Dubey	
11	Social Intelligence test: N.K. Chaddha & Usha Ganesan	
12	Education Aspiration Inventory: Pradeep Kumar	
13	Logical Thinking Test: S. Tiwari & S. Kumar	
14	Computer attitude test: Taheera Khatun & Manik Sharma	
15	Teaching Aptitude Test: Jai Prakash & R.P. Shrivastava	
16	Problem solving test: Paasi & Usha Kumar	
17	Socio Economic status scale: Bharadwaj	
18	Emotional Intelligence test: Hyde Pethe & Dhar	
19	Anxiety scale: A. Kumar	
20	Personality test: Medha Kumthekar	

米

*

* Teacher educator also may be uses different psychology tests as per availability. This list is justfor reference.

Course Lay out

Week	Content	Place	Hours
Week 01	Meaning of Psychological Testing	Classroom	
	• Difference between Psychological Assessment and		05
	Psychological Testing		
Week 02	Purpose of Psychological Testing	Classroom	05
	• Characteristics of a Good Psychological Test		
Week 03	Types or classification of Psychological Tests	Educational	
	Psychology Test Manuals: concept	Psychology	05
	 Validation and reliability of psychology tests 	Laboratory	
Week 04	Administration and scoring of Psychological testing	Educational	05
	• Interpretation and conclusion of Psychological tests	Psychology	
	Different Verbal Psychology tests	Laboratory	
Week 05	Different Non-Verbal Psychology tests	Educational	
	Different Performance Psychology tests	Psychology	05
	Cognitive, Emotional, Behavior and Executive	Laboratory	
	functioning ability Testing		
	• Role of Administrator in Psychological test		
	application		
Week 06	Ethics in Psychological testing	Educational	
	• Preparation of report of psychological tests	Psychology	05
	• Use of Technology in Psychological testing	Laboratory	
	• Feedback and counseling after psychological testing		
Week 07	Demonstration by Teacher Educator	Educational	
	• Actual Administration of Test 01& 02	Psychology	
	• Assessment of Test 01& 02	Laboratory	05
	• Preparation of report Test 01& 02		
	• Feedback Demonstration of Test 01 & 02		
Week 08	Demonstration by Teacher Educator	Educational	
	• Actual Administration of Test 03 & 04	Psychology	
	• Assessment of Test 03 & 04	Laboratory	05
	• Preparation of report Test 03 & 04		
	• Feedback Demonstration of Test 03 & 04		
Week 09	Demonstration by Teacher Educator	Educational	05
	• Actual Administration of Test 05 & 06	Psychology	

PUNYASHLOK AHILYADEVI HOLKARSOLAPUR UNIVERSITY, SOLAPUR

Page 72

米

米米	******	****	****
*	• Assessment of Test 05 & 06	Laboratory	*

	Assessment of Test 05 & 06	Laboratory	
	• Preparation of report Test 05 & 06		
	• Feedback Demonstration of Test 05 & 06		
Week 10	Demonstration by Teacher Educator	Educational	
	Actual Administration of Test 07& 08	Psychology	
	• Assessment of Test 07& 08	Laboratory	05
	• Preparation of report Test 07& 08		
	Feedback Demonstration of Test 07& 08		
Week 11	Practice and revision of administration & assessment	Educational	
	of tests under the supervision of educator.	Psychology	05
	• Evaluation Process includes:	Laboratory	03
	11. Practical Activity		
Week 12	Evaluation Process includes:	Educational	
	12. Practical Activity	Psychology	05
	13. Viva Voce	Laboratory	03
	Theory Test or exam	Classroom	

Evaluation system or process of the course:

Sr.	Course Nature Particular		Marks					
No.								
01	Theory course	MCQ test at the end of the course	20					
02	Practical Activity evaluation	Verbal or Non-verbal Test						
		Administration, Assessment	60					
		(any Six test)						
03	Practical Activity evaluation	Performance Test						
		Administration, Assessment	10					
		(any one test)						
04	Viva Voce	Viva Voce related to Practical	10					
		Activity	10					
	TOTAL MARKS							

References:

- Aiken, L.R. (1985) Psychological Testing and Assessment Bestion-Allwyn and Bacon.
- Bower, G.M. (1986) The Psychology of Learning and Motivation, Academic Press.
- Crow and Crow, (1963) Educational Psychology, Eurasia, New Delhi.
- Dandekar, W.N. (1970) Fundamental of Experimental Psychology, 3rd ed. MoghePrakshan, Kolhapur.
- Hillgard, Ernest R.(1975) Introduction of Psychology, 6th ed. Harecourt, NewYork.

 http://lib.oup.com.au/he/psychology/s https://www.magadhuniversity.ac.in/d 	56789/21246/1/Unit-1.pdf delines-psychological-assessment-evaluation.pdf amples/shum_psychologicalassessment_sample.pdf lownload/econtent/pdf/Psychological%20test%20-	
%20Preety%20Shekhar.pdf		
Skill Oriented Course De	eveloped by:	
Prof. Dr. Ashwin Kailas Bondarde	Dr. Smt. Lata Vishnu Bamane	
Professor and HOD	Associate Professor	
NAAC/IQAC Coordinator M.Sc. (Organic Chemistry)	M.A. (Marathi)	
M.A. (Psychology)	M.A. (English)	
M.Ed. (Educational Technology)	M.Ed. (Management and Administration)	
Ph.D. (Education) NET (Education)	Ph.D. (Education)	
(,	SET (Education)	
Shri A.P.D.J. Pathashala's	D. D. D. Davanand Callege of Education	
Kasturbai College of Education & Research Centre, Solapur - 413006	D. P. B. Dayanand College of Education, Solapur - 413002	
Mobile: 09960 194 507	Mobile: 09860 201 199	
Email: ashwin.bondarde@gmail.com	Email: bamanelv@gmail.com	
Office Phone: 0217-2651705 Office Fax: 0217-2391744	Office Phone: 0217- 2373237 Office Fax: 0217- 2728900	
Office Mail: kcesolapur@gmail.com	Office Mail: dcesolapur@gmail.com	

Skill Oriented Course w. e. f. 2021 - 22

Title of the Course: Technology Embedded Teaching

• Eligibility of the course : **B.Ed. Semester-III**

Total credit of the course
 Total marks of the course
 Weightage to practical work (marks)
 204 Credit
 100 Marks
 80 Marks

• Weightage to Theory work (marks) : 20 Marks

• Duration of the course : 12 weeks (60 hours)

Aim of the course: To develop the skillful and enrich Technology Embedded Teacher.

Learning Outcomes: After successful completion of this course, the students will be able to:

- 1. Explains the concept of Computer Network and internet
- 2. Clarify the types, uses of Browser
- 3. Understand meaning, elements and types of Multimedia.
- 4. Be getting acquainted with developing multimedia and E-learning.
- 5. Be getting acquainted with mobile learning and learning Management Systems.
- 6. Understand the concept and use of Wiki, Blog, and Social Network.
- 7. Understand the role of ICT in Assessment.
- 8. Preparing a tool for creating e-portfolio.
- 9. Understand the ways of creating electronic Content.
- 10. Understand the use of various Google Apps.
- 11. Understand the use of various online learning platforms.

Course Content:

Module 01: Computer – Network, Internet Software

- Computer Network LAN, WAN.
- Internet Concept, Accessing, Navigating, Searching, Selecting, Evaluating, Saving and Bookmarking Safe Practices.

- Browser Types, Uses, Plug-in and Extensions, Search Strategies.
- Application Software and its educational applications, PDF Creator.

PUNYASHLOK AHILYADEVI HOLKARSOLAPUR UNIVERSITY, SOLAPUR

Page 75

米

******************* 米 *************

Module 02- Multimedia and E-Learning

- Multimedia-Meaning, Elements, Types.
- Developing Multimedia, Tools for Creating and Using Multimedia.
- E-learning-Concept and Characteristics, Tools & Technologies.
- Mobile learning, Learning Management Systems (LMS)

Module 03: ICT in Practice Lesson and Assessment

- Wiki, Blog, creating you tube channel, Social Network.
- Constructivist Learning and ICT, Project Based Learning, Virtual Field Trip.
- Role of ICT in Assessment, Computer Assisted Assessment.
- Tools for creating e-portfolio, Advantages of e-portfolio.

Module 04: E-Content & Teacher Professional development

- Electronic Content- Designing and Development, Audio and Video-Creating and Editing. (OBSstudio)
- Google Apps- Google form, Google Classroom, Google site.
- Teacher Professional Development Concept, Online Learning Platforms -MOOCs, SWAYAM, Social Media, Web-conferencing.
- Online videos/Teaching channels, Teacher Portfolio, Teleconferencing EDUSAT Experiment.

List of Activities:

Following activities should be conducted by teacher educator for implementation of the skill oriented course

Sr. No	Activity	1
1	Preparation of a power point presentation using online and offline references on a school	1
	topic and Create PDF document through various PDF creator.	
2	Developing a multimedia e-content for any school subject.	1
3	Create multimedia presentation on any topic in education	Ī
4	Online Interview of computer hardware engineer/ICT specialist regarding Hardware	
	planning, evaluation, maintenance and up gradation	
5	A critical study of some e-learning courses and enrolling and completing some free e-	Ì
	learning courses	
6	LMS experience- hands on various features of LMS	Ì
7	Creating account in wiki space/Wikipedia/media wiki and adding/editing content	

PUNYASHLOK AHILYADEVI HOLKARSOLAPUR UNIVERSITY, SOLAPUR

Page 76

米

米米

米

8	Developing an educational blog in www.blogger.com, or www.edublog.com
9	Create you tube channel and upload your educational videos.
10	Use ICT for Constructivist Learning and Project Based Learning by selecting any topic.
11	Field visit to the EDUSAT or other ICT center and take part in teleconferencing
12	Organize web conferencing using Skype/Google+
13	Developing an electronic assessment portfolio
14	Preparation of an evaluation tool / Feedback form for online registration/feedback, Google
	form and Google Classroom with carrying various educational activities.
15	Prepare a list of Educational websites, Research papers etc. that are useful in Education.
16	Collection of e-resources and Reporting. (Text- Books, Articles, Reports, Theses; Audio
	and Video files related to education).

Course Lay out

Week	Content	Place	Hours
01	Computer Network – LAN, WAN.	Classroom	
	• Internet – Concept, Accessing, Navigating, Searching,	ICT Lab.	05
	Selecting, Evaluating, Saving and Bookmarking Safe		
	Practices.		
02	Browser -Types, Uses, Plug-in and Extensions, Search	Classroom	
	Strategies.	ICT Lab	
	Application Software and its educational applications,		
	PDF Creator.		05
	Any Relevant activity-Planning, Execution, Report and		
	Feedback.		
	1. Preparation of a PPT		
03	Multimedia-Meaning, Elements, Types.	Classroom	
	Developing Multimedia, Tools for Creating and Using	ICT Lab.	
	Multimedia.		
	Any Relevant activity-Planning, Execution, Report and		05
	Feedback.		
	2. Developing a multimedia e-content for any school subject.		
	3. Create multimedia presentation on any topic in education		
04	E-learning-Concept and Characteristics, Tools	Classroom	
	&Technologies.	ICT Lab	
	Mobile learning, Learning Management Systems (LMS)		
	Any Relevant activity-Planning, Execution, Report and		05
	Feedback.		
	4. Online Interview of computer hardware engineer/ICT		
	specialist		

*

米

米 米

	5. A critical study of some e-learning courses		
	6. LMS experience- hands on various features of		
05	Wiki, Blog, creating you tube channel, Social Network.	Classroom	
	Any Relevant activity-Planning, Execution, Report and	ICT Lab	
	Feedback.		
	7. Creating account in wiki space/Wikipedia/media wiki		05
	8. Developing an educational blog		
	9. Create you tube channel and upload your educational		
	videos.		
06	• Constructivist Learning and ICT, Project Based Learning,	Classroom	
	Virtual Field Trip.	ICT Lab	
	Any Relevant activity-Planning, Execution, Report and	Field visit	
	Feedback		05
	10. Use ICT for Constructivist Learning and Project Based		
	Learning		
	11. Field visit to the EDUSAT or other ICT center		
	12. Organize web conferencing using Skype/Google+		
07	Role of ICT in Assessment, Computer Assisted	Classroom	
	Assessment.	ICT Lab	
	Tools for creating e-portfolio, Advantages of e-portfolio		05
	Any Relevant activity-Planning, Execution, Report and		
	Feedback		
	13. Developing an electronic assessment portfolio		
08	• Electronic Content- Designing and Development, Audio	Classroom	
	and Video-Creating and Editing. (OBS studio)	ICT Lab	
	Google Apps- Google form, Google Classroom, Google		0.5
	site		05
	Any Relevant activity-Planning, Execution, Report and		
	Feedback 14. Preparation of an evaluation tool / Feedback form		
00		Classroom	
09	• Teacher Professional Development – Concept, Online Learning Platforms -MOOCs, SWAYAM, Social Media,	Classroom ICT Lab	
	Web-conferencing	1C1 Lau	
	Any Relevant activity-Planning, Execution, Report and		05
	Feedback		05
	15. Prepare a list of Educational websites, Research papers		
	etc. that are useful in Education.		

10	Online videos/Teaching channels, Teacher Portfolio,	Classroom	
	Teleconferencing – EDUSAT Experiment.	ICT Lab	
	Any Relevant activity-Planning, Execution, Report and		05
	Feedback		
	16. Collection of e-resources and Reporting. (Text- Books,		
YASHL	OK AHILYADEVI HOLKARSOLAPUR UNIVERSITY, SOLAPUR	Page 79	

米

	Articles, Reports, Theses; Audio and Video files related to education).		
11	 Practice and revision of all assessment of Activities under the supervision of teacher educator. Evaluation Process includes: 14. Practical Activities 	Classroom ICT Lab	05
12	 Evaluation Process includes: 15. Practical Activities 16. Viva Voce 	Classroom ICT Lab	05
	Theory Test or exam	Classroom	

Evaluation system or process of the course:

Sr.	Course Nature	Particular	Marks
No.			
01	Theory course	MCQ test at the end of the course	20
02	Practical Activity evaluation	Any Seven Activities	70
03	Viva Voce	Viva Voce related to Practical Activity	10
	100		

References:

- 1. Mishra R.C.(2009), Teaching of information technology, APH pub. Corp., New Delhi.
- 2. NCTE (n. d.) X-Pdite Towards Excellence in Education, Handbook for Teacher Educators
- 3. Ram, B. (2001). *Computer Fundamental Architect and Organization* (3rd Ed.) New Delhi: New AgeInternational Publications.
- 4. Rao, D. B. (2001), Information technology, Discovery pub. Delhi.
- 5. Shankar, T. (2008), Methods of teaching information technology, crsscent pub. Corp., New Delhi.
- 6. Sinha, P. K. (2010). Computer Fundamentals. (4th Ed.) New Delhi: BPB Publications.
- 7. Spencer, D. D. (1998). *The Illustrated Computer Dictionary*. (3rdEd.) New Delhi: Universal BookStall.
- 8. Yadav, D.S. (2008). *Foundation of Information Technology* (3rd Ed.) New Delhi: New Age International Publications.
- 9. ICT in Education-An online course available at ICT in Education accessed on 4thJan, 2016
- 10. Methodology of Multimedia Production. (n.d.). Retrieved January 5, 2016, from http://www.ignca.nic.in/clenf180.htm

11. https://www.boundless.com/education/textbooks/boundless-education-textbook/working-with-students-4/teaching-strategies-21/project-based-learning-67-12997/

- 12. http://www.edci.purdue.edu/ertmer/docs/PBL Resources.PDF
- 13. e-Learning Standards Course Avenue available at www.courseavenue.com/e-learning-standards accessed on 19th Jan, 2016
- 14. Free and Open Source Authoring Tools for e-Learning-eFront Blog available at http://www.efrontlearning.net/blog/2010/10/open-source-authoring-tools-for-e.html accessed on 19th Jan, 2016

Skill Oriented Course Developed by:

Prof. Dr. Kisan Jijaba ShindeProfessor NAAC/IQAC Coordinator

M.Sc. (Mathematics) M.A. (Psychology)

M.Ed. (Experimental Psy.& Edu. Stats)Ph.D. (Education)

SET (Education)

米米

米

D. P. B. Dayanand College of Education, Solapur – 413002

Mobile- 8999634591

Email: kisanjshinde@gmail.comOffice Phone: 0217-2373237

Office Mail: dcesolapur@gmail.com

Dr. Vilas Bhanudas BandgarAssistant Professor NAAC/IQAC Coordinator

M.Ed. (Educational Technology)Ph.D. (Education)

SET (Education)

M.A. (Geography)

Uma Shikshanshastra Mahavidyalaya (B.Ed)Pandharpur- 413304.

Mobile: 09860845730

Email:vilasbandgar@gmail.comOffice Phone: 02186- 225500

Office Fax: 02186- 225500.

Office Mail:umbed1@rediffmail.com

************* 米 Two Year B.Ed. CBCS Pattern Syllabus from 2024 米 米 **Engagement with the Field** ****** Semester-III ****** **Appendix C-01 Practice Teaching and Internship** क्रेडिट - 06 कालावधी: 330 तास गुण- 150 उद्दिष्टे छात्राध्यापकास..... १. विद्यार्थ्यांना सलग पाठ व चाचणी घेण्यास मदत करणे. २. विद्यार्थ्यांना आशययुक्त अध्यापन पध्दतीने प्रत्येक अध्यापन पध्दतीचे प्रत्येकी दोन पाठ घेवून 米 ******* परिणामकारकता तपासण्यास मदतकरणे. ३. विद्याथ्यांनी घेतलेल्या चाचणीतून प्रत्याभरण घेण्यास मदत करणे. ४. विद्यार्थ्यांना अभ्यासनुवती उपक्रम घेण्यास मदत करणे, ५. विद्यार्थ्यांना अध्यापन पध्दतीशी संबंधित प्रात्यक्षिक राबविण्यास मदत करणे, ६. आय.सी.टो. वर आधारित पाठ घेण्यास मदतकरणे. ७. विद्यार्थ्यांना शेक्षणिक साधन निमिती करून पाठ घेण्यास मदत करणे. ****** ८. सांघीक अध्यापन/सहकार्यात्मक अध्यापन/ क्रमान्वित अध्ययन /प्रोजेक्ट बेस्ट अध्ययनद्वारे पाठ घेण्यास मदत करणे. ९. एका विद्यार्थ्यांचा व्यक्ती अभ्यास करून त्याचे संकलित नोंदपत्रक तयार करणे. १०. विद्यार्थ्यांना विविध उपक्रमाचे आयोजन, नियोजन, जबाबदारी, भूमिका येणारे अडथळे, पर्यायी 米 व्यवस्था याविषयी माहिती घेण्यास मदत करणे. ११. पेपर निहाय प्रात्यक्षिक पूर्ण करण्यास मदत करणे: 米 米 छात्रसेवाकाल स्वरूप 米 १) पाठसंख्या:- या छात्रसेवाकाल १६ सराव पाठ पेणे. ------ ८**० गुण,** 米 米 २) पाठाचे प्रकारः सराव पाठांचे गुण सराव पाठांच्या १५० गुणां पैकी दिले जातील 米 米 *** १. शालेयस्तरावरील विषयाचे **आशययुक्त अध्यापन पध्दतीनुसार प्रत्येकी २** याप्रमाणे याप्रमाणे दोन अध्यापनपध्दतीचे ४ पाठ घेणे, 米 米 PUNYASHLOK AHILYADEVI HOLKARSOLAPUR UNIVERSITY, SOLAPUR Page 82 ******************

米	米米米	米	米	米	米	米	米	米	米	米	米	米	米	米	米	米	米	米	米	米	米	米	米	米	
米	[13pc text]																							米	

- २. शालेयस्तरावरील विषयाचे **अध्यापन पध्दतीनुसार प्रत्येकी ४ सलग सराव पाठ** याप्रमाणे दोन अध्यापनपध्दती 米 ८ पाठ घेणे. 米
- ३. शालेयस्तरावरील विषयाचे अध्यापन पध्दतीनुसार प्रत्येकी २ आय.सी.टी. तंत्रज्ञानाचा वापर करुन पाठ
- घेणे. याप्रमाणे दोन अध्यापनपध्दतीचे ४ पाठ पेणे.

米

米

米

米

米

米

米

米

米

छात्रसेवाकाल प्रात्यक्षिक स्वरूप : [7 प्रात्यक्षिके- 7x 10 गुण = 70 गुण]

पुढील पैकी सर्व उपक्रम या छात्र सेवाकालात राबवावेत. या उपक्रमाचे विद्यार्थ्यांची उपस्थिती, सहभाग, पूर्वनियोजन व तयारी, उत्स्फूर्तता, अहवाल लेखन, सादरीकरणास गुण द्यावेत. (एकूण गुण 70)

米 सहभाग, पूर्वनियोजन व तयारी, उत्स्फूर्तता, अहवाल लेखन, सादरीकरणास 10 पैकी गुण द्यावेत. (एकूण गुण: 70

- १. भाषिक कौशल्य विकसनासाठी इ. ५वी ते ९ वी च्या एका वर्गासाठी योग्य उपक्रमाची आवश्यक निवड करून त्याचे नियोजन करावे. उपक्रमाची कार्यवाही करून उद्दिष्टे, नियोजन, पूर्वतयारी, अंमलबजावणी, यशस्वीता व मिळालेले प्रत्याभरण यावर अहवाल लिहावा .उपक्रम राबविताना उपक्रम निवड ,कार्यवाही याबाबत आवश्यकतेनुसार मार्गदर्शकानी सूचना द्याव्यात.
- २. प्रोजेक्ट बेसड़ लर्निंग/सांघीक अध्यापन /सहकार्यात्मक अध्यापन/आय सी टी वर आधारित पाठाचेनियोजन करण्यासाठी इयत्ता ५ वी ते ९ वी पर्यंतचा वर्ग निवडावा व गटनिहाय किंवा पाठ घेवून त्यावर आधारित कृ लिहावा. शाळेतील एका अनुभवी शिक्षकांच्या पाठाचे निरिक्षणकरणे,तसेच सहाध्यायाच्या पठाचे निरीक्षण करणे व त्यांच्या योग्य नोंदी करणे.
- ३. समाज सेवा/आर.एस. पी./ गर्ल र्गाईड /स्काउट/आपत्ती व्यवस्थापन या बावत एका उपक्रमाचे आयोजन करून कार्यवाहीचा वृत्तांत लिहिणे,
- ४.विद्यार्थी शिक्षकांनी एका अभ्यासनुवर्ती उपक्रमांचे नियोजन करावे. सहा आठवडयाच्या शालेय अनुभवाच्या कालावधीत येणारे विशेष दिन, दिनविशेष यांचे ही आयोजन करता येईल. अभ्यासनुवती उपक्रमाचा उद्देश, पूर्वतयारी, नियोजन, कार्यवाही यशस्वीरित्या यावर अनुभव वृत्तांत लिहावा,

PUNYASHLOK AHILYADEVI HOLKARSOLAPUR UNIVERSITY, SOLAPUR

Page 83

米

米

米

米

米

米

米

米

米

米

米

米

米米

米 ***********

米 ************** 米 米 ५. शाळेतील एका विद्यार्थ्यांचा व्यक्ती अभ्यास करून त्याचे संकलित नोंदपत्रक तयार करावे. 米 米 ६.. शाळेतील एका वर्गासाठी सर्वकष सातत्यपूर्ण मूल्यमापन साधनांपैकी एक साधनांची निवड करावी, 米 एका वर्गातील विद्यार्थ्यांचे साधनाद्वारे मूल्यमापन करून अहवाल लेखन करावे. ************* ७. आपल्या अध्यापनपध्दतीनुसार अवांतर माहिती कौशल्य विकासासाठी राबविण्यात येणा-या एका उपक्रमाची निवड करा व प्रत्यक्ष कार्यवाही करून त्यावर अहवाल लिहावा 米 米 米 米 **※** *** 米 Page 84 ***********

Appendix C-02: Content cum Methodology Workshop (CCM)

आशययुक्त अध्यापन पध्दती कृतिसत्र

क्रेडिट -१ गुण-२५ कालावधी : ३० तास

उद्दिष्टे : छात्राध्यापकास....

- १. आशययुक्त अध्यापन पध्दतीची संकल्पना समजावूनघेण्यास मदतकरणे.
- २. अध्यापन विषयी संरचनातयारकरण्यास मदतकरणे.
- ३. आपल्या विषयाच्या अभ्यासक्रमाचे स्वरूप समाजवूनघेणे.
- ४. आपल्या विषयाच्या पाठयक्रमाचे विश्लेषण करण्यास मदतकरणे.
- ५. आपल्या विषयाच्या पाठयपुस्तकाचे विश्लेषण करण्यास मदतकरणे.
- ६. आशय व अध्यापन पध्दतीचा अतूट संबंध समजावूनघेण्यास मदतकरणे.
- ७. आपल्या विषयाच्या अभ्यासक्रमाचे स्वरूप समजावृनघेणे.
- ८. आशययुक्त अध्यापन पध्दतीनुसार पाठिनयोजनकरण्यास मदत करणे.

कोर्स १०, ११ मधील आशययुक्त अध्यापनासंबंधित आशय कार्यशाळेत व्याख्यानाद्वारे पूर्ण करण्यात यावा.आशययुक्त अध्यापनावरील घटकविविध पध्दतीच्या पेपरमध्ये आहेत. हे घटक स्वतंत्रिरत्या शिकविण्याऐवजी कृतिसत्रातृन पूर्ण करावेत. कृतिसत्र चार दिवसाचे असावे. यामध्ये आशययुक्त अध्यापन, संबोध, अध्यासक्रम, पाठयक्रम, पाठयपुस्तक, वा आशय विश्लेषण व आशययुक्त अध्यापनाचे पाठांचे नियोजन यांवर व्याख्याने आयोजित करावीत. व्याख्यानांतर तत्संबधी प्रात्यक्षिके पूर्ण करावीत. आशययुक्त अध्यापनाच्या पाठांचे मार्गदर्शन यांच कालावधीत द्यावयाचे असून प्रत्यक्ष पाठ सराव पाठशाळेत वास्तव परिस्थितीत सेयोनुसार पूर्णकरूनध्यावेत आशययुक्त अध्यापन पध्दतीनुसारएक आशय दोन पध्दतीनेदोन वेगवेगळी पाठ टाचणे काढावीत परंतु प्रत्यक्षातएकूणदोन पाठध्यावेत व ते सरावपाठात अंतर्भूत करावेत. (प्रत्येक अध्यापन पध्दतीचा एक असे एकूण दोन)

मूल्यमापन -या कृतिसत्राचे मूल्यमापन पुढील निकषाद्वारे करावे.

अ.न.	मूल्यमापन निकष	गुण
१	कार्यशाळेतील सहभाग	4
7	विषयाची संरचना	4
3	पाठयक्रम विश्लेषण	
8	पाठयपुस्तक विश्लेषण	१०
4	आशय विश्लेषण	
દ્દ	पाठटाचण -आशययुक्त अध्यापन पध्दती-१	4
9	पाठटाचण -आशययुक्त अध्यापन पध्दती-२	
	एकूण	२५

*

Appendix C-03: Evaluation Workshop

मुल्यमापन कृतिसत्र

क्रेडिट -१ गुण-२५ कालावधी : ३० तास

उद्दिष्टे : छात्राध्यापकास....

- १. शैक्षणिक मृल्यमापन संकल्पना समजून घेण्यास मदत करणे.
- २. वार्षिक नियोजन, घटकनियोजन, कृतिपत्र नियोजन या विषय अध्यापनाशी निगडित बाबी समजण्यास मदत करणे
- बी. एड्. अभ्यासक्रमातीलिनवडलेल्या दोन अध्यापन पध्दतीशी संबंधित माध्यिमक स्तरावरीलदोन शालेय विषयातील वार्षिक नियोजनकरण्यास मदत करणे.
- ४. बी. एड्. अभ्यासक्रमातील निवडलेल्या दोन अध्यापन पध्दतीशी संबंधित माध्यमिक स्तरावरीलदोन शालेय विषयातील दोन घटकांचे नियोजन करण्यास मदत करणे.
- ५. बी. एड्. अभ्यासक्रमातीलनिवडलेल्या दोन अध्यापन पध्दतीशी संबंधित माध्यमिक स्तरावरील दोन शालेय विषयातील दोन घटकांची कृतिपत्र करण्यास मदत करणे.
- ६. कृतिपत्र प्रत्यक्ष वर्गावर उपयोगकरण्यास मदतकरणे.

कालावधी : १० तास

प्रात्यिक्षकासाठी पूर्वाश्यक तात्विक भाग : मूल्यमापन, संकल्पना, उद्दिष्टे, स्पष्टीकरणे, अध्ययन अनुभव, मूल्यमापन साधनेइ. या तात्विक भागाची व्याख्याने झालेली असावीत.

प्रात्यक्षिक आवश्यक प्रणाली : शालेय पाठयक्रम, शालेय पाठयपुस्तके, मूल्यमापनावरील संदर्भ पुस्तके, शिक्षक हस्तपुस्तिका,नियोजनाचे छापील नमने, इ.

प्रशिक्षणकार्यक्रमाचा आशय व नियोजनः

आयोजनः मूल्यमापनाशी निगडीत असा घटक प्रत्येक विषय अध्यापनपध्दतीत आहे. हा घटककृतिसत्राद्वारेशिकवायचा असून यासाठी चार दिवसाचे कृतिसत्र आयोजित करावे यामध्ये वार्षिक नियोजन, घटक नियोजन, कृतिपत्र, यावर पाच व्याख्याने घेण्यात यावीत व व्याख्यानानंतर गटवार आपआपल्या विषयांचे प्रात्यक्षिक काम पूर्ण करून घ्यावे.

मूल्यमापन- या कृतिसत्राचे मूल्यमापन पुढील निकषाद्वारे करावे.

अ.न.	मूल्यमापन घटक	गुण
8	कार्यशाळेतील सहभाग	ч
2	वार्षिक नियोजन	4

3	घटकनियोजन	٥
8	कृतिपत्र	9
	एकूण	રવ
()4	300000	
	.APUR UNIVERSITY, S	

米

米

米

米

米

米

米

米

米

米

米米

Two Year B.Ed. CBCS Pattern Syllabus from 2024

Appendix C-04:- Creaction of Action Research Design Workshop कृतिसंशोधन आराखडा निर्मिती कार्यशाळा

क्रेडिट -१ गुण-२५ कालावधी ६० तास

उद्दिष्टे :-छात्राध्यापकास,

- १. कृतिसंशोधनाचे स्वरूप, वैशिष्टये, महत्व समजण्यास मदत करणे.
- २. कृतिसंशोधनाच्या विषय निश्चितीची क्षेत्रे समजावून देणे,
- ३. कृतिसंशोधन आराखड्याचे टप्पे व प्रत्येकाचे महत्व समजावून सांगणे,
- ४. कृतिसंशोधन आराखडा तयार करून घेणे,
- ५. कृतिसंशोधन आराखडा मूल्यमापनासाठी सादर करणे,

योग्य कालखंड तृतीय सत्रातील शालेय अनुभवापूर्वी कृतिसंशोधनपर आधारित उद्बोदन सत्र पूर्ण करावे, छात्राध्यापकांनी तृतीय सत्रातील शालेय अनुभवाच्या पहिल्या आठवडयात समस्यानिश्चित करुन संशोधन आराखडा तयार करावा, छात्राध्यापकांनी मागदर्शकाच्या मदतीने कृतिसंशोधन आराखडा निर्मिती काम शालेय अनुभवाच्या उर्वरित कालखंडात पूर्ण करावे,

कार्यनीतीः

१. प्रत्येक अध्यापनात पध्दतीच्या मार्गदर्शकांनी तृतीय सत्राच्या सुरुवातीला कृतिसंशोधनावरील संदर्भ पुस्तकांची यादी दयावी.

२. कृतीसंशोधनाच्या तात्विक भागावर व्याख्याने आयोजीत करावे,

米

米

米

米

米

米

米

米

३. कृतिसंशोधनाचे स्वरूप, वैशिष्टये, महत्व व गरज य	। । भागासाठी दोन घड्याळी तास द्यावेत, तसेच विष
- निश्चितीची क्षेत्रे यासाठी दोन घडयाळी तास देवून प्रशि	,
गटामध्ये बसवून या विषयाच्या मार्गदर्शकांनी प्रत्ये	के विद्याथ्यांचे विषय निश्चित करावेत.
 प्रशिक्षणार्थीचे विषय निश्चित झाल्यानंतर कृतिसं 	जोशन भागमनगानीन प्रजोक बाबीने
र. त्राराजाचाचाचाचचचामात्र्यत ज्ञारचामतर कृतित व्यवस्थित विवेचन करण्यासाठी तासिका किंवा घ	
५. वरील सर्व बाबी प्रशिक्षणार्थीच्या लक्षात आल्य	ानंतर कच्चा आराखडा लेखन करून घ्यावे.
و برجائم عوست بوم المستر بينام المرام أو الم	anner anner ander arran
६. प्रत्येक अध्यापन पध्दतीच्या मार्गदर्शकांनी कच्चा समजावून द्यावेत व त्यानंतर कृतिसंशोधनाचा पक्क	G
७. कृतिसंशोधन आराखडा व कार्यशाळा अहवाल र	स्वतःच्या हस्तक्षरामध्येच लिहून घ्वावा
कृतिसंशोधन प्रकल्प मूल्यमापनः	
१. कृतिसंशोधन विषय व उद्दिष्टये निश्चिती कार्यवाही	५ गुण
	·
२. कृतिसंशोधन पध्दती, साधने निवड कार्यवाही	५ गुण
2 -0:-2	. —
३ .कृतिसंशोधन आराखडा निश्चिती व सादरीकरण -	१० गुण
४. कृतिसंशोधन आराखडा अहवाल लेखन कार्यवाही	५ गुण
	एकूण२५ गुण
SHLOK AHILYADEVI HOLKARSOLAPUR UNIVEI	RSITY, SOLAPUR Page 89

Appendix C-05 : आरोग्य व शारीरिक शिक्षण

(Physical and Health Education)

शारीरिक क्षमता चाचणी

क्रेडिट -१ गुण-२५ कालावधी : ५० तास

उद्दिष्टेः छात्रध्यापकास.....

- १. शारीरिक क्षमता चाचणी मध्ये सहभागी होण्यास मदत करणे.
- २. योगा, प्राणायम, सूर्यनमस्कार संबंधीची प्रात्यक्षिकात सहभाग होण्यास मदत करणे.
- इ. योगा, प्राणायम, सूर्यनमस्कार व खेळ इत्यादी माध्यमातून आरोग्यपूर्ण जीवन जगण्यास मदत करणे.
- ४. शारीरिक, मानसिक, भावनिक बुध्दिमत्तेचा विकास करणे.

Physical Efficiency Test: (At the end of Sem –III) Physical Efficiency Test will be organized at the end of semester III. There will be separate- physical efficiency tests for men and women candidates. In each test, there will be eight items out of which any five items are to be selected by the candidates. The items in the tests are given-below.

1]

Group-B (Any Two Asnas)	
10 Marks	
Padmasana	
Bhujangasana	
Tadasana	
Vajrasana	

The candidate reaching the minimum standard prescribed above will get 5 marks for each item. The distribution of marks ar as follows. Total marks 15 for Group-A

(For Men)

Marks	Shuttle Run - second	Medicine Ball Throw	Situps	Standing Broad Jump
5	11.21 to 11.70	7.00 to 7.99 Meter	14-16 total	1.30 to 1.49 Meter
4	11.71 to 12.20	6.00 to 6.99 Meter	11-13	1.10 to 1.29 Meter
3	12.21 to 12.70	5.00 to 5.99 Meter	8-10	0.90 to 1.09 Meter

米米米米米米米米米米米米米米米米

2	12.71 to 13.20	4.00 to 4.99 Meter	5-7	0.80 to 0.89 Meter
1	13.20 above	Below 4.00 Meter	Below 5	Below 0.80 Meter

(For Women)

Marks	Shuttle Run second	Medicine Ball Throw	Situps	Standing Broad Jump
5	13.01 to 13.50	7.00 to 7.99 Meter	11-13 total	0.90 to 0.99 Meter
4	13.51 to 14.00	6.00 to 6.99 Meter	8-9	0.80 to 0.89 Meter
3	14.01 to 14.50	5.00 to 5.99 Meter	6-7	0.70 to 0.79 Meter
2	14.51 to 15.00	4.00 to 4.99 Meter	4-5	0.60 to 0.69 Meter
1	15.00 above	Below 4.00 Meter	Below 4	Below 0.60 Meter

2] The candidate reaching the minimum standard prescribed above will get 5 marks for each item. The distribution of marks ar as follows. Total marks 10 for Group-B

योगासना करीता गुण देताना आसनाचे निरीक्षण करुन पुढील प्रमाणे गुणदान करावे.

एका आसनासाठी ५ गुण राहतील.


आसन करण्याची पध्दती-०२ गुण

आसनाची सुयोग्य स्थिती-०३ गुण

- 3. The candidate is not to compete with each other while taking part in the test
- The college should provide necessary facilities for the practice of the above items.

अहवालाची रूपरेषा : अहवाल चार विभाग असावेत.

- आरोग्य व शारीरिक शिक्षण तात्विक विभागाची माहिती : आरोग्य व शारीरिक शिक्षणाची उद्दिष्टे व महत्व, आरोग्यविषयक उदबोधनपर व्याख्यानांची माहिती.
- चोग, प्राणायम, सूर्यनमस्कार यासंबंधी तात्विक माहिती व पाच सांधिक खेळासंबिधत माहितीवर आधारित अहवाल
- ७. योग, प्राणायम, सूर्यनमस्कार यासंबंधी प्रात्यक्षिकांचे व विविध खेळांचे आयोजनअहवाल



米

米

Appendix C-06: Critical Understanding of ICT

Credits: 01 Periods: 30 Maximum Marks: 25

Internal Assessment Marks: 25 University Assessment Marks: 00

Objectives:

1. To enable student teachers to understand importance of ICT in day to day life.

- 2. To enable student teachers to acquire essential skills of ICT in order to integrate ICT in teaching, learning, evaluation, administration, teaching development & developing collaborative networks for sharing and learning in schools and colleges.
- 3. To motivate student teachers to judiciously use ICT for facilitation for their own development and development of the society.
- 4. Provide student teachers opportunities of using online and offline resources for their individual learning.
- 5. To create net savvy attitude of sharing knowledge resources for betterment of the world.
- 6. To help student teachers to construct knowledge using ICT and become a lifelong learner.
- 7. To empower student teachers to become responsible citizens of the modern technology based world.

Syllabus of the course:

Unit1: Introduction to computer fundamentals, major elements in a computer system and properties of computers.

Unit2: Application software: O. S., Microsoft Word, Microsoft Excel, Microsoft Power point its facilities and uses.

Unit3: Internet, Email- requirements, registration, benefits and limitations. Social Websites their uses & limitations. Use of various Google apps for educational purpose.

米

******************* 米 Unit 4: Microsoft Publisher and its facilities. Computer care – viruses and safety ****************** measures. **Course Evaluation:** An objective test of 10 marks on the course content. Any five of the following practical each carrying 3 marks. **Practicals:** 1. Preparation of a word document such as letter, bio-data/ CV/ resume, application, report, question paper, etc. 2. Preparation of a spreadsheet using functions and commands, diagrams / charts/ graphs 3. Preparation of a power point presentation using online and offline references on a school topic 4. Email registration and sending / receiving Email with attachment. 5. Preparation of a newsletter/ brochure / invitation card/ visiting card/ website 6. Critical evaluation of a website 7. ICT project on any one of the pertinent topic / concept assigned to the student by the teacher such as cybercrime and cyber security. 8. Preparation of a power point presentation / video presentation on observance of special day. 9. E publication of an article / report / note / research / survey. 10. Preparation of an evaluation tool / Feedback form online registration/feedback 11. Word / Excel/ DBMS file preparation on students" profile in any school / college class. 12. Organization of special lecture / guest lecture on a pertinent topic of ICT and its digital notes. 13. Video interview / organization of video conference and digital report. 14. Education blogs creation and application. 15. Creating e-group/forum for educational interaction 16. Preparing e-port folio on one"s own learning in ICT / Preparing e-port folio of Students of the B. Ed. Class PUNYASHLOK AHILYADEVI HOLKARSOLAPUR UNIVERSITY, SOLAPUR ****************

****************** 米 ************

References: (The references are suggestive. Teachers are advocated to identify, use such other and online resources. Online and web based references may be used as and when required.)

- 1. Mishra, R. C. (2009), Teaching of information technology, APH pub. Corp., New Delhi.
- 2. NCTE (n. d.) X-Pdite Towards Excellence in Education, Handbook for Teacher Educators
- 3. Ram, B. (2001). Computer Fundamental Architect and Organization (3rd Ed.) New Delhi: New Age International Publications.
- 4. Rao, D. B. (2001), *Information technology*, Discovery pub. Delhi.
- 5. Shankar, T. (2008), Methods of teaching information technology, crsscent pub. Corp., New Delhi.
- 6. Sinha, P. K. (2010). Computer Fundamentals. (4th Ed.) New Delhi: BPB Publications.
- 7. Spencer, D. D. (1998). The Illustrated Computer Dictionary. (3rd Ed.)New Delhi: Universal Book Stall.
- 8. Yadav, D.S. (2008). Foundation of Information Technology (3rd Ed.) New Delhi: New Age International Publications.

米

SEMSTER-IV

Curricular Area – A Perspectives in Education

Course BED-IV-12: Gender, School & Society (1/2)

Credits: 02 Periods: 30 Maximum Marks: 50

Internal Assessment Marks: 10 University Assessment Marks: 40

Objectives: To enable to teacher trainees

- 1. Develop basic understanding about concept as gender, sex, sexuality, gender bias genderinequality and empowerment.
- 2. Understand the gender and educational and discourse in post-independence India.
- **3.** Understanding about gender education and India.
- **4.** Understanding about gender identities and socialization practice with respect to family, school.
- **5.** Develop attitude about gender equality.
- **6.** Inculcate role of school, family and teacher to develop gender equality.
- 7. Develop an attitude about women empowerment, get knowledge about sexual harassment as an abuse, develop an attitude about changing status of women in the society

Unit 1: Basic concept about gender

- 1. Concept Gender, Sex, Masculinity.
- 2. Gender bias, Feminism
- 3. Concept Meaning of gender inequality, gender it s nature and historical background (Pre and Post Independents)
- 4. Need and importance of empowerment of women and barriers in women empowerment.

******************* *********************** ************* **Unit 2: Gender and education** 1. Gender sensitization in society and Education 2. Gender education and nation with respect to India. 3. Gender identities and socialization practices in family, school curriculum, formal and non-formal organizations. 4. Schooling of Girls for Secondary **Unit 3: Gender equality** 1. Articles in Indian Constitution related to gender equality. 2. Role of school, teacher, parent (family) peer group and textbook to inculcate gender equality 3. Different Policies of Central Government for Gender Equality. 4. Human Right and Gender Equality. **Unit 4: Women Empowerment** 1. NEP- 2020 related to women empowerment. 2. Different policies of state government for women Empowerment inIndia. 3. Understanding and importance of addressing sexual harassment in family, neighborhood, form and non-formal Institutions work place and media. (Print and Electronic) 4. Institutional mechanism for redressing sexual harassment related abuses,. Sessional work: (Total 10 Marks) • The student will have to write 3 tutorials Broad questions in Notebook and assessed by Teacher Educator. Out of these three prepared tutorial questions one should write in Exam situation. (5 Marks) • The students may undertake **One** of the following practical and present the report (5 Marks) 1. Conducting world Women Day and Write its Report. 2. Preparing analytical report on portrayal of women in print and electronic media. 3. Analysis of Secondary curriculum with respect to reflection of Gender. (Any one PUNYASHLOK AHILYADEVI HOLKARSOLAPUR UNIVERSITY, SOLAPUR Page 97

****************** 米 米 米 4. Debates / discussions on violation of rights of girls and women ************ 5.Interview of Successful Women in Society and Its Report 6. Preparation of the project on critical analysis of recommendations of commissions and policies on capacity building and empowerment of girls and women. (Any one Commission OR Policy) 7. Analysis of textual material from the perspective of gender bias. 8. Organizing debates on equity and equality across gender. 9. Analysis of Internal Complaints Committee of any one Institution and Its Report. 10.Interview of Successful Women in Society and Its Report. Refrences Critchley, M. (1970). *The dyslexic child*. London: Heinemann. Gargiulo, Richard M. Special Education in Contemporary Society. Florence, KY: Wadsworth Publishing, 2005. Jangira, N. K. (1995). Rethinking teacher education. *Prospects*, 25(2), 261-272. Karna, G. N. (1999). United Nations and rights of disabled persons: A study in Indian perspective. New Delhi: A.P.H. Publishing Corporation. Mastropieri, M. A., & Scruggs, T. E. (2004). The inclusive classroom: Strategies for effective instruction. NY: Pearson. NCERT. (1987). Project Integrated Education for the Disabled (PIED). New Delhi: National Council of Educational Research and Training. Rao Indumathi, (2001). Understanding inclusive education from heart, EENET newsletters and web publication Rao Indumathi, (2002). Country status on inclusive education/special needs documentation good practices, UNICEF, Regional Office Rehabilitation Council of India. (1996). Report on Manpower Development. New Delhi: Ministry of Welfare, Govt. of India. Sharma, U., & Desai, I. (2002). Measuring concerns about integrated education in India. Asia and Pacific Journal on Disability, 5(1), 2-14. The Salamanca Statement and Framework for Action on Special Needs Education. World Conference on Special Needs Education: Access and Quality, Salamanca, Spain, 7-10 June 1994. UNESCO and Ministry of Education and Science, Spain 1994. WCEFA. (1990) World Declaration on Education for All, Inter-Agency Commission for the World Conference on Education for All, 1990. PUNYASHLOK AHILYADEVI HOLKARSOLAPUR UNIVERSITY, SOLAPUR Page 98

****************** 米 ****************** 米 * ************ 11. Dr. Agnes Ronald D'Costa - First Edition: 2017- Gender, School and Society, Himalaya Publishing House Pvt. Ltd., Mumbai 12.. UNESCO's Gender Mainstreaming Implementation Framework for 2002-2007. 13.. Kishor Sunita and Gupta Kamal. Gender equality and Women's Empowerment in India. National Family Health Survey (NFHS-3), India, 2005-06. Mumbai: International Institute for Population Sciences; Calverton, Maryland, USA: ICF Macro. 14.Lindsey Linda (2011). Gender Roles: A Sociological Perspective, Prentice Hall, Boston. 15. NCPCR. Frequently Asked Questions. New Delhi: National Commission for Protection of Child Rights. 16. Jacol, Reny. (n.a.). Sexual harassmet at the Workplace: A manual. New Delhi: Delhi Commission for Women. 18. NEP- 2020 18.Gender, School and Society, Director Assistant Registrar (Publication) SOE, IGNOU, New Delhi 1.. भारत का संविधान, भारत सरकार 2.. बाल यौन संरक्षण अधिनियम, 2012 (POCSO Act, 2012). 1. http://kidshealth.org/teen/sexual health/guys/transgender.html http://sociology.about.com/od/Disciplines/a/Sociology-Of-Gender.htm PUNYASHLOK AHILYADEVI HOLKARSOLAPUR UNIVERSITY, SOLAPUR Page 99 *****************

******************* ****************** **Semester IV** Course BED-IV-13: Knowledge and curriculum Part-II (1/2) Credits: 02 Periods: 30 Maximum Marks: 50 Internal Assessment Marks: 10 University Assessment Marks: 40 Objectives of the course: Student- Teachers will be able to, 1) Understand the Concept, nature and characteristics of Curriculum 2) Understand the Epistemological basis of education explained by Indian educationalist. 3) Understand the differences between various enterprise of Education. 4) Understand the different dimensions of Curriculum 5) Understand the Reflections of Curriculum on textbook, Children's literature, teachers" handbook and reference Book. **Unit no 1- Introduction to Curriculum** a) Concept, nature of Curriculum b) Characteristics and Types of Curriculum c) Epistemological basis of education explained by M. Gandhi, Rabindranath Tagore and J.Krishna Murthy d) Importance of curriculam. **Unit no 2- Enterprise of Education** a) Distinctions between 'knowledge' and 'skill' b) Distinctions between 'teaching' and 'training' c) Distinctions between 'data' and 'information' d) Distinctions between 'reason' and 'faith'. **Unit no 3- Dimensions of Curriculum** a) Concepts of nationalism. b) Concepts of International Understanding. c) Roll of UNESCO in developing International understanding. d) Effects of Multiculturalism on curriculam.

Unit no 4- Linkages of different aspects in Curriculum construction
a) Textbooks b]Children"s literature
c]Webliography
d]Reference Book
Sessional work: (10 marks)
• The student will have to write 3 tutorials Broad questions in Notebook and assessed by
Teacher Educator. Out of these three prepared tutorial questions one should write in
Exam situation. (5 Marks)
• Any one of the following (05 Marks)
1. Comparison of educational philosophies of Mahatma Gandhi and Rabindranath
Tagore explained.Analysis of curriculum of any subject at secondary level.
3. Project on any programme for inculcating nationalism.
4. Comparison among textbook and reference books for any
school subject.
References:
1. Kamat A. R. Education and social change in india staring publication, Delhi
2. Smatullah (1979) Eudcation in social context New Delhi, NCERT.
3. Choudhary (1986) Issues and advances in education ajanta publishing house
HLOK AHILYADEVI HOLKARSOLAPUR UNIVERSITY, SOLAPUR Page 101

******************* ***************** *******************

Semester IV

Course BED-IV-14: Creating an Inclusive School (1/2)

Credits: 02 Periods: 30 Maximum Marks: 50

Internal Assessment Marks: 10 University Assessment Marks: 40

Objective: To enable the student teacher to –

- To develop in the student teacher on understanding of the concept need, an importance of Inclusive Education
- 2. To help the student teacher to understand the classification characteristics of disable students.
- 3. To help the student teacher for understand the polices about inclusive education and recommendation for inclusive education
- 4. To help the student teacher to understand the positive behaviour for inclusion of student
- 5. To help the student teacher to understand and the role and inclusive qualities and student.

Unit: 1 Inclusive Education

- a) Inclusive education Meaning, concept, Benefit
- b) Needs and importance of inclusive school
- c) Classification and Characteristics of disable students
- d) Instructional strategies for disable students.

Unit: 2 Inclusive School

- a) Characteristics of Inclusive School.
- b) Infrastructural Facilities in Inclusive School.
- c) Challenges Facing Inclusive School.
- d) Instractional Strategies for inclusive School.

Unit: 3 Policies about inclusive school

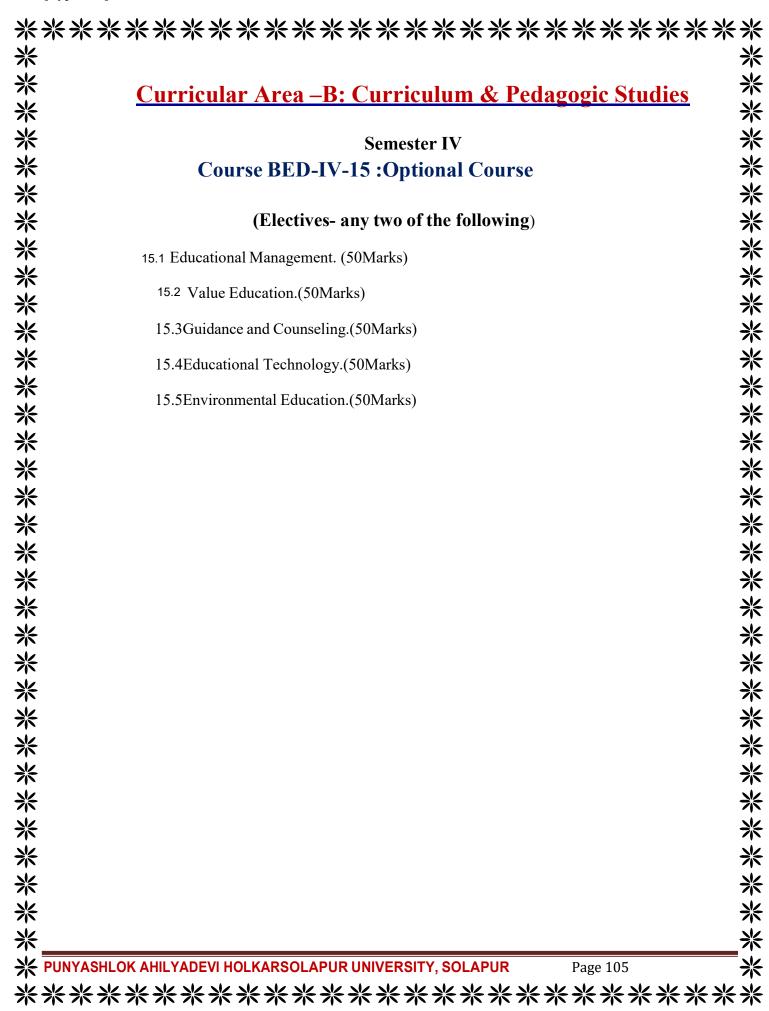
a) Barrier of Inclusive school

- ****************** ************* b) Rights of persons with disabilities Act – 2016 c) Government Scheme and Provision d) Recommendation of UNESCO, RTE-2009, SSA and NEP 2020 for inclusive school **Unit: 4 Teachers Role in inclusive classroom** a) Inclusive Classroom Management b) Qualities and Training Programme of an inclusive teachers and role in shaping the inclusive Education c) Guidance and Counselling for Inclusive Teacher, Student and Principal d) Evaluation Method for Special Children in Inclusive School. Sessional work: (Total 10 Marks) • The student will have to write 3 tutorials Broad questions in Notebook and assessed by Teacher Educator. Out of these three prepared tutorial questions one should write in Exam situation. (5 Marks) • The students has to undertake **one** of the following practical and present the report 1. Visit to a Inclusive School and prepare a report. 2. Case study of Inclusive Schools Case study of Special Children of specific group 4. Design and evaluate an Inclusive education programme. 5. Draft a counseling program for special need child in Secondary School. (Inclusive 6. classroom child) 7. A study of any one N.G.O. promoting Inclusive education. 8. Critical study of Any Special teacher training college or Institutes. **References:**
 - 1) Loreman, Deppeler and Harvey- Inclusive Education, Allwenand Unwin Australia.
 - 2) Corbett Jenny Supporting Inclusive Education, Routledge Falmer, 2001.

- 3) Felicity Armstrong and Michele Moore- Action Research for Inclusive Education,
- PUNYASHLOK AHILYADEVI HOLKARSOLAPUR UNIVERSITY, SOLAPUR

(5 Marks)

******************* 米 ************* Learning in Higher Education, 米 5) Routledge, 2006.Peter Mittler- Working towards Inclusive Education, David ****************** Fulton Publishers, 2000 6) Nind, Sheehy and Simmns, Inclusive Education –Learners and Learning Context, Devid Fulton Pub. 17) Integrated and Inclusive Education, PremavathyandMittal, R C I, 2006. 7) Advani, Lal. and Chadha, Anupriya (2003). You and Your Special Child, New Delhi:UBS Publishers' Distributors Pvt. Ltd. 8) Sharma, Kaushaland Mahapatra (2007). Emerging Trends in Inclusive Education", Delhi, IVY Pub. 9) Renuka, P. and Bai, Suneetha, G. Inclusive of Exceptional Childern in The Mainstream Schools and teacher education: Global Trends in Teacher education. 10) Sohani chitra, Shirode (2016), Inclusive Education, Pune, Suvichar Prakashan Mandal. PUNYASHLOK AHILYADEVI HOLKARSOLAPUR UNIVERSITY, SOLAPUR Page 104



米米 *************

EDUCATIONAL MANAGEMENT (1/2) BED-IV-15.1:

Maximum Marks: 50 Credits: 02 Periods: 30

Internal Assessment Marks: 10 University Assessment Marks: 40

Objective:

To enable the student – teachers to:

- 1) Explain the concepts and types of educational management.
- 2) Understand meaning, concept of Institutional Planning.
- 3) Identify and relate administrative set up for secondary education at Central, state and local level.
- 4) Understand the structure of school plant and management of school.
- 5) Understand the importance of human relationship, accountability in education and concept and problems of classroom management.

Unit-I: MANAGEMENT IN EDUCATION:

- a. Concepts and Elements of Management
- b. Concept, nature and types of educational management.
- c. (i) Economics of Education: Concept, Nature, Importance & Utility.
 - ii) Manpower development.
- d. Institutional Planning: Concept, need, objectives and process.

Unit-II: SECONDARY SCHOOL RULES AND REGULATIONS.

- a) Secondary school code.
- b) Financing Grants, staffing, fee concession and scholarships.
- c) Secondary Education Act.
- d) Head master: Role, Responsibilities and functions.

Unit-III: SCHOOL PLANT AND MANAGEMENT OF SCHOOL

- a) School Plant Location, building, playground, garden.
- b) Physical facilities Classrooms, Furniture, Library, Laboratory, Museum,

[Type text] ******************* 米 ************

- c) Planning and administration of annual work, time—table.
- d) Maintenance of records and registers General register, Attendance register, (catalogue) fee register, muster, Dead stock register, Accession register, Purchase register, Scholarships & free ships, Annual results.

Unit-IV: HUMAN RELATIONSHIP

- a) Importance of human relationship and involvements of staff and students in the Management of Secondary School.
- b) Involment of staff and students in the management of secondary school.
- c) Accountability in School Education.
- d) Classroom Management: Concept and problems.

Sessional work: (Total 10 Marks)

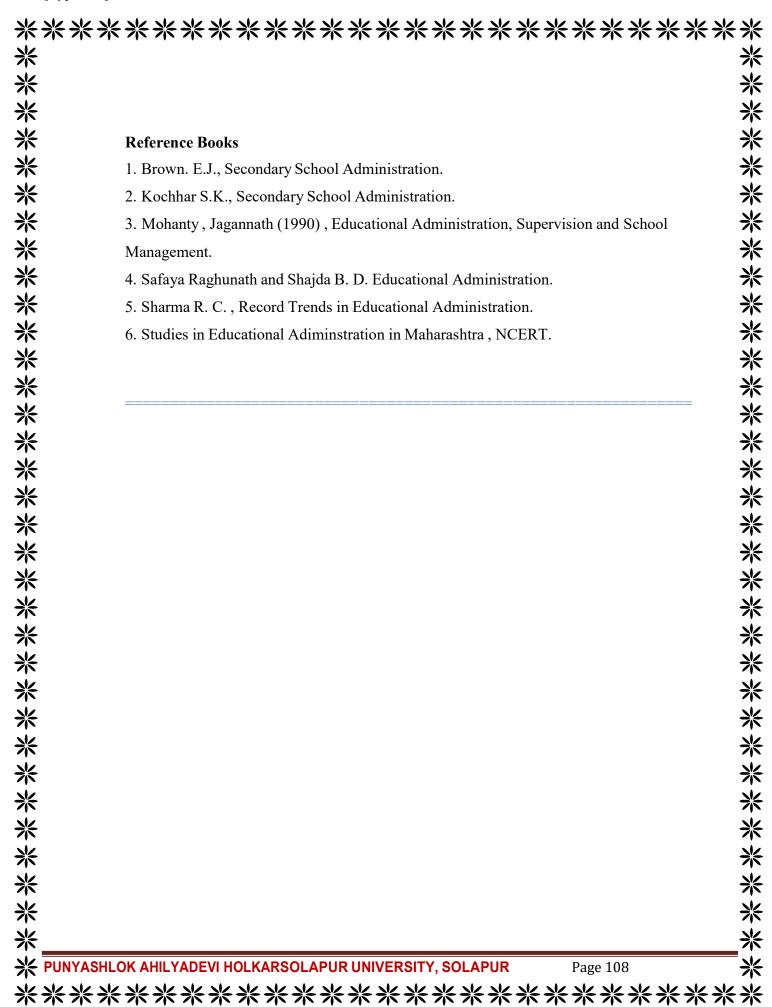
- The student will have to write 3 tutorials Broad questions in Notebook and assessed by Teacher Educator. Out of these three prepared tutorial questions one should write in Exam situation. (5 Marks)
- The students has to undertake **one** of the following practical and present the report

(5 Marks)

Elective – Educational Management Sessional Work-

- 1. Visit any one of school office and report about school records.
- 2. Visit to any one of the school and report on financial support /grants/fee and scholarship.
- 3. Visit to any one of the school and study the planning and administration of school time table and annual work.
- 4. Take an interview of Heat Master of any school and report on role, responsibilities and functions.

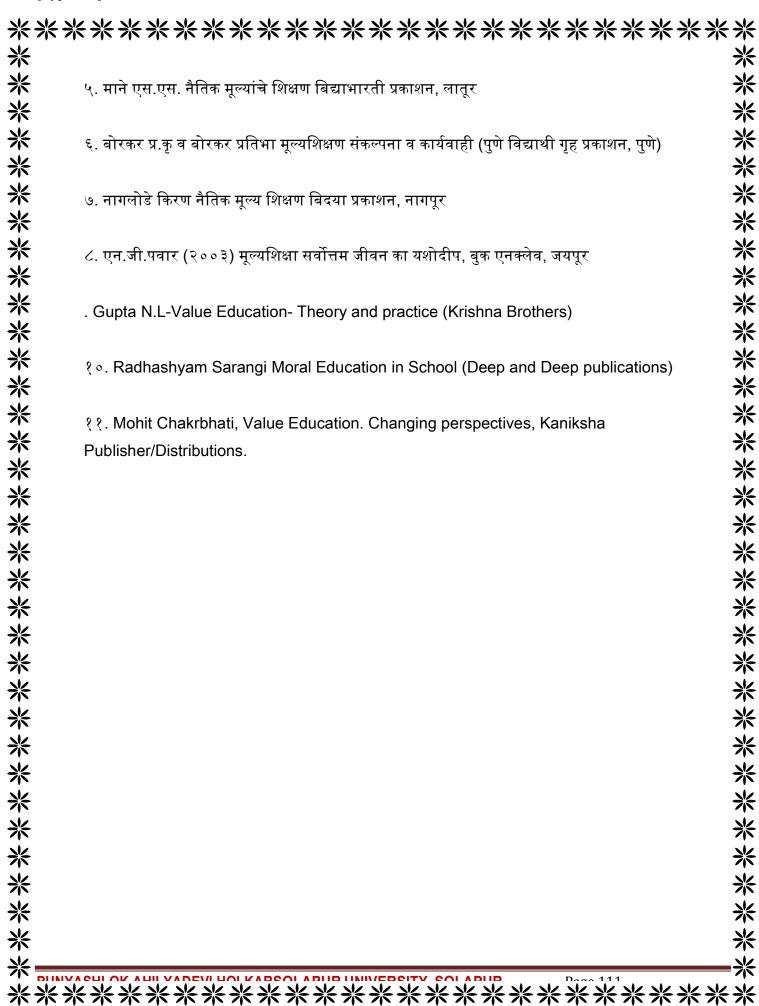
5. Visit a school and write a report on classrooms management write a report on it.



******************* **BED-IV-15.2:** Value Education (1/2) Credits: 02 Periods: 30 Maximum Marks: 50 ******************* **Internal Assessment Marks: 10** University Assessment Marks: 40 Objectives – To enable the student teacher to -1. Understand the concept, need, nature and sources of values. 2. Know the values included in school curriculum. 3. Understand the different types of values and activities for inculcation of these values. 4. Know the need of Value Education to parents and their role in value education. 5. Comprehend the conflicts among values and the ways to overcome these conflicts. **Unit-I Concept of values** a) Concept of values b) Importance of values in life. c) Sources of values d) Various types of values. Unit-II Value education in secondary school a) Need of value education in secondary school curriculum. b) Process of value education. c) Activities for inculcating values. d) Role of the teacher in value education. Unit-III Inculcation of values and conflicts among values. a) Activities for inculcation Social, National, democratic Values. b) Activities for inculcation of moral, religious and aesthetic values. c) Conflicts among values and ways to overcome these conflicts. d) Recommendations of different educational commissions regarding value education.

SOLPUR UNIVERSITY, SOLAPUR

彩 ※	**********	
ハド	Unit-IV – Role of the parents in value education& Inculcation of values	
いと	a) Need of value education to parents.	
* 	b) Role of parents in value education	
\ _	c) Activities. for environmental values	
	d) Activities for scientific values	
\ \ \ \ \		
\ _	Sessional work: (Total 10 Marks)	
\ \	Cossional Work. (Total To Marks)	
\ \	* The student will have to write 3 tutorials Broad questions in Notebook and assessed by	
\ \	·	
\ \		
	situation. (5 Marks)	
{		
{	The students has to undertake one of the following practical and present the	
{	report (5 Marks)	
{		
(Organization of morning assembly for any one value.	
{		
{ {	Preparation of script of drama related any one value.	
く		
{	Critical analysis of any one text-book from the view point of value education.	
(
(Organization of any one value inculcation programme on a special day. 	
\		
(Reference Books:	
+		
{	१. करंदीकर सुरेश (१९९७) मूल्य शिक्षण, फडके प्रकाशन पुणे	
{		
+	२. ना.ग. पवार (२००७) मूल्य-शिक्षण आजच्या संदर्भात, नित्यनूनन प्रकाशन, पुणे	
+		
<	३. संतोष मुळासकर /कल्पना मुळानकर (२००५) मूल्यशिक्षण सुसंवाद	
{		
*	४. पठाण बी बी (२००८) व्यक्तिमाप विकास, नित्यनूतन प्रकाशन, पुणे	
-	DINVACUI OK AUII VADEVI UOI KADOOLADIID IINIVEDRITY OOLADIID Door 110	



******************* ************* **Optional Course BED-IV-15.3:** Guidance and Counseling (1/2) Credits: 02 Periods: 30 Maximum Marks: 50 Internal Assessment Marks: 10 University Assessment Marks: 40 **COURSE OBJECTIVE:** To enable the student to: Understand concept, need and view point of guidance. Understand principles and problems of different types of guidance. 3) Understand concept and needs and guidance for the children with specialneeds. Understand the concept and process of Counselling. 4) Acquaint the student with the aim and principles of guidance programme. 5) Develop an understanding of various procedures of organizing various services. **UNIT I: GUIDANCE** a) Concept, Assumptions, Issues and Problems of guidance. b) Need, Scope and Significance of guidance. c) Types of guidance- Educational, Vocational, Personal and Group guidance. d) Role of teacher in guidance. UNIT II: **EDUCATIONAL** LEVLES **GUIDANCE** AT **VARIOUS OF** EDUCATION. a) Life skill, and Life long learning, b) Guidance for curriculum, Guidance for class room learning. c) Approaches to career guidance, Vocationalization of secondary education and Career development. d) Problems and needs of children with Special needs. **UNIT III: COUNSELLING** a) Concept, Nature and Principles of Counselling. b) Counseling approaches- Directive and Non directive. c) Characteristics of Client -Counselor. d) Individual and Group Counselling.

[Type text] ******************* *********************** 米

UNIT IV: COUNSELLING PROCESS

- a) Preparation for Counselling –Reading, Pre-Counseling interview, case history.
- b) Steps in process of Counselling.
- c) Variables affecting Counselling process.
- d) Counselling interview.- nature, importance, and structure.

Sessional work: (Total 10 Marks)

* The student will have to write 3 tutorials Broad questions in Notebook and assessed by Teacher Educator. Out of these three prepared tutorial questions one should write in Exam situation. (5 Marks)

* The students has to undertake one of the following practical and present the report

(5 Marks)

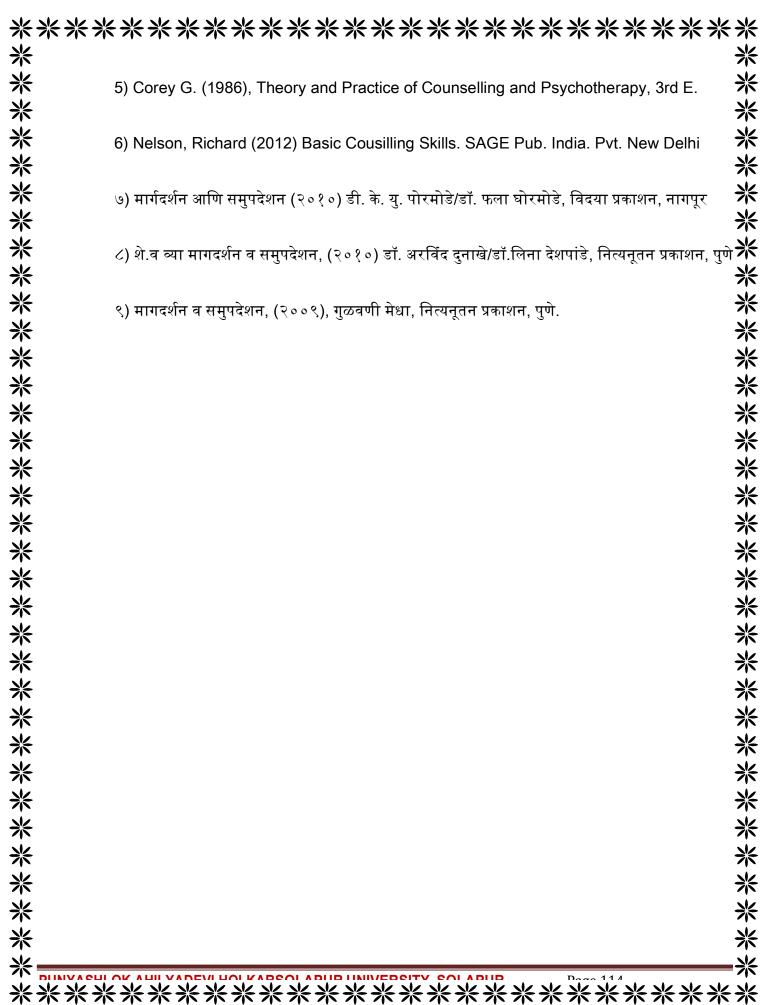
PRACTICALS:

Any one of the following:

- a) Test the Intelligence of IX class students by a Group test of Intelligence.
- b) Test the creativity of secondary school students by a Psychological test of creativity
- c) Prepare of two individuals profiles.
- d) Assess the Adjustment of IX class students by an Adjustment inventory.
- e) Conduct two case studies

Reference Books:

- 1) Bhatnagar, Asha and Gupta, Nirmala (Eds) (1999), Guidance and Counselling, Vol.
- 2) Bhatnagar, Asha and Gupta, Nirmala (Eds)(1999), Guidance and Counselling. Vol.
- Cormier, L. & Hackney, H. (1987). The Professional Counsellor. Englewood
- Cliffs, New Jersey: Prentice Hall.



****************** **BED-IV-15.4: Educational Technology (1/2)** 米 Credits: 02 Periods: 30 Maximum Marks: 50 ******************** Internal Assessment Marks: 10 University Assessment Marks: 40 **Objective:** To enable the student – teachers to: 1. Understand the meaning, scope and development of Educational Technology. 2. Understand the role of E.T. teacher as a change agent. 3. Understand the meaning, scope, models and types of communication. 4. Understand the system approach in instruction and the modes of instruction. 5. Understand the resource for an instruction system 6. Understand the management of resource and use of multimedia in teaching process. **Unit – 1 Education Technology:** Concept, nature and forms of Education Technology 2. Need, significance and objective of Educational Technology 3. Essential characteristics of E.T. teacher. Role of E.T. teacher. **Unit – 2 Communications:** Concept, nature and scope of communication 1. 2. Types of Communication and their uses. 3. Barries in general Communication and classroom communication. 4. Language Laboratory and its importantce **Unit – 3 System Approach to Instruction:** 1. Concept, constituents, Principles of system. 2. Concept and Steps of systems approach. 3. Systems Approach to classroom teaching. 4. Modes of Instruction:, personalized Instructional [Keller plan], PowerPoint presentation, Blended learning approach PUNYASHLOK AHILYADEVI HOLKARSOLAPUR UNIVERSITY, SOLAPUR ******************

****************** 米 **************

Unit – 4 Resources and Management (Hardware's and Software's) for an

Instructional System

- Classification of instructional material
 - a) Visual: PPT,OHP, charts,maps,models.
 - b) Audio: Visual: radio, tape recorder
 - c) Audio Visual: T.V., L.C.D., video conferencing
- 2. Free and inexpensive instructional materials.
- 3. Management of Resource: Selection, preparation, planning, execution and evaluation of resources
- 4. Layout of ICT and Computer lab and its importance

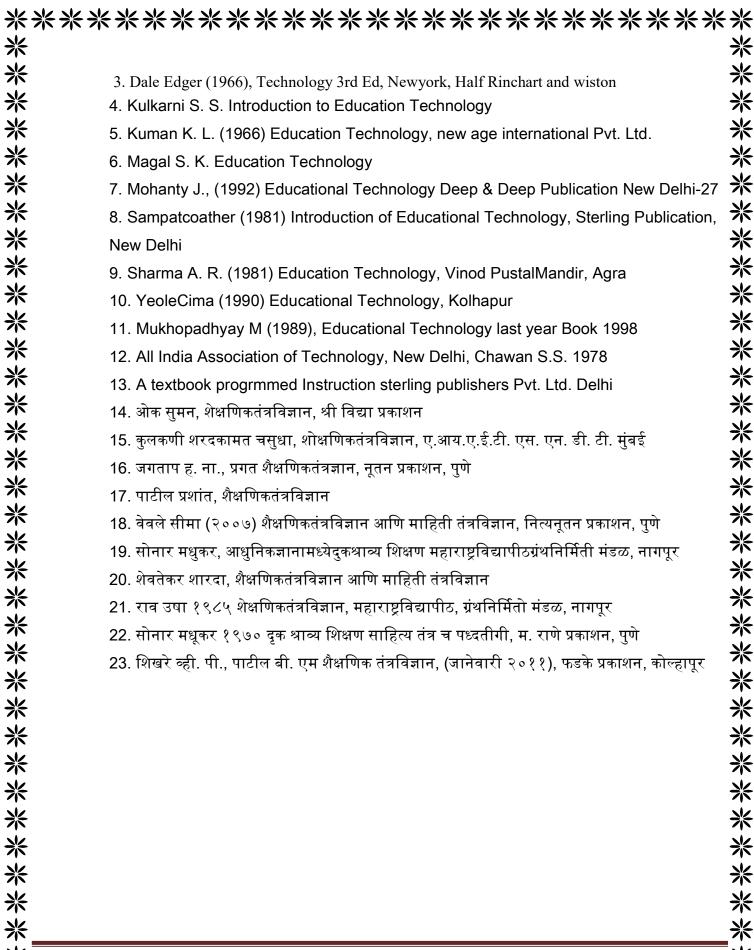
Sessional work: (Total 10 Marks)

- The student will have to write 3 tutorials Broad questions in Notebook and assessed by Teacher Educator. Out of these three prepared tutorial questions one should write in Exam situation. (5 Marks)
- The students has to undertake **one** of the following practical and present the report (5 Marks)
 - 1. Visit to language lab and write its report.
 - 2. Select any topic from V to IX Class and write transcript from radio lesson or T.V.relay lesson
 - 3. Take problem related to school and apply system approach for remedies about the problem.
 - 4. Prepare transparency /film slide / PPT and reports on its. Effectiveness in classroom teaching
 - 5. Selected topic and prepare programmed learning programme and write are report on it

List of Recommended Books:

1. Anand B and other (1982) Reading in E.T., Himalaya Publishing House Bombay

2. Brown J.W. (1983) Instructional Technology: Media and Methods, Newyork, Mc grew Hill



米

米

米

米

米

Optional Course

BED-IV-15.5: Environmental Education (1/2)

Credits: 02 Periods: 30 Maximum Marks: 50

Internal Assessment Marks: 10 University Assessment Marks: 40

Objectives: To enable the student-teachers to -

- 1. Develop knowledge and understanding related to concepts of environment and Environmental Education.
- 2. Create awareness about the effect of environmental problems on human life amongs the secondary school students.
- 3. Understand co-relation between school subjects and environmental education.
- 4. Create awareness about effect of population explosion on environment amongst the S.S. students.
- 5. Create awareness amongs S.S. students to observe, identify and analyse the local environmental problems and suggest remmedial measures.
- 6. Role of teacher for developing knowledge and understanding amongs the Secondary School students for environmental management, environmental movements and laws of environmental conservation and pollution control with special reference to India.

Unit-I:ENVIRONMENTAL EDUCATION:

- a) Concept & meaning of Environmental Education.
- b) Objectives, need, importance & scope of Environmental Education.
- c) Role of teachers in Environmental Education., Characteristics of Environmental Education Teacher.
- d) Guidelines and curriculam frame work for Environment Education according NEP -2020

******************* ***********************

Unit-II: METHODOLOGY OF ENVIRONMENTAL EDUCATION:

- a) Strategies, curricular & co-curricular activities related to Environmental Education at secondary stage.
- b) Project method, Discussion, Problem solving method, Heuristic method, Exhibition.
- c) Disaster management: Floods, earthquake, cyclone, landslides, Tsunami.
- d) Population explosion: Causes and impact on environment with special reference to India.

Unit-III: ENVIRONMENTAL PROBLEMS & THEIR IMPACT ON HUMAN LIFE:

- a) Problems related to pollution & it s effects on human health, control measures of: 1. Air Pollution 2. Water Pollution 3. Soil Pollution
- b) Problems related to pollution & it's effects on human health, control measures of :1. Noise Pollution 2. Solid waste Pollution 3. .Radio active
- c) Development of awareness about environmental problems among
 - i) School pupils at secondary stage ii) Local community.
- d) Remedial measures of environmental problems.

Unit – IV: ENVIRONMENTAL MANAGEMENT:

- Climate change, global warming, acid rain, ozone layer depletion, green house a) effect
- Environmental ethics: issue & possible solutions b)
- c) Environmental movements & project – Chipko, Apiko, silent valley, Ganga Action plan, Tiger project.
- 1) Water (Prevention of Pollution) Act.1974, 2) The Air (Prevention of Pollution) d) Act, 1981, 3) The Environmental (Protection) Act, 1986, 4) The wild life Protection Act, 1972

米

******************* 米

ベンベフ	***************
	7) Abbasi SA. (1998) Environmental Pollution and its control congent
	a. International P.B. 340 Pondechorry.
	·
	8) Desh Bandu (1999) Environmental Education Indian Environmental Society.
	New Delhi
	9) Arunkumar (1999) Environmental Problems and Control (Vol. I, II) Anmol Publicatio
	Ltd. New Delhi.
	10) Dhalliwal G.S. Sandhu G.S. and Pathan P.K. (1996). Fundamental of
	Environmental Science, Kalyani Publishers. New Delhi
	l) Henvietta, Feck (1981) Introduction to Nutrition macmillian Publisher and Co. New York.
	2) Gupta N. L. , Gujar R.K. (1993) sustainable development Vol.I Tawar Publications , New Delhi
	3) Kamboji N.S. (1999) Control of Noise Pollution, Deep Publication, New
	Delhi.

****************** 米 *******************

Curricular Area -C: Engagement with the Field

B. Ed. Second Year: Semester IV

CURRICULAR AREA C: EPC

EPC 4: Reading and Reflecting on Texts (1/2)

Credits: 02 Periods: 60 Maximum Marks: 50

Internal Assessment Marks: 50 University Assessment Marks: 00

Objectives: The objectives of the course are:

- 1. To develop proper loud reading / reading skill /ability of students and also reading with comprehension.
- 2. To provide opportunities to student teachers to critically analyze and reflect on the given content and events.
- 3. To develop among student teachers an ability of creative thinking, divergent thinking and analytical thinking by making appraising arguments, interpretations, giving conjectures and offering justification.
- 4. To enable student teachers to logically draw conclusions and verify the correctness within the given premise of statements.
- 5. To foster an attitude of reading with pleasure for one"s own self as well as for others.
- 6. Provide opportunities of reading, discussion, debate and interaction after reading at individual level or in groups.
- 7. To improve expression power and body language of students.
- 8. To motivate student teachers to write their thoughts in concise and precise manner through creative writing, summarization and reports.
- 9. To provide opportunities of cooperative learning and assisting each other to develop through group and individual activities.
- 10. To foster interaction through discussion in small groups by reading and writing questioning and reasoning.

米

****************** 米 *******************

11. To build confidence and team work enable to express as group leaders in school /community activities.

12. To develop interest in reading and writing in order to become lifelong readers, learners & writers.

Activities and Evaluation for Reading and Reflecting on Texts:

A Teacher Education Institute (TEI) is supposed to organize various activities and events to attain the above mentioned broad objectives. The following is a list of some of the activities (suggestive but not exhaustive) those can be organized by the TEI through its teacher / mentor for student teachers.

(At least five activities among or like those enlisted be organized and marks out of 10 for an individual activity (at most 50 in total) be awarded to each student teacher by the TEI as internal marks for the EPC course.

- 1. Loud reading / Reading with comprehension (Marathi, Hindi, English) It is suggested to provide opportunities in all the three languages.
- 2. Book review/ oral presentation after reading of a book.
- 3. Presentation of text like a story / one act play/ drama/ event and questions on it.
- 4. Given an essay / story / text preparing questions and answers for scanning and skimming.
- 5. Giving same passage / content / dialogue to all students in a group and asking them to present it in a dramatized manner the best they can.
- 6. Giving a theme / central idea of an event / situation asking students to enlarge the idea by their creative thinking and reflect on each others" presentation.
- 7. Putting / presenting a poem / song / dialogue / video before students and questioning to interact.
- 8. Writing essay on a topic after collective discussion in groups.
- 9. Organizing brainstorming event / activity on a topic.
- 10. Organizing Group Discussion on a topic.
- 11. Making students to compulsory express on for and against of a debatable statement.

米

12. Providing written speeches / essays / policy document/ historical work/ narrations/ autobiography and asking student teachers to draft questions and ask each others in different groups.

- 13. Providing topic / title / beginning of a poem and asking students to complete it. Further analyzing some of the poems constructed by the students.
- 14. Create a conflicting situation / event and ask students to deal with it in a resolving and harmonious manner.
- 15. Organizing a psychology experiment on reasoning.
- 16. Discussion, debate based on reading of books.
- 17. Picture / Drama / story writing and presentation.
- 18. Reading and criticism on editorial articles of newspapers
- 19. Various types of report writing.
- 20. Organizing Role play / dramatization on a given text / content / situation.

References/ Suggestive readings: (The list is only suggestive but not exhaustive)

- 1. Harris Albert, how to increase reading ability Longmans, New York
- 2. Thorndike E.L./ The Vocabulary of books of Children in Grade 3 to 8 /Teacher college Record, Vol-38, 1936-37
- 3. Hue Edmund B. The psychology and pedagogy of Reading, The Macmillon co. New York 1908.
- 4. Barn and Roe-Reading Activities for Today's Elementary Schools Rond Menolly college pub. co. chicago 1979.
- 5. Ross D. Bondy, E. & Kyle D. (1993) Reflective teaching for student empowerment: Elementary curriculum and methods New York: Macmillan.
- 6. Schon, D. A. (1983) The reflective practitioner: How professionals think in action. New York: Basic Books.
- 7. Zeichener, K & O. Listion (1987) Teaching student teachers to reflect, HER, 57 1, pp 22-48
- 8. Dewey, J. (1933) How we think. Boston L.D.C. Health.

米

米

米

米

米

米

*

米

米

米

米

米

米

米

米 米

米米

Two Year B.Ed. CBCS Pattern Syllabus from 2024

Engagement with the Field Semester -IV

Appendix D-01 Practice Teaching and Internship सरावपाठ नियोजन व शालेय आंतरवासिता

क्रेडिट -२ गुण-५० कालावधी : १०० तास

उदिष्टे : छात्राध्यापकास....

- १. प्रतिमानाचा वापर करून २ सराव पाठ पूर्ण करणे
- २. ज्ञानसंरचनावादनुसार पाठनियोजन करून ४ सराव पाठ पूर्ण करणे.
- २. शालेय आंतरवासिता, व अभ्यासक्रमासंबंधित प्रात्यक्षिके पूर्ण करणे.
- ४. शाळेतील विविध समितीपैकी एका समितीचा अभ्यास करणे,
- ५. शाळेतील पोषण आहार योजना अभ्यास करून अहवाल लिहणे,
- ६ .कार्यानुभव विषयांतर्गत एका कृतीचे आयोजन करून एका वर्गासाठी वस्तुनिर्मिती प्रकल्प राबविणे.

शालेय आंतरवासिता उपक्रमाचे स्वरूप

या शालेय आंतरवासिता उपक्रमामध्ये सरावपाठ माहिती तंत्रज्ञानाच्या आधारे पूर्ण करावयाचे आहेत. या सराव पाठाचे गुण सराव पाठासाठी नियोजित केलेल्या गुणांतुन दयावेत. या सरावपाठा व्यतिरिक्त शाळेतील विविध समितीपैकी एका समितीचा अभ्यास, शाळेतील पोषण आहार योजना अभ्यास व कार्यानुभव विषयांतर्गत एकाकृतीचे आयोजन करून एका वर्गासाठी वस्तृनिमिती प्रकल्प राबविणे या उपक्रमांचा समावेश या शालेय आंतरवासितामध्ये करण्यात यावा.

मूल्यमापनः

- १) ज्ञानरचनावादानुसार ४ आणि प्रतिमानानुसार २ असे एकूण ६ सराय पाठ यांचे गुण सरावपाठाच्या गुणापैकी देणे. ------- (३० गुण)
- २) शाळेतील विविध समितीपेकीएका समितीचा अभ्यास व अहवालः --(१० गुण)
- ३) शाळेतील पोषण आहार योजना अभ्यास व अहवाल ----- (१० गुण्

PUNYASHLOK AHILYADEVI HOLKARSOLAPUR UNIVERSITY, SOLAPUR

Page 125

米

米

米

米

米

米

米

米

米

米

※ ※

米

米

米

米

米

米

米

米

米

米

米

米

Appendix D-02: Models of Teaching Workshop - अध्यापन प्रतिमान

क्रेडिट -१

कालावधी: ५० तास

गुण-२५

米

米

米

米

米

米

米

米

米

उद्दिष्टे:- छात्राध्यापकास....

- १. अध्यापनाच्या प्रतिमानांचा परिचय करून देणे,
- २. अध्यापन पध्दती व प्रतिमान यातील फरक समजून घेण्यास मदत करणे.
- ३. प्रतिमानानुसार पाठ टाचण तयार करण्याची क्षमता विकसित करणे.
- ४. प्रतिमानाचा वापर करून अध्यापन करणे.

योग्य कालखंड शालेय आंतरवासिता (सत्र चार मधील) कार्यक्रमाच्या अगोदर

प्रात्यक्षिकासाठी पूर्वावश्यक भाग-सूक्ष्म अध्यापन, सुटे सराव पाठ, आयसीटी पाठ, आशययुक्त अध्यापन पध्दती पाठ आणि सलग सरावपाठ पूर्ण झालेले असावेत.

प्रात्यक्षिकासाठी आवश्यक आधारप्रणाली पाठ्यपुस्तके, शैक्षणिक साधने, प्रतिमानांच्या संरचना, प्रतिमानानुसार पाठ टाचणांचे नमुने, निरीक्षण नॉदतक्ते

प्रात्यक्षिकांसाठी पूर्वावश्यकतात्विक भागः कोर्स ७ व ८ मधील अध्यापन प्रतिमानसंबंधित आशय कार्यशाळेत व्याख्यानाद्वारा पूर्ण करण्यात यावा. या प्रतिमान कार्यशाळेत प्रामुख्याने अध्यापन प्रतिमानांची तात्विक माहिती, अध्यापन प्रतिमान व अध्यापन पध्दती यातोल फरक यावर दोन व्याख्याने नियोजित करावीत. त्यानंतर सामाजिक वर्तन, माहिती प्रक्रियाकरण व वर्तन परिवर्तन या कुलातीलप्रत्येक गटामध्ये येणारी प्रतिमाने यांचो उदिष्टे या बाबींचे त्यावेळी अध्यापन करावे, या प्रात्यक्षिकांची सुरुवात व्याख्यानांनी होईल,

छात्रध्यापकांनी सामाजीक वर्तन, माहिती प्रक्रियाकरण व वर्तन परिवर्तन या कुलातील भूमिका पालन, संकल्पना प्राप्ती प्रतिमान, उद्ग्गामी विचार, अग्रत संघटक, स्मृती प्रतिमान या प्रतिमानापैकी किमान दोन प्रतिमानाची निवड करावी ही अपेक्षा आहे. या प्रत्येक प्रतिमानावर आधारित तात्विक माहिती ,पाठिनयोजन, पाठिनिरीक्षण यावर एकत्रित चर्चा व्हावी, त्यानंतर त्याच प्रतिमानावर आधारित किमान दोन प्रतिमानाचे दिग्दर्शित पाठ शिक्षक प्रशिक्षकाने कार्यशाळेत सादर करावेत, सादरीकरणानंतर प्रतिमान पाठ निरीक्षणावर चर्चा करावयास हवी. त्यानंतर गटवार संबंधित प्रतिमानावर आधारित पाठ नियोजन करावे. अध्यापनापूर्वी या अध्यापन प्रतिमान पाठांची पाठटाचणे काच फलकामध्ये लावून छात्रध्यापकांना लिहून घेणेस सांगावे. याचप्रमाणे इतरही अध्यापन प्रतिमानाचे नियोजन करावे.

※≯	*********	※ ※
* * *	सांगावे . (प्रत्येक अध्यापन पध्दतीचा एक) प्रतिमानानुसार घ्यावयाच्या पाठांची संख्या हो किमान संख्या आहे. यापेक्षा जास्त पाठ घ्यावयाचे स्वातंत्र्य विद्यार्थी शिक्षकास असेल.	***
米	अहवाल लेखन	米
米	अहवाल लेखनात प्रामुख्याने अध्यापन प्रतिमानासंबंधित कार्यशाळेतील प्रत्येक प्रतिमानाची तात्विक माहिती,	米
米	पाठनियोजन, (दोन) व स्वतः चे अनुभव समाविष्ठ करावेत.	※
米		彩火
※	मूल्यमापन अध्यापन प्रतिमान कार्यशाळेचे मूल्यमापन पुढील निकषाच्या आधारे करण्यात यावे.	****
米	अ.न. मूल्यमापनाचे घटक	米
米		※
米		米
米	१. प्रतिमान कार्यशाळेतील सहभाग ५ गुण	米
米	२.गटवार चर्चतील सहभाग ५ गुण	※
米	३ .पाठटाचण अध्यापन पध्दती-१ ५ गुण	※
米	४ पाठटाचण अध्यापन पध्दती-२ ५ गुण	米
米	५ .अहवाल लेखन ५ गुण	米
米		米
米	एकूण गुण -२५	米火
米火		米火
が火		※
シンと		が米
水		※
※		米
※		米
*		米
米		*
*		※
*		*
********		※
*_		※
- 1 -	PUNYASHLOK AHILYADEVI HOLKARSOLAPUR UNIVERSITY, SOLAPUR Page 127	米
※→	************	米

米

米

米

※ ※

米

*

米

米

米

米

米

米

米

米

米

米

Appendix D-03: Consructivism Workshop ज्ञानसंरचनावाद कार्यशाळा

क्रेडिट – १ गुणः २५ कालावधीः ५० तास

उद्दिष्टे :- छात्राध्यापकास....

- १. छात्रध्यापकास ज्ञानसंरचनावाद संकल्पना समजून घेण्यास मदत करणे,
- २. ज्ञानसंरचनावाद गृहीतके व तत्चे समजून घेण्यास मदत करणे.
- ३ . ज्ञानसंरचनावाद अध्ययन अध्यापन प्रक्रियेसाठी आवश्यक भौतिक, आर्थिक आणि मानवी सुविधांची यादी समजण्यास मदत करणे.
- ४ . ज्ञानसंरचनावाद अध्ययन अध्यापन प्रक्रियेसाठी अध्यापक व विद्यार्थी भूमिका समजावून घेण्यास मदत करणे
- ५ .ज्ञानसंरचनावाद तंत्राचा परिचय करून घेण्यास मदत करणे.
- ६. ज्ञानसंरचनावादनुसार पाठनियोजन करण्यास मदत करणे.

ज्ञानसंरचनावाद कार्यशाळा स्वरूप व कार्यवाहीः

- १. कार्यशाळेच्या पहिल्या दिवशी ज्ञानसंरचनावाद संवोध व ओळख यावर आधारित एक व्याख्यान आयोजित करावे. यासाठी पूरकसाहित्य अगोदरच छात्राध्यापकास द्यावे व त्यावर चर्चा एकत्रिक करावी. ब्रुनर, पियाजे, व्हायगोटसकी यांची उपपत्ती, सेद्धांतिक भाग आदल्यादिवशी देवून कार्यशाळेच्या पहिल्या दिवशी त्यावर चर्चा करावी. ज्ञानसंरचनावादाचा काही मार्गदर्शक तत्वे व त्याचा अध्ययनासाठी संबंध यावर आधारित दुसरे व्याख्यान द्यावे. ज्ञानसंरचनावादाचा अध्ययन अध्यापन अभ्यासक्रम मापन यावर पडणारा प्रभाव यावर २ तास चर्चा करावी.
- २. कार्यशाळेच्या **दुस-या दिवशी** ज्ञानसंरचनावादी पाठ्यपुस्तके छात्राध्यापकास अभ्यासण्यास देवून कार्यशाळेच्या दुस-या दिवशी त्यावर आधारित चर्चा द्यावी, अत्रध्यापकाचे अध्यापन पध्दतीनुसार गट पाडून अभ्यासक्रम ,पाठयपुस्तक यातील बदलाबाबत गहकार्य द्यावेत. यासाठी ज्ञानसंरचनावादी दृष्टीने तयार केलेली व पाठ्यपुस्तके ज्ञानसंरचनावादावर आधारित नसलेली पाठ्यपुस्तके यांचा उपयोग करावा.
- ३. कार्यशाळेच्या तिस-या दिवशी ज्ञानसंरचनावादी शिक्षक व विद्याथी भूमिका यावर चर्चेच्या स्वरूपातील एक तास व्याख्यान घ्यावे, त्यानंतर पुढील मुद्दयावर गटकार्य घ्यावे.

१. ज्ञानसंरचनावादी अध्ययन अध्यापन प्रक्रिया भौतिक साधने

米

米

米

米

米

米

米

米

***	***************	米
*		*
米)	米
米		米
*	र. ज्ञानसरचनावादा अध्ययन अध्यापन प्राक्रया शिक्षक तयारा	米
*	३. ज्ञानसंरचनावादी अध्ययन अध्यापन प्रक्रिया विद्यार्थी तयारी	米
*		米
*		米
*)	米
*	या चचेनंतर अध्यापन पध्दतीनुसार गटवार प्रात्यक्षिक कार्य करावे, प्रत्येक विषयावर वरील मुद्दयानुरूप	米
*	आशय निवडून पाठाच्या आराखड्यास अनुरूप गटकार्य करून द्यावे.	· 米 米
*	· · · · · · · · · · · · · · · · · · ·	米
*	४. कार्यशाळेच्या चौथ्या दिवशी ज्ञानसंरचनावादी अध्ययन प्रक्रियेची वैशिष्टये पारंपरिक अध्यापनापेक्षा असणारे वेगळेपण यावर प्रत्यक्ष दिग्दर्शन स्वरूपात रेकॉर्ड पाठ बाबत एकत्रित चर्चा करावी.	米米
*		彩 火
*	५. कार्यशाळेच्या पाचव्या दिवशी ज्ञानसंरचनावाद पाठाचा आराखडा तयार करण्यासंदर्भात एकत्रित चर्चा	米米
*	करावी.	ネッ
*		※ ※
* *		が終
%		水米
※		が終
		V
*********	ज्ञानसंरचनावादी अध्यापन कार्यशाळा मूल्यमापनःएकूण २५ गुण	水※
*		***
*	१.कार्यशाळेतील सहभाग ४ गुण	※
*	२. प्रथम अध्यापन पध्दतीचे पाठटाचण ८ गुण	※
*	7.18(114 31041 11 104(114 1106)441 0 341	米
*	४. कार्यशाळेचा अहवाल ५ गुण	米
*		米
*		米
*		米
*		米
*		米
*		*****
	LOK AHILYADEVI HOLKARSOLAPUR UNIVERSITY, SOLAPUR Page 129	米
***	***********************************	

******************* 米 米 米 米 **Appendix D-04**: (Creativity & Personality Development) 米 सर्जनशीलता व व्यक्तिमत्व विकास 米 米 क्रेडिट -१ कालावधी : ४० तास गुण- २५ 米 **** 米 उद्दिष्टेः छात्राध्यापकास ************ १. संप्रेषण कौशल्ये विकसित करण्यास मदत करणे. २. दैनंदिन देशातील व आंतरराष्ट्रीय स्तरावरील घडामोडीवर व त्यचे मूल्यमापन करण्यास मदत करणे. ३. महाविद्यालयामध्ये होणाऱ्या कार्यक्रमांचा अहवाल तयार करण्यास व त्याचे मूल्यमापन करण्यास मदत क ४. स्वतःच्या गुणदर्शनास वाव देणे. ५. भित्तीपत्रके, निबंध, काव्य, वक्तत्त्व इ. कलांमध्ये भाग घेण्याची संधी उपलब्ध करुन देणे. ६. सर्जनशीलतेवर आधारीत कार्यक्रम उपक्रम करण्यास मदत करणे. ७. अवांतर वाचन करण्यास व त्यावर च करण्यास मदत करणे. कालावधी- प्रत्येक आठवड्यातील उपलब्धते नुसार एक तास. प्रात्यक्षिकासाठी आवश्यक आधारप्रणालीः वृत्तपत्रे, मासिके, सांस्कृतिक कार्यक्रमासाठी लागणारे साहित्य इ. प्रात्यक्षिकांचे नियोजनः 米 हे प्रात्यक्षिक वर्षभर सातत्यने चालू राहावे त्यासाठी वेळापत्रकात प्रत्येक शनिवारी एक तास (शक्यतो 米 शेवटचा) ठेवावा. १२ ते १३ छात्राध्यापकांचा गट असावा आणि कार्यक्रम चक्राकार पध्दतीने आयोजित कराव 米 या प्रात्यक्षिकांमध्ये खालील बाबींचा समावेश असावा. १. स्वतःची माहिती देणे, ओळख करुन देणे. २. फलक लेखन - परिपाठ यांचे नियोजन करणे. ****** ३. आठवड्यातील महत्त्वाच्या घटनांची वृत्तपत्रातील कात्रणे आणून चर्चा करणे. ४. महाविद्यालयामध्ये होणाऱ्या कार्यक्रमांचे नियोजन करणे, वृत्तांत लिहणे व कार्यक्रमाचे मूल्यमापन करणे. ५. महिन्यातून एकदा निबंध / वक्तृत्त्व / कविता लेखन व वाचन इ. स्पर्धांचे नियोजन करणे. ६. किमान २ पुस्तकांचे (क्रमिक पुस्तकांव्यतिरिक्त) वाचन करून चर्चा करणे. ७. सांस्कृतिक विविध गुणदर्शन कार्यक्रमाचे सादरीकरण करणे. 米 ८. भित्तीपत्रके तयार करणे. 米 ९. राष्ट्रीय सण व उत्सव साजरे करणे. 米 १०. विविध राष्ट्रीय नेत्यांच्या जयंत्या व पुण्यतिथी साजरी करणे. यापैकी परिपाठ फलकलेखन, स्पर्धा व सांस्कृतिक विविध गुणदर्शन या कार्यक्रमाची जबाबदारी १२-१३ 米 छात्राध्यापकांच्या एका गटास द्यावी. 米 米 १. परिपाठ, स्पर्धा नियोजन / सहभाग, महाविद्यालयातील कार्यक्रम नियोजन - १० गुण 米 २. भित्तीपत्रक, पुस्तक वाचन व चर्चा -०५ गुण 米 米 ३. विविध गुणदर्शन (नियोजन व सादरीकरण) -०५ गुण 米 ४. वर्षभरातील सहभागी कार्यक्रमाचे लेखन -०५ गुण एकूण २५ गुण 米 PUNYASHLOK AHILYADEVI HOLKARSOLAPUR UNIVERSITY, SOLAPUR Page 130

米

米

米

米米

米

米

米

米

米

米

米

米

米米

Appendix D-05 Seminar (चर्चासत्र)

क्रेडिट -१ गुण-२५ कालावधी: ५० तास

उद्दिष्टे: छात्राध्यापकास.....

- १. चर्चासत्र संकल्पना समजण्यास मदत करणे.
- २. स्वतःचे अनुभव, निरीक्षण, भावना, यांचा विकास करून परिणामकारक सादरीकरण करण्यास मदत करणे
- ३. इतरांच्या भावना समजावून घेणे व त्यांच्याबददल आपल्या मनात सन्मानाची भावना निर्माण करणे.
- ४. सहका-यांच्या भावना व त्यांच्या कल्पनांचा आदर करण्यास मदत करणे.
- ५. परस्परविरोधी विचार व इतरांचा दृष्टिकोन याबद्दल सहनशीलता विकसित करणे.
- ६. चर्चासत्रामध्ये विविध भूमिका वठविण्यास मदत करणे,

चर्चासत्राचे स्वरूप:

चर्चासत्राचे आयोजन गटिनहाय करावे, चर्चासत्राबाबत माहितो स्वरूप, प्रकार कार्यवाही, भूमिका तसेच चर्चासत्रातील भूमिका, कार्यवाही याबाबतचे नियोजन प्राध्यापकांनी व्याख्यानाद्वारे एकत्रित सांगावी, चर्चासत्रामध्ये सहभागी विद्याथ्यांच्या भूमिका अगोदर निश्चित कराव्यात. यामध्ये प्रामुख्याने संघटक, वक्ता, निरीक्षक व सहभागी यांचा समावेश असावा, चर्चासत्राचे विषय प्रामुख्याने बी.एड अभ्यासक्रमातील शैक्षणिक सामाजिक विषयावर आधारित असावेत.

मूल्यमापनः

१. पूर्वतयारी व आशयाचे लिखित नियोजन

- ----- १० गुण
- २. प्रकटीकरण-ओध, स्पष्टता, नियोजनबध्दता

-----५ गुण

- ३. माहितीतील अचूकता व विषयातील विविध मुद्याची सांगड ------५ गुण
- ४. विषयाचे समर्थन व दुस-यांच्या मतांचा स्वीकार ------५ गुण्

चर्चासत्र सहभागी इसलेल्या छात्राध्यापकाने पूर्वतयारी मध्ये संकलित केलेली माहिती व अनुभव तसेच विषय सादरीकरण च शंकासमाधान याबाबत झालेले अनुभव अहवालाच्या स्वरूपात मार्गदर्शक प्राध्यापकांकडे जमा करावेत.

PUNYASHLOK AHILYADEVI HOLKARSOLAPUR UNIVERSITY, SOLAPUR

Page 131

米	※	※	※	※	※	彩	米	彩	米	彩	彩	※	※	※	※	彩	彩	米	彩	米	彩	彩	彩	米	彩	彩
米																										米

Appendix D-06:

Practical Submission & Final Lesson Examination

Credit – 4 Marks-100 Period- 100

Final Lessons Examination:

Annual lesson examination will be conducted after university declaration (after completion of 30 lessons and lesson observation) possibly in the month of **February** by college with prior permission of P.A.H. Solapur University.

The Examination will comprise of conduction two school lesson on the two pedagogic subject offered by the student-teacher. The evaluation of each lesson will be done by a pair of examiners -one internal and another external examiner. Each examiner will award marks out of 50 for each lesson. The university will convert the 100 marks awarded by each pair of examiners into 50. The total marks out of 100 for the lesson examination will be converted into grade.

米



Credit – 2 Marks-50 Period- 10

This practicum carries 50 marks, 02 credits. The viva-voce is to be conducted in SEM- IV before or after theory exam as per need. for evaluation of work and achievement (within the year /Sem-III & Sem-IV) of every student, at the end of second year by a pair of examiners (one internal examiner and another external examiner) appointed by the university. The University/College should provide all students-teachers a list of practical's to be completed, compiled and filed in an order before appearing for the viva voce. The teacher education institution should have mechanism to verify the enlisted practical/documents/reports and attendance records before a student-teacher appears for the viva voce.
